MURRAY McKINNEY

# Foundations of Maternal-Newborn and Women's Health Nursing



## Foundations of Maternal-Newborn and Women's Health Nursing

Sixth Edition

**Sharon Smith Murray, MSN** 

Professor Emerita, Health Professions Golden West College Huntington Beach, California

Emily Slone McKinney, MSN, RN, C Nurse Educator and Consultant Dallas, Texas





Study Guide for Foundations of Maternal-Newborn and Women's Health Nursing, Sixth Edition

Copyright © 2014, 2010, 2006, 2002, 1998, 1994 by Saunders, an imprint of Elsevier Inc.

All rights reserved. No part of this publication may be reproduced or transmitted in any form or by any means, electronic or mechanical, including photocopying, recording, or any information storage and retrieval system, without permission in writing from the publisher.

#### **Notices**

Knowledge and best practice in this field are constantly changing. As new research and experience broaden our understanding, changes in research methods, professional practices, or medical treatment may become necessary.

Practitioners and researchers must always rely on their own experience and knowledge in evaluating and using any information, methods, compounds, or experiments described herein. In using such information or methods, they should be mindful of their own safety and the safety of others, including parties for whom they have a professional responsibility.

With respect to any drug or pharmaceutical products identified, readers are advised to check the most current information provided (i) on procedures featured or (ii) by the manufacturer of each product to be administered, to verify the recommended dose or formula, the method and duration of administration, and contraindications. It is the responsibility of practitioners, relying on their own experience and knowledge of their patients, to make diagnoses, to determine dosages and the best treatment for each individual patient, and to take all appropriate safety precautions.

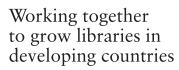
To the fullest extent of the law, neither the Publisher nor the authors, contributors, or editors, assume any liability for any injury and/or damage to persons or property as a matter of products liability, negligence or otherwise, or from any use or operation of any methods, products, instructions, or ideas contained in the material herein.

Content Manager: Laurie K. Gower Senior Content Development Specialist: Heather Bays Publishing Services Manager: Hemamalini Rajendrababu Project Manager: Nisha Selvaraj

Last digit is the print number: 9 8 7 6 5 4 3 2 1



ISBN: 978-1-4557-3748-2



#### **Preface**

The Study Guide for Foundations of Maternal-Newborn and Women's Health Nursing, 6th edition, has been written to help you grasp the important content in each chapter of the main text. Each chapter in this Study Guide corresponds to the text chapter, having the same number and title. Specific activities vary in each chapter according to its content.

We have included **Learning Activities**, which provide a variety of approaches to facilitate learning. The exercises include activities such as matching terms, listing important signs and symptoms, describing medical therapy and nursing measures and their rationales, and labeling illustrations.

Check Yourself questions give you an opportunity to answer multiple-choice items that are similar to those you may encounter on a test at school or on the NCLEX® exam. The questions are a mixture of factual items and higher level questions that require application of that factual knowledge.

Nursing requires more than textbook knowledge, however. Our **Developing Insight** feature guides you to expand your knowledge as you have your clinical experiences. These activities give you specific directions for comparing and using information that you study in class and in your textbook.

Case Studies give you a chance to "try out" your nursing care with a simulated client. The case studies encourage you to use critical thinking to interpret information given in the situation and select appropriate nursing actions. The case studies can be used by an individual or in a small group. If used in a small group, each member can benefit from the thinking skills of others in the group as they choose and defend their nursing care. In addition, you may often incorporate items such as facility protocols in the simulated client care.

As appropriate to the exercise, we have written the answers at the end of each chapter in the Study Guide. In some cases, we give page references in the text so you can locate the answer.

We wish you well as you pursue your career in nursing. It is a wonderful profession that has brought us much joy. Good luck!

Sharon Smith Murray Emily Slone McKinney This page intentionally left blank

#### **Contents**

#### Part I Foundations for Nursing Care of Childbearing Families

- 1. Maternity and Women's Health Care Today, 1
- 2. The Nurse's Role in Maternity and Women's Health Care. 6
- 3. Ethical, Social, and Legal Issues, 11
- 4. Reproductive Anatomy and Physiology, 15
- **5.** Hereditary and Environmental Influences on Childbearing, **23**

#### Part II The Family Before Birth

- 6. Conception and Prenatal Development, 29
- 7. Physiologic Adaptations to Pregnancy, 37
- 8. Psychosocial Adaptations to Pregnancy, 48
- 9. Nutrition for Childbearing, 54
- 10. Antepartum Fetal Assessment, 65
- 11. Perinatal Education, 73

#### Part III The Family During Birth

- 12. Processes of Birth, 78
- 13. Nursing Care During Labor and Birth, 87
- 14. Intrapartum Fetal Surveillance, 96
- 15. Pain Management During Childbirth, 104
- 16. Nursing Care During Obstetric Procedures, 111

#### Part IV The Family Following Birth

- 17. Postpartum Physiologic Adaptations, 121
- 18. Postpartum Psychosocial Adaptations, 130
- 19. Normal Newborn: Processes of Adaptation, 134
- 20. Assessment of the Normal Newborn, 141
- 21. Care of the Normal Newborn, 148
- **22.** Infant Feeding, **154**
- 23. Home Care of the Infant, 161

#### Part V Families at Risk During the Childbearing Period

- 24. The Childbearing Family with Special Needs, 166
- 25. Complications of Pregnancy, 173
- 26. Concurrent Disorders During Pregnancy, 182
- 27. Intrapartum Complications, 191
- 28. Postpartum Maternal Complications, 200
- **29.** High-Risk Newborn: Complications Associated with Gestational Age and Development, **206**
- **30.** High-Risk Newborn: Acquired and Congenital Conditions, **212**

#### Part VI Women's Health Care

- 31. Family Planning, 220
- 32. Infertility, 227
- 33. Preventive Care for Women, 232
- 34. Women's Health Problems, 235

Answers to Selected Questions, 243

This page intentionally left blank

## 1

e.

## Maternity and Women's Health Care Today

1. N	latch each term with its definition (a-h).		
_	Association of Women's Health, Obstetric and Neonatal Nurses (AWHONN)	a.	Group of health care providers that provides cost- discounted services to a specific group of clients
_	Capitated care	b.	National organization that sets standards for perinatal nurses
_	Clinical pathway	_	•
_	Diagnosis-related group (DRG)	c.	Federal government plan to pay a fixed amount of money for a specific diagnosis
_	Evidence-based practice	d.	Organization that provides comprehensive health services for a fixed fee
_	Health maintenance organization (HMO)		Team-oriented plan to define expected client out-
_	Managed care	е.	comes, length of stay, and expected interventions
_	Preferred provider organization (PPO)	f.	Payer of health care pays contracted amount to providers of care for specific group of clients
		g.	Health care plan that uses specific agreements and authorizations to control costs
		h.	Care based on use of reliable research findings to determine best nursing practice to achieve desired outcomes
2. L	ist five major factors that recommended moving the place.	e of bi	rth from home to hospital.
b.			
c.			
d			

3.	Describe each of the following settings for childbirth.  a. Traditional hospital setting
	b. Labor, delivery, and recovery (LDR) rooms
	c. Labor, delivery, recovery, and postpartum (LDRP) rooms
	d. Birth centers
	e. Home births
4.	Explain how each of the following factors led to the development of family-centered maternity care.  a. Consumer demands for involvement in their care
	b. Childbirth education to control labor pain
	c. Research about early parent-newborn contact
5.	Describe nursing care that may be encountered in each of these areas of community-based perinatal nursing a. Antepartum high-risk women
	b. Postpartum women
	c. Normal newborns
	d. High-risk newborns

#### **CAM Questions**

Describe the types of problems that each type of nontraditional family may encounter.  a. Single-parent family
b. Blended family
e. Extended family
I. Same sex family
e. Adoptive family
f. High-risk family
Explain how communication characteristics of these cultural groups affect nursing communication.  a. Southeast Asians
Voice tone
Eye contact
Eye contact
Specially respected groups
Acceptance of medical therapy
b. Hispanics
Conversational methods
Head of household
Tread of Household

	c. African-Americans Language
	d. Native Americans Meaning of a child's behavioral characteristics
	Family characteristics
	Nonmedical influences related to health and illness
	e. Native Hawaiians and Pacific islanders Why did so many Hawaiian people die when Europeans arrived?
	f. Middle Easterners Obtaining information
	Interpreters
	Paternalism
8.	Draw a graph that shows the most recent differences in white and African-American maternal and infant mortality rates. Use the Internet to obtain the most recent information about these rates.
9.	What is the leading cause of death in women in the United States?
10.	List three major health problems that are linked to obesity.

4

Chapter 1 Maternity and Women's Health Care Today

#### **Check Yourself**

- 1. If a hospital spends more than expected on a client for care under a specific diagnosis-related group (DRG), the hospital will be:
  - a. Reimbursed the amount it spent on the client's care.
  - b. Unable to care for the next client with that condition.
  - c. Required to absorb the excess costs.
  - d. Paid more for care of a client with a less costly problem.
- 2. Which of these standards governs the nurse's scope of perinatal nursing practice?
  - a. Association of Women's Health, Obstetric and Neonatal Nurses (AWHONN)
  - b. Joint Commission on Accreditation of Healthcare Organizations (TJC)
  - c. The nurse's state nurse practice act
  - d. Food and Drug Administration (FDA)
- 3. A nurse reacts with anger because a woman has not had prenatal care because she does not see pregnancy as an illness that requires health care. The nurse's reaction demonstrates:
  - a. Cultural diversity.
  - b. Fatalism.
  - c. Predestination.
  - d. Ethnocentrism.
- 4. The major concern about the use of complementary or alternative therapies is:
  - a. Cost that replaces more effective medicines.
  - b. Safety of some of the treatments used.
  - c. Questionable advertising by practitioners.
  - d. Ability to buy herbal preparations over the Internet.

#### **Developing Insight**

- 1. Think of a distinctive custom (e.g., behavior, article of clothing, jewelry) that you have noted in people from a cultural group other than your own. Find out more about the origins of that custom.
- 2. Discuss health plans with several people. Ask them what, if any, restrictions are placed on their care providers. Determine how much these restrictions concern them and why.
- 3. What are the proportions of insured and uninsured people in your local area of practice?
- 4. How do uninsured people obtain essential health care if they seek care?
- 5. What federal or state laws affect health care?

## The Nurse's Role in Maternity and Women's Health Care

#### **LEARNING ACTIVITIES**

1.	Describe the education required and qualified services provided by each type of advanced practice nurse. a. Certified nurse-midwife (CNM)
	b. Nurse practitioners (1) Women's health nurse practitioner (WHNP)
	(2) Family nurse practitioner (FNP)
	(3) Neonatal nurse practitioner (NNP)
	(4) Pediatric nurse practitioner (PNP)
	c. Clinical nurse specialist (CNS)
2.	A dialogue between a woman and a nurse follows. Nonverbal behaviors are in brackets. For each of the nurse's responses, label the communication techniques or blocks that the response illustrates. Explain what feelings that you think the woman seems to express. If the nurse's response indicates a communication block, write an alternate nursing response.
	Situation: A 36-year-old woman is being seen in her gynecologist's office for an annual well-woman checkup.
	a. <i>Nurse:</i> Well, it's time again for your annual examination, isn't it? Tell me how you have been doing since we last saw you.
	Woman: I haven't had any real problems; I'm doing okay, I suppose [Woman looks down at her hands and is silent.]

b.	Nurse: That's great! We're glad you're doing well, and coming in for a checkup helps keep you that way.
	Woman: I just wish I were coming because I was pregnant.
c.	Nurse: Are you saying that you want to become pregnant?
	Woman: Well, I'm 36 years old, and time is running out.
d.	Nurse: Oh, not necessarily. Women have babies even into their 40s. Miracles happen every day.
	Woman: I don't know
e.	Nurse: You were saying that time is running out. Can you tell me more about your concerns?
	Woman: Well, when I was in my 20s, I wanted to finish graduate school and get established in a career. Then when I was in my early 30s, I just seemed too busy to take time to have a baby. Now [Her voice trails off.]
f.	Nurse: [Waiting quietly while the woman gathers her thoughts.] It sounds as if you may regret your decision to wait.
	<i>Woman:</i> Well, my husband and I decided to try to have a baby about 9 months ago. Since I never had trouble with my periods or anything, I thought it would be 3 or 4 months at most until I was pregnant.
g.	Nurse: Um [Nods and waits quietly.]
	Woman: Now I'm afraid my selfishness will keep us from ever having a baby.
h.	Nurse: Oh, they can do so many things to help couples conceive now. Miracles happen every day.

Woman: That's probably what it will take for me . . . a miracle.

3.	Following is a list of the nine principles of teaching and learning. Give an example of how each principle has been used in your own nursing education.  a. Readiness to learn
	b. Active participation
	c. Skill repetition
	d. Positive feedback
	e. Role modeling
	f. Resolving conflicts and frustration
	g. Simple to complex order
	h. Varied teaching methods
	i. Presenting small segments of information over time
4.	List the five steps in critical thinking. a.
	b.
	c.
	d.
	e.

- 5. Describe differences between a screening assessment and a focused assessment.
  - a. Screening assessment
  - b. Focused assessment
- 6. For each broad goal, write at least three outcome criteria that (1) are patient-focused, (2) use measurable verbs, (3) have a time frame, and (4) are realistic.
  - a. After cesarean birth, the woman will have increased mobility.
  - b. The pregnant woman will have adequate nutrition.
  - c. The new parents will accept their infant who has a birth defect (cleft lip).
- 7. For the nursing diagnosis "Ineffective airway clearance related to pain from cesarean birth incision," write four to six specific nursing interventions.

#### **Check Yourself**

- 1. Your friend says she is not sure that she wants a physician to deliver her second baby because she believes physicians are too busy to talk with her when she has checkups. The best alternative professional for you to suggest is the:
  - a. Perinatal nurse practitioner.
  - b. Certified nurse-midwife.
  - c. Lay midwife.
  - d. Clinical nurse specialist.
- 2. A primary difference between social communication and therapeutic communication is that therapeutic communication is:
  - a. Designed to obtain information in minimal time.
  - b. The only appropriate professional communication.
  - c. Focused on achieving a relevant goal for the person.
  - d. Limited to the information necessary for safe care.
- 3. A pregnant woman tells the nurse, "I'm so confused. My husband wants me to have my tubes tied after the baby comes, but what if something happens to the baby?" The nurse replies, "You're afraid of having permanent contraception before you know if your baby is well." The nurse's response is an example of:
  - a. Directing.
  - b. Paraphrasing.
  - c. Summarizing.
  - d. Pinpointing.

- 4. The nurse has taught a group of four new mothers how to care for themselves while breastfeeding. At the end of the class, it is most helpful if the nurse:
  - a. Asks whether the mothers have questions about breastfeeding.
  - b. Has each mother demonstrate a technique to the other women.
  - c. Distributes a small gift in return for attending the class.
  - d. Summarizes the most important points about the lesson.
- 5. A nursing diagnosis differs from a collaborative problem primarily in terms of whether the nurse:
  - a. Can prescribe definitive treatment for the problem.
  - b. Identifies a patient's strength or weakness.
  - c. Determines that an actual or a potential problem exists.
  - d. Is able to evaluate the patient's response to treatment.

#### **Developing Insight**

1. In the clinical setting, select a topic that a patient or family needs to learn. Use at least three of the principles of teaching and learning in your presentation. Explain how you used each principle in your teaching.

## 3 Ethical, Social, and Legal Issues

1. Motels each term with its definition (a.b.)	
1. Match each term with its definition (a-h).	
Ethical dilemma	<ul> <li>a. The latest date by which a malpractice suit can be filed</li> </ul>
Incident report	1. Comment and the second state of the second
Malpractice	<ul> <li>Government program that provides money for a limited time for basic living costs of poor children</li> </ul>
Medicaid	<ul> <li>Failure of a professional person to act in a reasonable and prudent way for the circumstances</li> </ul>
Mutual recognition model	•
Negligence	<ul> <li>d. Government program to provide health care to the poor, aged, and disabled</li> </ul>
Statute of limitations	e. A situation in which no solution seems satisfactory
TANF	f. Documentation of occurrences that might result in legal action
	g. Failure to act as a reasonable, prudent person of similar background would act under similar circumstances
	h. Ability of a nurse to be licensed in one state and practice in certain other states based on the same license
2. Describe the differences between the theories that guida. Deontologic	de ethical decision making.
b. Utilitarian	
c. Human rights	

3.	Define each ethical principle, and give examples of each principle based on your own experience.  a. Beneficence
	b. Nonmaleficence
	c. Autonomy
	d. Justice
4.	Describe provisions of the <i>Roe v. Wade</i> U.S. Supreme Court ruling on abortion.  a. First trimester
	b. Second trimester
	c. Third trimester
5.	Working poor is a term that describes people who
6.	Why would guaranteed, convenient, and accessible tax-supported prenatal care probably be cheaper for taxpayers? How do low-birth-weight-infants affect costs of care? Could late preterm births be more costly?
7.	Describe how each of these factors influences nursing practice. a. State nurse practice acts
	b. Multistate licensure
	c. Standardized procedures
	d. Standards of care
	e. Agency policies

8.	Describe and give an example of each element of negligence.  a. Duty
	b. Breach of duty
	c. Damage
	d. Proximate cause
9.	Describe the four requirements of informed consent. a. Competence
	b. Full disclosure
	c. Understanding information
	d. Voluntary
10.	How does a long statute of limitations for lawsuits involving a newborn relate to nursing documentation?

#### **Check Yourself**

- 1. A nurse is morally opposed to abortion at any time during pregnancy. Which statement best describes the nurse's responsibility related to this belief?
  - a. The nurse cannot accept employment in any agency that may provide abortion services.
  - b. The nurse may decline to participate in abortion but must care for women after the procedure.
  - c. The nurse must make this position known before being employed at an agency that provides abortions.
  - d. The nurse must provide the same care for women undergoing abortion procedures as for any other woman.
- 2. Poverty tends to be a multigenerational problem because:
  - a. Poor families often accept that their situation as inevitable.
  - b. Poor children are often discriminated against in school.
  - c. Poor women tend to have many closely spaced babies later in life.
  - d. Dependence on welfare keeps poor women from obtaining an education.
- 3. A nurse who makes a medication error should:
  - a. Complete an incident report and record this fact in the client's chart.
  - b. Ask the physician to change the ordered medication to match the one given.
  - c. Limit care to activities that do not involve giving medications.
  - d. Chart the medication that was actually given to the client.
- 4. Notations written on a fetal monitor strip:
  - a. Are a legal part of the chart.
  - b. Should be kept for 7 years.
  - c. Replace all client documentation on labor flow sheets.
  - d. Provide adequate documentation of labor nursing care.

#### **Developing Insight**

- 1. In your clinical setting, talk with the staff about ethical dilemmas they have experienced. How were the dilemmas resolved? What policies are in place to help nurses deal with ethical dilemmas?
- 2. Examine consent forms used in your agency for vaginal and cesarean births, circumcision, and anesthesia.
- 3. What is your agency's chain of command if a physician's response to a nurse's request for instruction is inadequate or inappropriate?
- 4. What is the typical length of stay in your facility for a woman who delivered vaginally? For a woman who delivered by cesarean birth? For a normal newborn? What steps does your facility take to help mothers and infants cope with early discharge?
- 5. Does your clinical facility have special instructions for mothers who have given birth to a late preterm baby (born between 34 and 36 completed weeks)?
- 6. Look up the latest statistics for the poverty rate on the Internet. How does the rate of poverty differ among different racial groups? Does the incidence of poverty differ when a household is headed by one person rather than two? If the household is headed by one person, do rates differ between those headed by women and those headed by men? Does age make a difference in these statistical numbers? Can you support the reliability of statistics from the Internet site that you chose?

## Reproductive Anatomy and Physiology

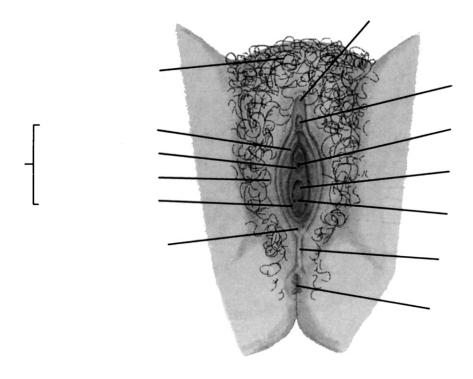
_E	EARNING ACTIVITIES		
1.	Match each term with its definition (a-f).		
	Feedback loop	a.	Imaginary line dividing the upper (false) pelvis from the lower (true) pelvis
	Linea terminalis	1.	· · · · · ·
	Nocturnal emission	b.	Involuntary release of seminal fluid from the penis during sleep
	Perineum	c.	Small ridges or folds of tissue in the female vagina and on the male scrotum
	Rugae	a	Collective towns for all the famels external rooms
	Vulva	a.	Collective term for all the female external reproductive organs
		e.	Change in the level of one secretion in response to a change in the level of another secretion
		f.	Posterior part of external female reproductive organs
2.	What mechanism prevents onset of puberty before the proper	tim	ne?
3.	The period of maturation of reproductive organs is called		·
1.	a. The first outward change of puberty in girls is		
	b. Puberty begins in girls at an average age range of	to	years.
	c. Girls usually experience their first menstrual period approassociated with puberty.	xin	nately years after the first outward change
5.	a. The first outward change of reproductive maturation in boy	s i	s
	b. Penile development occurs approximately		
5.	What factors cause the average male to be taller than the average	age	female at physical maturity?

1.	a. Longitudinal fibers  (1) Importance
	(2) Location
	b. Interlacing (figure-eight) fibers (1) Importance
	(2) Location
	c. Circular fibers (1) mportance
	(2) Location
8.	Fertilization normally occurs in the
9.	What is the difference in the time when the immature female and male gametes are formed?  a. Female gametes
	b. Male gametes

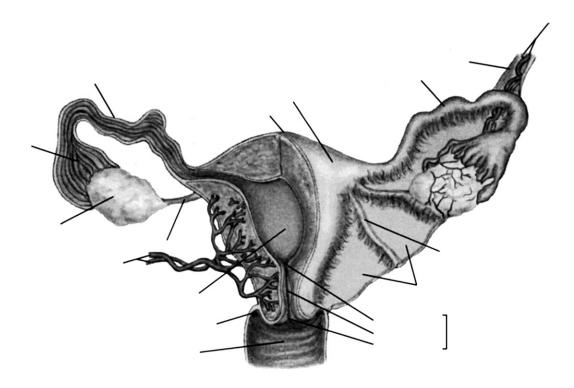
10.	Match each structure with its function (a-j). Some letters ma at all. What is the structure that is described by any answer				
	Acinar cells		a. Enable erection of the penis for coitus		
	Bartholin's glands	b.	Nourish sperm during their formation within the testes		
	Corpus spongiosum	c.	Promote lubrication of the vagina for coitus		
		d.	Produce milk from substances extracted from blood		
	Montgomery's tubercles	e.	Secrete a substance to keep nipples soft during breastfeeding		
	Myoepithelial cells Perineum	f.	Regulate temperature of testes to promote normal sperm formation		
	Scrotum	g.	Lubricate the female's urethra		
	Sertoli cells	h.	Provide support for female pelvic structures		
	Skene's glands	i.	Secrete testosterone in the male		
		j.	Discharge milk into the ductal system of the breast		
11.	Describe events in each phase of the ovarian cycle. a. Follicular phase				
	b. Ovulatory phase				
	c. Luteal phase				
12.	Describe events in each phase of the menstrual cycle. a. Proliferative phase				
	b. Secretory phase				
	c. Menstrual phase				
13.	Why might a man who usually wears very tight underwear	havo	e a problem with infertility?		

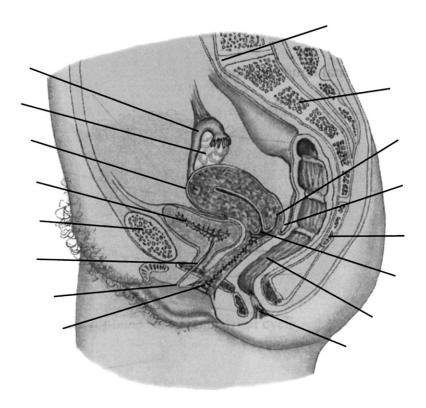
#### **LABELING**

1. Label each of the external female reproductive structures.

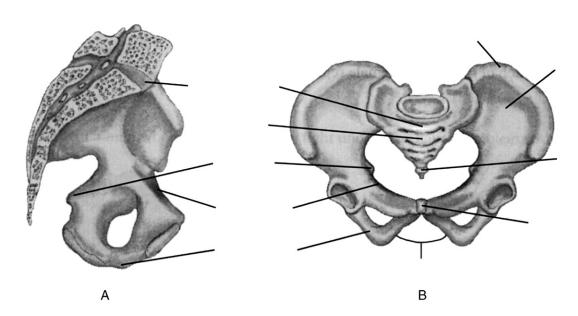


2. Label each of the internal female reproductive structures.

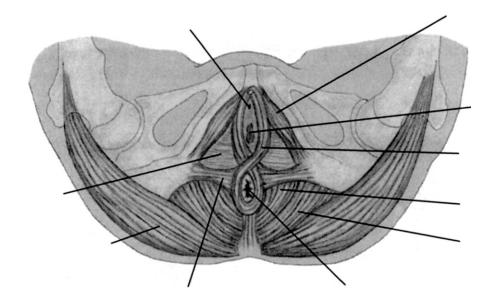




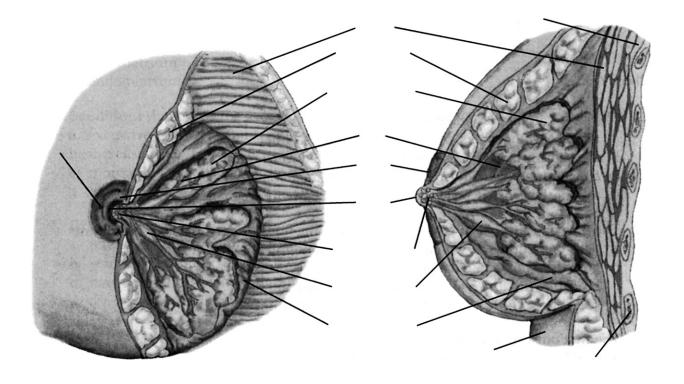
#### 3. Label each landmark on the pelvis.



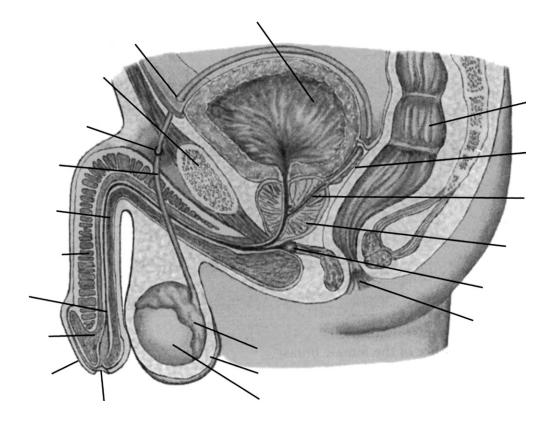
4. Label each muscle and muscle group of the female pelvic floor.



5. Label each structure of the female breast.



6. Label each structure of the male reproductive system.



#### **Check Yourself**

- 1. The gender of an infant will be female unless:
  - a. Two X chromosomes are received from the mother.
  - b. The short arm of the Y chromosome is received from the father.
  - c. Conception occurs during the last half of the female reproductive cycle.
  - d. The mother's ovary produces testosterone early in pregnancy.
- 2. The primary purpose of gonadotropin-releasing hormone (GnRH) is to stimulate the:
  - a. Development of the woman's breasts for lactation.
  - b. Growth of pubic and axillary hair.
  - c. Breakdown of the endometrium in the menstrual flow.
  - d. Secretion of follicle-stimulating hormone (FSH) and luteinizing hormone (LH) from the anterior pituitary gland.
- 3. The first outward change of puberty in girls is:
  - a. Rapid growth to reach the adult height and weight.
  - b. Enlargement and development of the breasts.
  - c. Onset of menstruation.
  - d. Increase in clear vaginal secretions.
- 4. Choose the girl who is most likely to have secondary amenorrhea.
  - a. Amanda, 15 years old, who is trying out for the school track team for girls
  - b. Brittney, 17 years old, who is preparing for a national gymnastic tournament
  - c. Chloe, 16 years old, who controls type 1 diabetes mellitus with insulin
  - d. Deanna, 16 years old, who is a member of an Irish dance team

- 5. Males are usually taller than females when they reach their adult height because:
  - a. Their growth in height occurs early in puberty and continues briefly after puberty.
  - b. Their secretion of testosterone delays closure of the epiphyses of the long bones.
  - c. Their puberty changes begin approximately 2 years later than in the average female.
  - d. The puberty growth spurt begins later and continues for a longer time.
- 6. The layer of uterine muscle that is most active during labor is composed of fibers is which of the following?
  - a. Longitudinal
  - b. Interlacing
  - c. Circular
- 7. The layer of uterine tissue that responds to cyclic changes in hormones secreted by the pituitary gland is the:
  - a. Perimetrium.
  - b. Myometrium.
  - c. Endometrium.
- 8. Conditions that cause the fallopian tubes to be narrower than normal may result in:
  - a. Excessive cramping and bleeding during menstruation.
  - b. Increased likelihood of pregnancy during each cycle.
  - c. More rapid propulsion of the ovum through the tube.
  - d. Implantation of a fertilized ovum within the tube.
- 9. Extra follicles that remain after ovulation:
  - a. Release their ovum during the last half of the reproductive cycle.
  - b. Resume maturation during the next reproductive cycle.
  - c. May be fertilized during another reproductive cycle.
  - d. Are never active in another reproductive cycle.
- 10. Menstruation occurs because the:
  - a. Hormone stimulation from the corpus luteum ceases.
  - b. Blood vessels in the uterine lining become too long and twisted.
  - c. Corpus luteum increases estrogen and progesterone production.
  - d. Ovum has been passed from the woman's body.

11	Milk is manufactured within the	of the breast
11.	WHIR IS HIGHWIGGUIGG WIGHII HIG	of the breast

- a. Lactiferous ducts
- b. Alveoli
- c. Myoepithelium
- d. Montgomery's tubercles
- 12. The primary purpose of the cremaster muscle is to:
  - a. Eject milk into the lactiferous ducts of the breasts.
  - b. Maintain the uterus in an anteflexed position.
  - c. Keep the testes cooler than the rest of the body.
  - d. Expel seminal fluids to nourish sperm at ejaculation.
- 13. Erection of the penis occurs when:
  - a. Blood is trapped within the organ's spongy tissue.
  - b. Warmth allows relaxation of the perineal muscles.
  - c. The number of spermatozoa reaches 250 million in the testes.
  - d. The cremaster muscle relaxes on each side.

## Hereditary and Environmental Influences on Childbearing

LEARNING ACTIVITIES	
1. Match each term with its definition (a-j).	
Allele	a. Normal gene variation
Karyotype	b. Cells that have added sets of chromosomes
Monosomy	c. Alternate gene form
Mutation	d. Variation in a gene that affects its function
Polymorphism	e. Chromosomes arranged from largest to smallest pairs
Polyploidy Somatic cell	f. One extra chromosome present in each body cell
Teratogen	<ul><li>g. All or part of a chromosome attached to another</li><li>h. Nonreproductive body cell</li></ul>
Translocation Trisomy	<ul><li>i. Cells that have one missing chromosome</li><li>j. Agent that causes or increases the risk for a birth</li></ul>
	defect

3. List the ways genes can be studied.

2. Explain how DNA, genes, and chromosomes are related.

a.

b.

c.

c.

d.

8.	How should the nurse care for specimens used to analyze chromosomes during metaphase?		
	Why is this care needed?		
	How does fluorescent in-situ hybridization differ in chromosome analysis?		
9.	For each type of single-gene abnormality, describe the conditions necessary for a child to be affected, and specify any gender differences.  a. Autosomal dominant		
	b. Autosomal recessive		
	c. X-linked recessive		
10.	Describe each type of chromosome abnormality. a. Numeric		
	b. Structural		
11.	Describe two characteristics that are typical of multifactorial birth defects. a.		
	b.		

12.	a.
	b.
	c.
	d.
	e.
13.	Describe what the nurse should teach a pregnant woman about each classification of possible teratogens. a. Infections
	b. Drugs, both therapeutic and illicit
	c. Radiologic procedures
	d. Hot tubs, saunas

- 14. Describe nursing care related to genetics and birth defects for each of these settings.
  - a. Women's health
  - b. Antepartum
  - c. Intrapartum, neonatal
  - d. Pediatrics

#### **Check Yourself**

- 1. The nurse notes 46, XY on the chromosome study of an infant with a birth defect. This means that the infant has:
  - a. Abnormal genes in all 46 chromosomes.
  - b. A normal male chromosome analysis.
  - c. An abnormal female chromosome makeup.
  - d. Down syndrome (trisomy 21).
- 2. The nurse should expect a pregnant African-American woman to be offered genetic testing for which disorder?
  - a. Cystic fibrosis
  - b. Tay-Sachs disease
  - c. Rh isoimmunization
  - d. Sickle cell trait
- 3. Loretta and Louis have a child with an autosomal recessive disorder. They want to know whether the problem is likely to recur if they have another child. The nurse should understand that:
  - a. It is unlikely that they would ever have another child with that abnormality.
  - b. Each pregnancy has a one in four (25%) chance of resulting in another affected child.
  - c. Any pregnancy that occurs before Loretta is 40 years old is unlikely to have the defect.
  - d. Their risks for having another child with the defect cannot be calculated exactly.
- 4. A woman who is 5 weeks pregnant asks the nurse whether she can take a specific medication to relieve her cold symptoms. The nurse's answer should be based primarily on:
  - a. Whether the drug is a prescription or over-the-counter drug.
  - b. The severity of the woman's respiratory symptoms.
  - c. The pregnancy category of the drug.
  - d. How long the woman has had the cold.
- 5. A woman who has phenylketonuria (PKU) is considering becoming pregnant. The nurse should teach her that she should expect to:
  - a. Follow her low-phenylalanine diet before conception and throughout pregnancy.
  - b. Limit her consumption of foods that are high in phosphates during the first 3 months of pregnancy.
  - c. Avoid becoming pregnant because her disorder will intensify during pregnancy.
  - d. Increase her consumption of fluids to speed the excretion of phenylalanine.

#### **Developing Insight**

- 1. List the blood type and Rh factor of several people you know. Determine the possible combinations of genes that could have produced each.
- 2. Draw a three-generation pedigree of your family tree, using the symbols on p. 62. Note any traits (normal or abnormal) that you know about in each person. Do you see any patterns?
- 3. In the clinical setting, review charts for women, infants, children, or families who were referred for some type of genetic studies or counseling. What was the reason? What was the outcome of the counseling?
- 4. Locate current information about the Human Genome Project (HGP) on the Internet. One resource is the official site www.genome.gov. Plan a group or individual project on the HGP to present to your clinical group or class. Identify the latest findings on a topic, possible ethical issues, and the future direction of study.

## 6

### **Conception and Prenatal Development**

LE	EARNING ACTIVITIES				
1.	Match each term with its definition (a-j).				
	Autosome	a. Preembryonic and an inner c	structure that has an outer cell layer		
	Blastocyst Corpus luteum	b. Uterine endon	netrium during pregnancy		
	Decidua	c. Nonsex chron			
	Gamete	<ul><li>d. Reproductive</li><li>e. Ordinary body</li></ul>			
	Hydramnios  Morula	f. Nonfunctional mosomes duri	I form that carries away extra chrong oogenesis		
	Oligohydramnios	g. Cells that rem	g. Cells that remain after ovum formation and secrete estrogen and progesterone		
	Polar body Somatic cell		h. Solid ball of 12 to 16 cells formed after fertilization		
		i. Abnormally la	arge quantity of amniotic fluid		
2	Compare mitosis to meiosis in the follow	, , , , , , , , , , , , , , , , , , ,	mall quantity of amniotic fluid		
۷.	Compare mitosis to meiosis in the follow	wing ways.			
		Mitosis	Meiosis		
	a. Type of cell involved				

3. What is meant by the term *crossing over*, and what is its significance?

b. Number and type of chromosomes in each resulting cell

4. Compare oogenesis with spermatogenesis in the following ways (see Table 6-1, p. 74).

	Oogenesis	Spermatogenesis
a. Number and type of chromosomes in each mature gamete		
b. Number of gametes resulting from each primary cell		
c. When during life gametogenesis begins and ends		

	c. When during life gametogenesis begins and ends		
5.	What are the major events that occur immedia a.	ately after fertilization?	
	b.		
	c.		
6.	List three reasons why the fundus is the best a a.	area for implantation.	
	b.		
	c.		

7.	List the three germ layers and the structures that develop from each. See Table 6-3, p. 82, to complete this exercise a.
	b.
	c.
8.	State when during prenatal development each event occurs. See Table 6-2, pp. 79-81, to complete this exercise. a. Closure of the neural tube
	b. Heart contains four chambers
	c. All abdominal organs are within the abdominal cavity
	d. Eyes close at weeks, reopen at weeks
	e. External ear development begins
	f. Fetal gender apparent by external genitalia
	g. Fetal movements felt by mother
	h. Surfactant production begins
	i. Testes begin entry into scrotum

9.	Describe each of these fetal structures or substances, and state its purpose.  a. Vernix caseosa
	b. Lanugo
	c. Brown fat
	d. Surfactant
10.	What is the difference between the fertilization age and gestational age?
11.	Explain how each of the following mechanisms allows the fetus to thrive in the relatively low-oxygen environment of the uterus.  a. Fetal hemoglobin and hematocrit levels
	b. Relative fetal and maternal blood carbon dioxide levels
12.	Describe how passage of maternal immunoglobulin $G$ ( $IgG$ ) antibodies can be beneficial or harmful to the fetus. a. Beneficial
	b. Harmful

13.	a. Human chorionic gonadotropin (hCG)
	b. Human placental lactogen (hPL)
	c. Estrogen
	d. Progesterone
14.	State the three functions of amniotic fluid. a.
	b.
	c.
15.	Explain the umbilical cord structures and their functions. a. Umbilical vein
	b. Umbilical arteries (two)
	c. Wharton's jelly

16. On the following drawing, label each fetal structure. Trace the circulatory route from oxygenated blood in the placenta through the fetal circulation and the return of deoxygenated blood to the placenta.



**Fetal circulation** 

- 17. Explain factors that cause each of these fetal circulatory shunts to close after birth and the eventual outcome for each.
  - a. Foramen ovale
  - b. Ductus arteriosus
  - c. Ductus venosus

18. Describe monozygotic and dizygotic twinning in the following terms.

	Monozygotic	Dizygotic
a. Number of ova and sperm involved		
b. Genetic component		
c. Gender		
d. Hereditary tendency		
e. Number of amnions and chorions		

#### **Check Yourself**

- 1. An important purpose of seminal fluid is to:
  - a. Digest microorganisms in the female reproductive tract.
  - b. Prevent premature movement of sperm tails.
  - c. Protect sperm from the acidic vaginal environment.
  - d. Transport the sperm into the uterine cavity.
- 2. Fertilization is complete when:
  - a. Fusion of the sperm and ovum nuclei occurs.
  - b. A sperm enters the ovum in the fallopian tube.
  - c. The fertilized ovum has its first cell division.
  - d. The morula fully implants into the uterine lining.
- 3. The embryo is fully implanted in the uterus on which day after conception?
  - a. 3
  - b. 6
  - c. 10
  - d. 15
- 4. Which fetal circulatory structure carries blood with the highest oxygen concentration?
  - a. Umbilical artery
  - b. Umbilical vein
  - c. Ductus arteriosus
  - d. Pulmonary vein
- 5. What substance is the primary energy source for the fetus?
  - a. Glucose
  - b. Urea
  - c. Protein
  - d. Fatty acids
- 6. What is the significance of a fetal hemoglobin level of 13 g/dL and a hematocrit value of 39%?
  - a. Fetal blood is more likely to clot as it circulates through the placenta.
  - b. Greater transfer of carbohydrates will result in rapid fetal growth.
  - c. Transfer of harmful substances from the mother to the fetus is decreased.
  - d. Anemia reduces the oxygen-carrying capacity of the fetal blood.

- 1. A woman thinks that she is pregnant but begins spotting (light vaginal bleeding). Her hCG levels are very low. What is the likely consequence of the low hCG level? Why?
- 2. Talk to a nurse or neonatal nurse practitioner in the neonatal intensive care unit about the use of artificial surfactant for preterm infants. Which infants are most likely to receive this therapy? Are other measures used to accelerate fetal lung development if preterm birth is likely?

# Physiologic Adaptations to Pregnancy

LE/		NIV	G	ACT	IV	ITIES
	ווור	411.4	v	~~!		

1.	Match each term with its definition (a-h).	
	Ballottement	a. Descent of the fetus into the pelvis, reducing pressure on the diaphragm
	Hyperemia	b. Excess blood in a body part
	Lightening	
	Melasma	c. Woman who has given birth once after a pregnanc of at least 20 weeks
	Primipara	d. Irregular reddish streaks caused by tears in connective tissue (stretch marks)
	Quickening	e. First fetal movements felt by the mother
	Striae gravidarum	
	Hegar's sign	f. Brownish discoloration of the face
		g. Softening of the lower uterine segment
		h. Fetal rebound in the amniotic fluid when the cervi is tapped
2.	On the following figure, label the line that indicates the fundal he	eight at each time during pregnancy. See Figure 7-1, p. 74
	12 weeks	AND DESCRIPTION OF THE PERSON
	16 weeks	
	20 weeks	
	26 weeks	
	32 weeks	
	36 weeks	
	After lightening has occurred	

3.	When during pregnancy does each of these markers in fundal height occur?  a. Uterus can first be palpated above symphysis pubis
	b. Fundus can be palpated about halfway between symphysis pubis and umbilicus
	c. Fundus is at level of umbilicus
	d. Fundus is at xiphoid process
4.	Describe and give the cause of each of the following changes in the cervix during pregnancy.  a. Chadwick's sign
	b. Goodell's sign
	c. Mucus plug
	d. Bloody show
5.	What is the possible result of each of the following changes in the vagina during pregnancy?  a. Increase in vascularity
	b. Softening of connective tissue
	c. Secretion of increased amounts of glycogen
6.	a. Why is progesterone essential in pregnancy?
	b. Progesterone is produced first by the and then by the

7.	Which pregnancy-induced changes in pigmentation may occur in the following areas?  a. Face
	b. Breasts
	c. Abdomen
8.	What breast changes occur during pregnancy?
9.	Describe changes in maternal heart sounds that may occur during pregnancy. a. When do the heart sound changes occur?
	b. Describe common changes in heart sounds.
10.	What causes physiologic anemia of pregnancy?
11.	What is supine hypotensive syndrome, and what signs and symptoms might a woman with this syndrome display? What should the nurse do to prevent or relieve it?
12.	What changes occur in blood flow during pregnancy?

13. Complete the following chart to describe changes in the pregnant woman's blood (See text pp. 75-77).

Component	<b>Change During Pregnancy</b>	Effect
Plasma volume		
Red blood cell volume		
Leukocyte count		
Clotting factors		

				l
	Leukocyte count			
	Clotting factors			
14.	Why do the pregnancy-induced charalso increase risk?	nges in fibrinogen levels and other	clotting factors have a protective eff	fect bu
15.	What changes allow the woman to o	obtain the increased oxygen needed	during pregnancy?	
16.	What factors contribute to a woman	's sense of dyspnea?		
17.	What nasal changes are common du	ring pregnancy? What causes them?	?	
18.	What causes the heartburn that often	n occurs in pregnancy?		
19.	Why are pregnant women more like	ly to develop gallstones?		

20.	What changes in the urinary system	make the pregnant woman more su	sceptible to infection?
21.	Why does the pregnant woman's bedevelopment?	oone mass remain stable, even thou	ugh the fetus requires calcium for skeletal
22.			of, and sensitivity to insulin occur during normally respond to these changes?
23.	List the presumptive, probable, and classifications? See Table 7-2, p. 84		What are the differences among the three
	Presumptive	Probable	Positive

24.	sound corresponds.  a. Uterine souffle
	b. Funic souffle
25.	At what point in gestation is it possible to hear fetal heart sounds with the following tools?  a. Doppler
	b. Fetoscope
26.	What is the difference between gravida and para?
27.	Use Nägele's rule to calculate the estimated dates of delivery (EDDs) for each of these dates, which represent the first day of the last normal menstrual period.  a. February 4
	b. August 2
28.	Why is pregnancy risk assessment not a one-time evaluation?
29.	What routine urine testing is done during prenatal visits?

30.	a. Uterine size
	b. Fetal movements
	c. Weight gain
31.	Describe significant maternal changes that occur in a multifetal pregnancy.  a. Blood volume
	b. Cardiac workload
	c. Respiratory effect
	d. Blood vessel compression
	e. Ureter compression
	f. Bowel

۷.	What teaching is appropriate for each of these common discomforts of pregnancy? See "Pregnant Women Want to Know," pp. 94-95.  a. Nausea and vomiting
	b. Heartburn
	c. Backache
	d. Round ligament pain
	e. Urinary frequency
	f. Varicosities
	g. Constipation
	h. Hemorrhoids
	i. Leg cramps

33.	What should the pregnant woman be taught about the following practices during pregnancy? How would you explain this to a woman if you were the nurse? See text pp. 98-100.  a. Hot tubs and saunas
	b. Douching
	c. Exercise
	d. Working
	e. Use of a seat belt
	f. Immunizations
	g. Over-the-counter drugs
	h. Tobacco
	i. Alcohol
	j. Illegal drugs

#### **Check Yourself**

- 1. A pregnant woman expects to give birth to her first baby in approximately 1 week. She asks the nurse whether she has a bladder infection because she urinates so much, even though urination causes no discomfort. The nurse should explain to her that:
  - a. Her urine will be tested because urinary tract infections are common in pregnancy.
  - b. Her fetus is probably lower in her pelvis, and this puts more pressure on her bladder.
  - c. She should limit her fluid to reduce the number of times she must urinate.
  - d. Frequent urination is a sign that labor will probably start in a few days.

- 2. The nurse will be concerned about anemia that is not physiologic if a woman in her second trimester has a hemoglobin level less than
  - a. 10.5 g/dL
  - b. 11 g/dL
  - c. 12 g/dL
  - d. 13 g/dL
- 3. Slight hyperventilation during pregnancy enhances the:
  - a. Growth of fetal arteries within the placenta.
  - b. Fall in systolic and diastolic blood pressures.
  - c. Maternal metabolism of food and nutrients.
  - d. Transfer of fetal carbon dioxide to maternal blood.
- 4. A pregnant woman is prone to urinary tract infection primarily because:
  - a. A large volume of fetal wastes must be excreted by her kidneys.
  - b. Nutrients that enhance bacterial growth are excreted by her kidneys.
  - c. The woman voids in frequent small amounts throughout the day and night.
  - d. Reduced blood flow to the urinary tract allows wastes to accumulate.
- 5. A pregnant woman complains that her hands become numb at times. Neither hand is inflamed or discolored. The nurse should explain to the woman that:
  - a. She probably injured her hands and does not recall doing so.
  - b. Undiagnosed fractures may have healed improperly.
  - c. Osteoarthritis often has its onset during pregnancy.
  - d. Increased tissue fluid is causing compression of a nerve.
- 6. A pregnant woman has a glucose challenge test at 26 weeks of gestation. The result is 128 mg/dL. The nurse should expect that:
  - a. No additional glucose testing will be needed.
  - b. Insulin injections will be needed by 30 weeks of gestation.
  - c. Oral drugs may be prescribed to lower her glucose level.
  - d. More testing is needed to determine appropriate therapy.
- 7. Mrs. J tells you that she occasionally has a sharp pain in her right side. The pain does not last long but worries her. You should tell her that:
  - a. She is probably having appendicitis attacks and may need surgery right away.
  - b. She may have exercised too much and should take it easy for a few days.
  - c. She should bend toward the pain or sharply flex her leg to relax the round ligament.
  - d. Daily twisting and bending exercises will prevent recurrence of the pain.
- 8. A pregnant woman asks the nurse about skin changes during her pregnancy. The nurse tells her that:
  - a. The striae will fade to silvery lines.
  - b. Sunshine will help lighten the melasma.
  - c. The linea nigra will darken over time.
  - d. Women with dark skin tones have less hyperpigmentation.

- 1. Enlist a pregnant woman, and assess her blood pressure in each of the following ways. Allow at least 2 minutes between readings. Compare the systolic and diastolic pressures.
  - a. Lateral recumbent position
  - b. Sitting with arm supported
  - c. Sitting with arm dependent
  - d. Standing
  - e. Diastolic pressure at sound muffling (Korotkoff, fourth phase)
  - f. Diastolic pressure at disappearance of sounds (Korotkoff, fifth phase)

- 2. Compare a prenatal clinic's documentation forms for initial and subsequent antepartum visits with the recommended assessments listed in the text. What is that clinic's usual recommended frequency for follow-up prenatal visits? Is it different for primigravidas and multigravidas?
- 3. Talk with nurses at a local prenatal clinic to determine different cultural groups that they typically serve. Ask them how they incorporate their cultural beliefs and values into care.
- 4. Interview a woman who is newly pregnant or planning to become pregnant soon and determine what risk factors she may have. Develop a plan for reducing risk factors where that is possible.

#### **Case Study**

Katherine, 36 years old, is making her first antepartum visit on August 9. She has a 2-year-old son who was delivered at 40 weeks, a 7-year-old daughter delivered at 35 weeks, and a 5-year-old daughter delivered at 38 weeks. She states that

he sta	e had a miscarriage 3 years ago when she was 2½ months pregnant. Her last menstrual period was April 5. Her fundal eight is 20 cm. She denies any major complaints and says that her health has been good. Katherine is very thin and ates that she weighed 44 kg (97 lb) before her pregnancy began. She is 160 cm (63 in) tall. She admits to smoking a lf-pack of cigarettes per day but denies using drugs or alcohol.
1.	Determine Katherine's gravida and para. Describe her obstetric history with the GTPAL acronym.
2.	What is Katherine's EDD?
3.	What is Katherine's gestation on the day of her first visit?
4.	Compare the present fundal height with the gestation of her pregnancy. If there is a discrepancy, what are some possible causes for it?
5.	What factors may have influenced Katherine to delay her first antepartum visit?
6.	What factors may increase the risk for this pregnancy?
7.	What diagnostic studies should the nurse anticipate at the first prenatal visit?

# Psychosocial Adaptations to Pregnancy

LI	LEARNING ACTIVITIES			
1.	Match each term with its definition (a-g).			
	Attachment	a.	Copying the behaviors of others	
	Couvade	b.	Preoccupation with self	
	Emotional lability	c.	Strong affectional ties between infant and significant other	
	Infibulation Introversion		d. Inward concentration on the self or body	
	Mimicry	e.	Rituals or symptoms experienced by some fathers-to-be	
	Narcissism	f.	Unstable mood	
		g.	Removal of part or all of the clitoris, labia minora and labia majora	
2.	List the typical maternal responses for each trimester of pregra. First	nanc	ey.	
	b. Second			
	c. Third			
3.	What changes occur that make the fetus seem real to the pregn	nant	woman?	
4.	How might sexual interest and activity change during pregnathe mother or father?	ncyʻ	? What factors may increase or decrease interest in	

5.	a. First trimester
	b. Second trimester
	c. Third trimester
6.	What is the significance of quickening in the woman's developing relationship with her fetus?
7.	How do mimicry and role play help a woman adjust to the maternal role?
8.	Why might grief have a place during a desired and normal pregnancy?
9.	List the four maternal tasks of pregnancy according to Rubin. a.
	b.
	c.
	d.

10.	Describe the three developmental processes that the expectant father goes through during pregnancy a.
	b.
	c.
11.	Describe three major factors that influence grandparents' responses to pregnancy and birth. a.
	b.
	c.
12.	Describe ways to ease the adaptation of siblings to the birth of an infant.  a. Toddlers
	b. Preschoolers
	c. School-age children
	d. Adolescents

13.	How might each of these factors influence a woman's psychosocial adaptation to pregnancy?  a. Young age
	b. Multiparity
	c. Lack of social support
	d. Absence of a partner
14.	How does orientation toward the future differ among families that are affluent, middle class, working poor, and newly poor? What accounts for these differences?  a. Affluent
	b. Middle class
	c. Working poor
	d. Newly poor
15.	List barriers to prenatal care.
16.	Identify types of cultural differences that can cause conflict with health care workers or interfere with a woman obtaining care.

17. What is meant by the term *cultural negotiation*?

#### **Check Yourself**

- 1. A woman who is 12 weeks pregnant begins wearing maternity clothes. This is most likely an example of:
  - a. Introversion.
  - b. Mimicry.
  - c. Narcissism.
  - d. Fantasy.
- 2. Choose the maternal behavior that best describes role playing during pregnancy.
  - a. The woman shifts from saying "I am pregnant" to "I am having a baby."
  - b. The woman begins calling her fetus by a name rather than "it."
  - c. The woman tries to care for infants while an experienced mother watches.
  - d. The woman becomes less absorbed in her own needs and focuses on the fetus.
- 3. The nurse can best help a man assume his role as a parent by:
  - a. Encouraging him to attend prenatal visits with the woman and ask questions.
  - b. Referring him to prenatal discussion groups for expectant parents.
  - c. Advising the woman to limit discussions of her symptoms during early pregnancy.
  - d. Enrolling him in childbirth classes to involve him actively in the birth.
- 4. Choose the most likely reaction of an 8-year-old boy to his mother's pregnancy.
  - a. Embarrassment or shame at his mother's appearance
  - b. Inability to sense the reality of the infant
  - c. Desire to role-play his big brother status
  - d. Interest in learning about the developing baby
- 5. The nurse is teaching a Laotian woman about self-care during pregnancy. The nurse can best determine whether the woman has learned the information by:
  - a. Asking the woman to indicate what teaching she did and did not understand.
  - b. Observing for the woman's eye contact with the nurse during teaching.
  - c. Recognizing that nodding while being taught indicates understanding.
  - d. Having the woman restate the information that is taught.
- 6. A pregnant woman asks the nurse whether it is safe to continue sexual intercourse during pregnancy. The nurse should tell her that intercourse:
  - a. Is safe if she has no complications and the membranes are intact.
  - b. May be rather uncomfortable after about 30 weeks of gestation.
  - c. Should be limited during the first and last trimesters.
  - d. May precipitate preterm labor if she has an orgasm.

- 1. Talk to a pregnant woman about her psychological reactions to pregnancy. Compare her reactions with typical responses listed in the text.
- 2. Talk with expectant fathers about when their baby first became real to them.
- 3. Observe interactions of the nursing staff with a woman who did not have prenatal care. Do you note any differences from the interactions with women who have had prenatal care?
- 4. What are the major cultural groups you encounter in the clinical setting? What specific practices or beliefs relating to pregnancy and birth can you identify that are unique to each group?

#### **Case Study**

Sara is a 17-year-old who is making her first visit to the prenatal clinic at 24 weeks of gestation with her first pregnancy. She tells you that she didn't expect to become pregnant, although she did not use contraception. She has little contact with the baby's father. Sara quit school during her senior year of high school because she is embarrassed about her situation. She has gained 20 lb and thinks that she is unattractive and fat. She is the oldest of six children and lives at home with her parents.

What factors may be involved in Sara's delay in seeking prenatal care?
 What potential conflicts are likely between Sara and the clinic staff (e.g., physicians, nurses)?
 What services other than prenatal care is Sara likely to need because of her situation?
 What long-term consequences are more likely because of Sara's pregnancy at this time in her life? Why?

### 9

### **Nutrition for Childbearing**

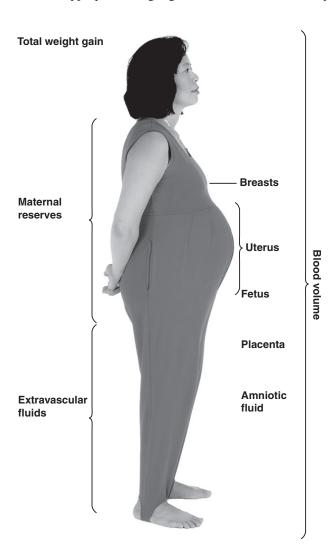
LEA	RNIN	IG AC	IVITC	TIES

1. Match each term with its definition (a-j).	
Heme iron	a. Ingestion of nonfood substances
Kilocalorie	b. Measure of the energy value of foods; also called calorie
Lacto-ovo vegetarian	
Lacto vegetarian	<ul> <li>Quality of the protein, vitamins, and minerals per 100 calories</li> </ul>
Nonheme iron	d. Iron form most useable by body; obtained from meat, poultry, or fish
Nutrient density	
Ovo vegetarian	e. Iron form less useable by body; obtained from plants
Pica	f. One who eats no animal products
Vegan	g. One whose diet is primarily plant foods and who avoids animal foods
Vegetarian	h. Vegetarian who includes milk products in diet
	i. Vegetarian who includes eggs in diet
	j. Vegetarian who includes milk and eggs in diet
2. List three major consequences associated with inadequ	nate prenatal weight gain.

3. List three major consequences associated with excessive prenatal weight gain.

4.	What problems may occur when obese women become pregnant?
5.	Why is the nutritional value of the diet more important than the actual weight gained during pregnancy?
6.	What is the body mass index (BMI) for a woman who is 60 inches tall and weighs 145 lb?
7.	List suggested pregnancy weight gains for each category. a. Normal prepregnancy weight (BMI, 18.5 to 24.9)
	b. Prepregnancy weight underweight (BMI $< 18.5$ )
	c. Prepregnancy weight overweight (BMI, 25 to 29.9)
	d. Prepregnancy weight obese (BMI $> 30$ )
8.	A general guideline for pregnancy weight gain for women of normal prepregnancy weight is kg ( lb) during the first trimester and kg ( lb) per week thereafter.

9. Label the following figure with the appropriate weight gain for each area of the body. See Figure 9-1, p 124.



- 10. List the calorie content for the following food types.
  - a. Carbohydrates \_\_\_\_/g
  - b. Protein \_\_\_\_/g
  - c. Fat \_\_\_\_/g

11.	A pregnant woman should raise her calorie consumption by calories during the first trimester, calories
	during the second trimester, and calories during the third trimester. She should take in calories more than her prepregnancy intake during the first 6 months of lactation and more calories during the second 6 months of lactation.
12.	Daily prepregnancy protein need averages g. Protein need during the second half of pregnancy and for lactation is g daily.
13.	Name the four fat-soluble vitamins.
14.	Why is folic acid important before and during pregnancy? What are some of its food sources?
15.	List some high-calcium foods other than dairy foods.
16.	Why might routine vitamin and mineral capsule supplementation during pregnancy cause problems?

17.	The recommended fluid intake during pregnancy is cups ( ounces) daily. Which fluids should be limited?
18.	What is the recommendation for the amount of food that should be eaten each day from each food group during pregnancy?
	a. Whole grains
	b. Vegetables
	c. Fruits
	d. Milk group
	e. Meat and beans group
	f. Unsaturated oils
19.	Explain the influence of "hot" and "cold" (or "yin" and "yang") on the diet of some pregnant women.

20.	Describe the childbearing diet preferences typical of Southeast Asian women.  a. Foods encouraged during pregnancy
	b. Foods discouraged during pregnancy
	c. Postpartum changes
21	d. Ways to increase nutrient intake with traditional foods  Describe the childbearing diet preferences that are typical of Hispanic women.
21.	a. Influence of "hot" and "cold" theory
	b. Common problem eness in the diet
22.	c. Common problem areas in the diet  Describe the following aspects of the Special Supplemental Food Program for Women, Infants, and Children (WIC).
	<ul><li>a. Foods provided</li><li>b. Eligibility</li></ul>
23.	Explain how a vegetarian woman can meet needs of her pregnancy for each nutrient listed.
	a. Protein b. Calcium
	c. Vitamin $B_{12}$

24.	What signs and symptoms may indicate lactose intolerance?
25.	List nursing teaching that helps the pregnant woman manage nausea and vomiting.
26.	What problems should the nurse watch for in the pregnant woman who has an eating disorder such as anorexia nervosa or bulimia?
27.	What nutritional problems might the multipara have?
28.	What additional nutritional needs does the woman with a multifetal pregnancy have?
29.	What nutritional needs do women in each of these situations have? a. Substance abuse
	b. Smoking
	c. Alcohol abuse

30.	a. Marijuana
	b. Heroin
	c. Cocaine
	d. Amphetamine and methamphetamines
31.	What is the relationship between a girl's age and nutritional needs during pregnancy?
32.	Describe nursing approaches that enhance the likelihood that an adolescent will follow a nutritional diet during pregnancy.
33.	What problems may occur in each of these lactating mothers? a. Adolescent
	b. Vegan
	c. One who avoids dairy products

- 34. What are the recommendations for each of these substances during lactation?
  - a. Alcohol
  - b. Caffeine
  - c. Fluid intake
- 35. Why is a 24-hour diet history important in counseling about nutrition?

#### **Check Yourself**

- 1. Calcium from green vegetables in the diet of a vegan might not be used well because:
  - a. A vegan needs milk to metabolize calcium adequately.
  - b. High iron intake interferes with calcium breakdown.
  - c. High fiber interferes with absorption of calcium.
  - d. It must be combined with a protein food.
- 2. Poor weight gain during pregnancy is associated with:
  - a. Preeclampsia.
  - b. Congenital heart defects.
  - c. Preterm birth.
  - d. Postpartum hemorrhage.
- 3. To reduce the incidence of neural tube defects such as spina bifida, it is recommended that women of childbearing age consume:
  - a. 400 mcg of folic acid/ day in foods and supplements.
  - b. 300 extra calories near the expected conception date.
  - c. 60 mg of supplemental iron in addition to high-iron foods.
  - d. Two added servings of foods that are high in vitamin C.
- 4. What should the nurse teach a woman about her iron supplement during pregnancy?
  - a. Take the iron 30 minutes before the first food of the day.
  - b. Take the iron with dairy foods to reduce the gastric side effects.
  - c. Stools are somewhat loose and are lighter brown than usual.
  - d. A food that is high in vitamin C may enhance absorption of iron.
- 5. A calcium supplement is best taken:
  - a. With high-iron foods.
  - b. At bedtime.
  - c. With meals.
  - d. On arising.

- 6. When teaching an adolescent about nutrition during pregnancy, the nurse should:
  - a. Focus on the girl's responsibility to her fetus.
  - b. Help her choose nutritious foods that she likes.
  - c. Ask the girl to limit snacking and fast foods.
  - d. Explain that she should not eat pizza.
- 7. The main risk to a woman who practices pica during pregnancy is:
  - a. Inadequate intake of essential nutrients.
  - b. Rapid absorption of nutrients such as iron.
  - c. Reduced fluid intake and dehydration.
  - d. Nonacceptance of the practice by caregivers.
- 8. Choose the correct nursing approach regarding caffeine use during pregnancy.
  - a. Teach that caffeine has not been shown to be a risk.
  - b. Limit total daily intake to four caffeine-containing drinks.
  - c. Drink two glasses of water for each caffeine-containing drink.
  - d. Discuss sources of caffeine in addition to coffee and tea.
- 9. A woman who is breastfeeding is anxious to lose weight after delivering 1 week ago. Which nursing education guideline is most appropriate?
  - a. She may begin dieting immediately even though she is breastfeeding..
  - b. She should consume a minimum of 1600 calories/day to maintain energy.
  - c. She should take her prenatal vitamin-mineral supplement while dieting.
  - d. She should wait at least 3 weeks before beginning a diet.

- 1. Select a cultural group that is prevalent in your clinical agency. Ask the women whether there are any foods that are encouraged or forbidden by their culture during pregnancy and the reasons for each. Ask them how long they have been in the United States and how this influences their food choices.
- 2. Determine what non-English nutrition pamphlets and teaching materials are available at your clinical facility.
- 3. Call your local WIC program, and tell them that you are a nursing student. Ask about services they provide, eligibility criteria, and the number of women and children served in your area. If possible, observe a counseling session.
- 4. Complete a 24-hour diet history on yourself. Determine whether you meet the recommended number of servings for each food group and what, if any, changes you should make. What other changes would you need to make if you were pregnant?
- 5. Ask pregnant or postpartum women whether they have (or had) food cravings or aversions during pregnancy. What nutritional consequences might result from those that you find?

#### **Case Study**

Maria is a 23-year-old Mexican-American who is pregnant with her third baby and is being seen for the first time in the clinic. Her other two children are 1 and 2 years old. Her last menstrual period was 15 weeks ago. She has gained approximately 3.6 kg (8 lb) more than would be expected at this point in her pregnancy. Her hemoglobin level is 10.3 g/dL. She says she "can't drink milk" and prefers to drink cola.

1. What is Maria's top priority nutrition-related problem?

2. What nutritional problems are likely during this pregnancy? What foods help manage these problems? See Table 9-5, p. 129 and Box 9-1, p. 120.

3. What cultural aspects should the nurse consider?

## 10

**LEARNING ACTIVITIES** 

Chorionic villus sampling

Percutaneous umbilical blood sampling

Oligohydramnios

\_\_\_ Ultrasonography

### O Antepartum Fetal Assessment

1. Match each term with its definition (a-i).	
Alpha-fetoprotein (AFP)	<ul> <li>a. Imaging technique that uses high-frequency sound waves to visualize internal body structures</li> </ul>
Amniocentesis	b. Less amniotic fluid than normal
Bilirubin	c. More amniotic fluid than normal

\_\_\_\_\_ Hydramnios d. Waste product of erythrocyte (red blood cell) breakdown
\_\_\_\_\_ Multiple-marker screen e. Procedure to obtain tissue from fetal side of the

nation

- developing placenta
- g. Withdrawing amniotic fluid for laboratory exami-

f. Sampling fetal blood using ultrasound

- h. Fetal substance used to screen for specific abnormalities
- i. Alpha-fetoprotein, human chorionic gonadotropin, unconjugated estriol, inhibin A
- 2. List typical reasons for an ultrasound examination during the:
  - a. First trimester.
  - b. Second and third trimesters.
- 3. In which type of ultrasound examination, transvaginal or transabdominal, is a full bladder often needed? Why should the woman having a full bladder for this type of examination? What effect might this have on the woman?
- 4. Under what circumstances is an accurate gestational age especially important? How is it assessed by ultrasonography? When is the gestational age determination most accurate?

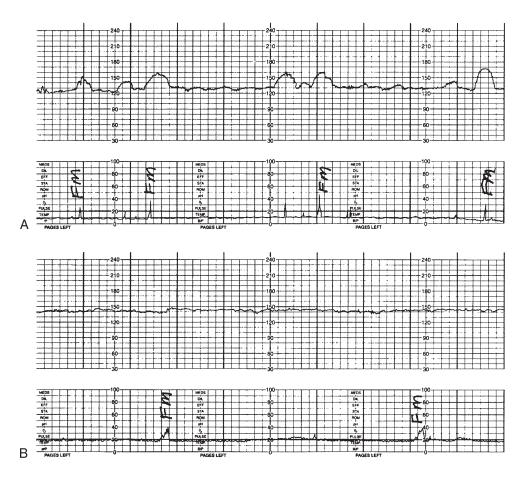
5.	What conditions are suggested by alpha-fetoprotein levels that are: a. Low
	b. High
6.	What is multiple-marker screening, and what is its purpose? What follow-up tests may be needed?
7.	Chorionic villus sampling (CVS) is done between and weeks of pregnancy. Results are usually available in what length of time?
8.	List the risks of CVS.
9.	List purposes for amniocentesis during the: a. Second trimester (midtrimester).
	b. Third trimester.
10.	What lecithin-to-sphingomyelin (L/S) ratio suggests that the fetal lungs are mature? In what maternal disorder might this ratio not be associated with fetal lung maturity?

11.	What is the purpose of each of the following tests from amniotic fluid? What may alter amniotic fluid tests for fetal lung maturity?  a. Phosphatidylglycerol (PG) and phosphatidylinositol (PI)
	b. TDx assay
12.	Midtrimester amniocentesis results for genetic studies are known in approximately what length of time?
13.	List risks of midtrimester amniocentesis.
14.	a. List indications for performing percutaneous umbilical blood sampling (PUBS).
	b. What risks are involved with percutaneous umbilical blood sampling?
15.	What is the purpose of a vibroacoustic stimulation test (VAS)?
16.	The basic principle of the contraction stress test is to observe the response of the to the stress of
17.	What two methods are used to cause uterine contractions in a contraction stress test?

18.	Describe possible results and implications of a contraction stress test. a.
	b.
	c.
	d.
	e.
19.	The biophysical profile assesses which fetal parameters? a.
	b.
	c.
	d.
	e.
20.	What is the significance of oligohydramnios?

- 1. The fetal heartbeat should be visible on ultrasound by the:
  - a. Fourth week following the last menstrual period.
  - b. Sixth week following the last menstrual period.
  - c. Ninth week following the last menstrual period.
  - d. Twelfth week following the last menstrual period.
- 2. Fewer fetal movements than expected suggest possible:
  - a. Intrauterine fetal growth restriction.
  - b. Inaccurate gestational age dating.
  - c. Rapid intrauterine fetal maturation.
  - d. Reduced placental perfusion with fetal hypoxia.
- 3. Choose appropriate client teaching related to maternal serum alpha-fetoprotein (MSAFP) analysis.
  - a. Abnormal MSAFP levels should be followed by more specific tests.
  - b. High MSAFP levels are usually associated with chromosome abnormalities.
  - c. Having MSAFP testing eliminates the need to perform an ultrasound examination.
  - d. The initial MSAFP testing will be performed at 12 weeks of gestation.
- 4. Choose the correct client teaching to follow amniocentesis.
  - a. Drink 1 to 2 quarts of clear fluid to replace fluid taken in the procedure.
  - b. Resume all normal activities when desired.
  - c. Report persistent contractions, vaginal bleeding, fluid leaking, or fever.
  - d. Eat a diet with increased iron for the 2 days after amniocentesis.
- 5. You are observing for fetal heart rate (FHR) accelerations in a nonstress test (NST) for a woman who is 26 weeks pregnant. The average FHR baseline is 145 to 155 beats per minute (bpm). Within 20 minutes, the FHR accelerated to 165 bpm six times, for 10 to 15 seconds. How should you interpret this information?
  - a. Results are nonreassuring, and another 20 minutes of monitoring is needed.
  - b. Results are nonreassuring because of too few accelerations within the time period.
  - c. Results are reassuring because the FHR accelerated by 10 bpm for 10 seconds.
  - d. Results are reassuring because the fetus was inactive during the monitoring.
- 6. A woman who is assessing fetal movements each day should notify her health care provider if:
  - a. More than six movements are felt during a 30- to 60-minute period.
  - b. Fetal movements are fewer than the minimum set by the provider.
  - c. The movement pattern remains about the same from day to day.
  - d. Fetal movements are more frequent during the evening than in the morning.

1. Test your knowledge of nonstress tests. Using parts *A* and *B* of the figure below, answer the following questions about each strip.



Part A:

- a. Baseline FHR?
- b. Time duration of each strip?
- c. Number of accelerations?
- d. Number of decelerations?
- e. Beats per minute and duration of the accelerations?
- f. Reactive? Why or why not?

Part B: a. Baseline FHR?		
b. Time duration of each strip?		
c. Number of accelerations?		
d. Number of decelerations?		
e. Beats per minute and duration of the accelerations?		
f. Reactive? Why or why not?		
2. What multiple markers do you see that are offered to women you see in clinical practice? Do these women have greater risk factors for having an infant with one or more of the disorders that the screening might find?		
Case Studies		
<i>Instructions:</i> To answer the following questions, you may need to look up information in a later chapter of your textbook so that you will understand the pathophysiology underlying the testing.		
1. Joann is a primigravida with preeclampsia in week 35 of her pregnancy. She is scheduled for amniocentesis this morning. a. Why is she having the test?		
b. What preprocedure and postprocedure care is indicated for any amniocentesis?		

2. Betty has had type 1 diabetes for 12 years. She is beginning week 32 of her pregnancy and is scheduled for a nonstress a. Why is she having the test?	
	b. What findings suggest that the fetus is healthy?

## 11 Perinatal Education

LEARNING ACTIVITIES	
1. Match each term with its definition (a-g).	
Birth plan	a. First called natural childbirth
Bradley method	b. Often called the <i>psychoprophylaxis</i> method of childbirth
Dick-Read method	c. Identifies preferences for the birth experience
Doula Effleurage Habituation	d. Called husband-coached childbirth
	<ul><li>e. Decreased response to repeated stimulus</li><li>f. Massage on abdomen during contractions</li></ul>
Lamaze method	g. A person hired to provide support during labor of in the postpartum period
2. What does each of these factors have to do with a a. Income	woman's choice to take childbirth classes?
b. Desire to participate	
c. Fear	
3. What are some choices that a woman must make 1	regarding childbearing?

- 4. List content typically covered in early pregnancy classes.
  - a. Preconception classes

- 7. Describe the importance of each factor in managing birth pain.
  - a. Education
  - b. Relaxation
  - c. Conditioning
- 8. List the basic characteristics of each variation of childbirth education.
  - a. Dick-Read
  - b. Bradley

	c. Lamaze
€.	Explain how each of these techniques can help the woman during childbirth.  a. Relaxation
	b. Cutaneous stimulation
	c. Effleurage
	d. Sacral pressure
	e. Thermal stimulation
	f. Mental stimulation
	g. Focal point
	h. Imagery
	i. Music
	j. Hydrotherapy

10. What variations in the role of support person is the nurse likely to encounter?

- 11. Describe techniques that the labor partner could use for each of the following.
  - a. Monitoring the contraction pattern
  - b. Environmental management
  - c. Comfort measures

- 1. A primary benefit of a preconception class is to:
  - a. Reduce the risk of having a baby with a birth defect.
  - b. Begin the pregnancy in an optimal health state.
  - c. Limit the number of unplanned pregnancies in the community.
  - d. Encourage the couple to have their baby at that facility.
- 2. Firm pressure on the palms may reduce labor pain because it:
  - a. Stimulates large-diameter nerve fibers, interfering with the transmission of pain.
  - b. Provides a focal point on a body part other than the uterus or vaginal area.
  - c. Avoids habituation to repeated stimuli, thus enhancing pain relief.
  - d. Allows the woman to relax body parts other than her hands.
- 3. The primary benefit of perinatal education is to help:
  - a. Reduce the likelihood that parents will have problems with their infant.
  - b. Women have a satisfying childbirth free of medication or other interventions.
  - c. Parents become active in health maintenance during pregnancy and birth.
  - d. Enhance the chance that prospective parents will return to the hospital.
- 4. A man accompanies his wife during her labor with her first baby. He stays nearby but does not take an active role. The nurse should:
  - a. Ask the couple whether there is a support person who can better support the woman.
  - b. Perform all coaching needed by the woman during her labor and birth.
  - c. Assume that his cultural role does not permit him to take an active part in labor.
  - d. Offer to teach him simple techniques that he might use to help his wife give birth.
- 5. The purpose of a birth plan is to help the woman or couple:
  - a. Choose which medications the woman will use.
  - b. Decide whether they want intravenous (IV) lines, monitors, and similar equipment available.
  - c. Have a basis for communicating with caregivers.
  - d. Avoid the need for a cesarean birth.

1.	a. Progressive relaxation
	b. Neuromuscular dissociation
	c. Touch relaxation
	d. Relaxation against pain
2.	Based on the knowledge that you have gained, prepare a birth plan, identifying any special preferences that you would like to include in a birth experience.
3.	Attend a class on preparing for childbirth. Compare what couples learn about various subjects with what you learn in your nursing classes.
4.	Attend a class for siblings. Determine how you can incorporate what is taught in the classes in your teaching to help parents prepare their child(ren) for the birth of another child.

## 12 Processes of Birth

LI	EARNING ACTIVITIES		
1.	Match each term with its definition (a-h).		
	Afterpains Catecholamines Dilation	b.	Measurement of descent of the fetal presenting part into the pelvis  Opening of the cervix  Thinning of the cervix
	<ul> <li>Effacement</li> <li>Molding</li> <li>Physiologic retraction ring</li> <li>Relaxin</li> <li>Station</li> </ul>	e. f. g.	Hormone that causes cartilage to soften  Change in the shape of the fetal head during birth  Maternal substances secreted in response to stress  Division between the upper and lower uterine segments  Postbirth uterine contractions
2.	Explain why each characteristic of uterine contractions is impa. Coordinated  b. Involuntary  c. Intermittent	orta	ant during birth.
3.	Describe differences in how the upper and lower parts of the upparts have different contraction characteristics?	teru	as contract during labor. Why is it important that the

4.	Why should the nurse regularly check the woman's bladder at the following times?  a. During labor
	b. During the early postpartum period
5.	What maternal and fetal conditions can reduce fetal tolerance for the intermittent interruption in placental blood flow that occurs during contractions?
6.	What are the changes in fetal lung fluid during pregnancy and labor and after birth?
7.	What are the two powers of labor? When during labor do they come into play?
8.	Why are the sutures and fontanels of the fetal head important during birth?
9.	Describe the most common variations in: a. Fetal lie.
	b. Fetal attitude.
	c. Fetal presentation.
10.	Draw the three variations of a breech presentation. Which one is most common? See Fig. 12-9, p. 204

11.	a. Vertex
	b. Face
	c. Breech
12.	How can nursing measures help increase a woman's sense of control during labor? Describe some measures that patients other than laboring women have shown you during your different clinicals.
13.	How does each of these factors affect the onset of labor?  a. Fetal hormone production
	b. Change in maternal progesterone and estrogen relationship
	c. Oxytocin receptors
14.	Describe common premonitory signs of labor. Note any differences between a nullipara and a parous woman.
15.	Describe each mechanism of labor and its significance. Refer to Fig. 12-12, pp. 209-210.  a. Descent
	b. Engagement
	c. Flexion
	d. Internal rotation

	e. Extension
	f. External rotation
	g. Expulsion
16.	Why must the fetal head and shoulders undergo rotation within the pelvis?
17.	What are the three labor phases within the first stage of labor? What cervical dilation marks each phase? a.
	b.
	c.
18.	How does average duration of labor vary between nulliparas and parous women for each phase of Stage I labor?
19.	List four signs that suggest that the placenta has separated. a.
	b.
	c.
	d.

- 20. Why is it important that the uterus remain firmly contracted after birth?
- 21. Complete the following chart about the characteristics of normal labor. Refer to Table 12-1, p. 211, in the text.

First Stage	Second Stage	Third Stage	Fourth Stage
	First Stage	First Stage Second Stage	First Stage Second Stage Third Stage

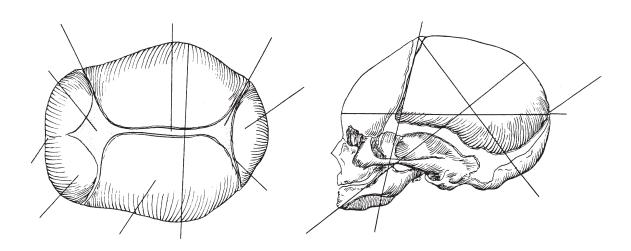
## Labeling

- 1. Label each part of the contraction cycle. Refer to Fig.2-1, p. 197.
  - a. Increment

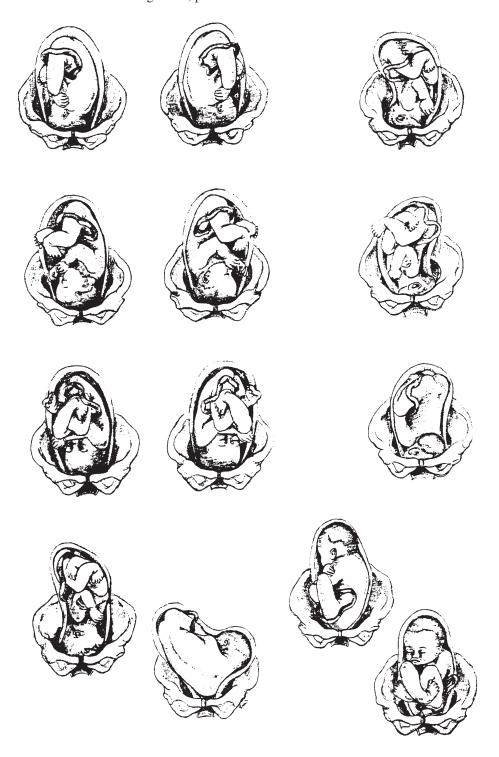
- e. Duration
- b. Peak (acme) c. Decrement
- f. Intensity g. Interval

- d. Frequency
- 2. Label the bones, fontanels, and diameters of the fetal skull. Fill in the blanks with the normal diameters, as indicated. Which anterior-posterior diameter is most favorable for vaginal birth? Some letters may be used twice. Refer to Fig. 12-5, p. 202.
  - a. Frontal suture
  - b. Lambdoid suture
  - c. Coronal suture
  - d. Sagittal suture
  - e. Anterior fontanel
  - f. Posterior fontanel
  - g. Frontal bone

- h. Parietal bone
- i. Occipital bone
- j. Biparietal diameter (\_\_\_\_ cm)
- k. Occipitofrontal diameter (\_\_\_\_ cm)
- 1. Suboccipitobregmatic diameter (\_\_\_\_ cm)
- m. Submentobregmatic diameter (\_\_\_\_\_ cm)
  n. Supraoccipitomental diameter (\_\_\_\_ cm)

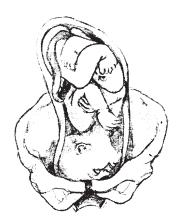


3. Label each fetal presentation and position. Circle the one that is most favorable for vaginal birth. Mark an X over the one that is least favorable. Refer to Fig.12-11, p. 205.



- 1. When assessing a laboring woman's blood pressure, the nurse should:
  - a. Inflate the cuff at the beginning of a contraction.
  - b. Check the blood pressure between two contractions.
  - c. Expect a slight elevation of the blood pressure.
  - d. Position the woman on her back with her knees bent.
- 2. A woman is admitted in active labor. Her leukocyte count is 14,500/mm<sup>3</sup>. Based on this information, the nurse should:
  - a. Assess the woman for other evidence of infection.
  - b. Promptly inform the nurse-midwife of the results.
  - c. Use isolation techniques to limit the spread of infection.
  - d. Record the expected results in the woman's chart.
- 3. The most appropriate time for the nurse to assist a laboring woman to push is:
  - a. During the interval between contractions.
  - b. During first-stage labor.
  - c. During second-stage labor.
  - d. Whenever she feels the need.
- 4. The abbreviation LOA means that the fetal occiput is:
  - a. On the examiner's left and in the front of the pelvis.
  - b. In the left front part of the mother's pelvis.
  - c. Anterior to the fetal breech.
  - d. Lower than the fetal breech.
- 5. Choose the most reliable evidence that true labor has begun.
  - a. Regular contractions that occur every 15 minutes
  - b. Change in the amount of cervical thinning
  - c. Increased ease of breathing with frequent urination
  - d. A sudden urge to do household tasks
- 6. The nurse should note how long the interval between contractions lasts because:
  - a. Maternal cells restore their glucose levels during the interval.
  - b. A very short interval requires earlier administration of analgesia.
  - c. Most exchange of fetal oxygen and waste products occurs at that time.
  - d. The interval becomes longer as cervical dilation increases.
- 7. What is the primary benefit of the stress of labor to the newborn?
  - a. It stimulates breathing and elimination of lung fluid.
  - b. It increases alertness and enhances parent-infant bonding.
  - c. It speeds peristalsis to eliminate meconium quickly.
  - d. It enhances tolerance of microorganisms from others.
- 8. Choose the abbreviation that represents the fetal presentation and position that is most favorable for vaginal birth.
  - a. LOA
  - b. RMP
  - c. LST
  - d. ROP
- 9. A station of +1 means that the:
  - a. Maternal cervix is open 1 cm.
  - b. Mother's ischial spines project into her pelvis 1 cm.
  - c. Fetus is unlikely to be born vaginally because the pelvis is small.
  - d. Fetal presenting part is 1 cm below the mother's ischial spines.

- 1. Place a tennis ball in a sock. Slowly push it out of the cuff to get the idea of cervical effacement and dilation.
- 2. In performing a vaginal examination during labor, the nurse collects the following information.
  - a. The cervix is open 4 cm, and its length is approximately 0.5 cm.
  - b. The presenting part is rounded and hard. A triangular depression on the presenting part has three linear depressions leading from it. Clear fluid flows from the vagina as the fetus moves during the examination. What is the correct interpretation of these findings?
- 3. Which presentation is represented in the following drawing? Draw the main anterior-posterior diameter that is presenting. What landmarks on the fetal head would the nurse feel on vaginal examination? What is the likely outcome?



# 13 Nursing Care During Labor and Birth

LE	ARNING ACTIVITIES		
1.	Match each term with its definition (a-e).		
	Crowning	a.	Paper or swab used to detect ruptured membranes
	Ferning	b.	Sound of blood going through the uterine blood vessels
	Funic souffle		
	pH test	test	Sound of blood going through the umbilical cord
	Uterine souffle	a.	Appearance of the fetal presenting part at the vaginal opening
		e.	Characteristic appearance of dry amniotic fluid when viewed under a microscope
2.	List the two nursing priority determinations when a woman er a.	nte	rs a birth center.
	b.		
3.	Describe characteristics of the fetal heart rate (FHR) that are r	eas	ssuring when the FHR is auscultated in a term fetus.
4.	When should the nurse <i>not</i> perform a vaginal examination at a	a w	voman's admission? Why?
5.	List important nursing assessments after the membranes ruptu	ıre.	Describe normal and abnormal assessment results.

6.	Why is it important to place a small pillow under one hip if the mother must lie briefly on her back?
7.	Describe how contractions feel to the nurse when palpated if they are: a. Mild.
	b. Moderate.
	c. Strong.
8.	List three characteristics of tetanic (hypertonic) contractions. Why is it important to watch for this type of contraction a.
	b.
	c.
9.	Why is a woman's previous adverse reaction to dental anesthesia relevant to birth?

10.	What	maternal	vital	signs	might	indicate	problems'	?
	a. Blo	ood pressi	ure					

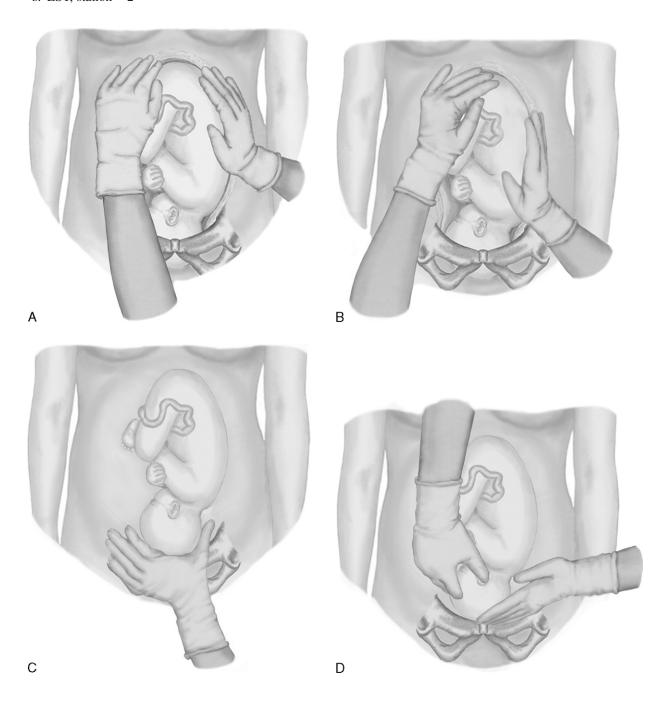
- b. Temperature
- 11. Describe basic comfort measures that the nurse can provide during labor. Add any that you have found to be helpful to a laboring woman during your intrapartum clinical.

## Labeling

1. Describe each of Leopold's maneuvers below the four illustrations.

*Problem solving:* How would these four illustrations look different for ROA presentation (problem a) and LST presentation (problem b)? What did you palpate on any of your clinical patients if you or the nurse performed Leopold's maneuvers? Would illustrations look like these if you drew what you felt in the clinical setting?

- a. ROA, station +1
- b. LST, station -2



- 1. Bloody show differs from active vaginal bleeding in that bloody show:
  - a. Quickly clots on the perineal pad.
  - b. Is dark red and mixed with mucus.
  - c. Flows freely during vaginal examination.
  - d. Decreases in quantity as labor progresses.
- 2. A laboring woman who has not taken pain medication abruptly stops her previous breathing techniques during a contraction and makes low-pitched grunting sounds. The priority nursing action is to:
  - a. Ask her whether she needs pain medication.
  - b. Turn her to her left side.
  - c. Assess contraction duration.
  - d. Look at her perineum.
- 3. A woman's membranes rupture during a contraction. The priority nursing action is to:
  - a. Assess the fetal heart rate.
  - b. Note the color of the discharge.
  - c. Check the woman's vital signs.
  - d. Determine whether the fluid has a foul odor.
- 4. When palpating labor contractions, the nurse should:
  - a. Use the palm of one hand while palpating the lower uterus.
  - b. Avoid palpating during the period of maximum intensity.
  - c. Place the fingertips over the fundus of the uterus.
  - d. Limit palpation to three consecutive contractions.
- 5. When performing Leopold's maneuvers, the nurse palpates a hard round object in the uterine fundus. A smooth rounded surface is on the mother's right side, and irregular movable parts are felt on her left side. An irregularly shaped fetal part is felt in the suprapubic area and is easily moved upward. How should these findings be interpreted?
  - a. The fetal presentation is cephalic, position is ROA, and the presenting part is engaged.
  - b. The fetal presentation is cephalic, position is LOP, and the presenting part is not engaged.
  - c. The fetal presentation is breech, position is RST, and the presenting part is engaged.
  - d. The fetal presentation is breech, position is RSA, and the presenting part is not engaged.
- 6. When performing the fourth Leopold's maneuver, the nurse determines that the cephalic prominence is on the same side as the fetal back. How should this assessment be interpreted?
  - a. The fetus is in a breech presentation, with the head extended.
  - b. The fetus is in a face presentation, with the head extended.
  - c. The fetus is in a transverse lie, with the face toward the mother's back.
  - d. The fetus is in a cephalic presentation, with the head well flexed.
- 7. When auscultating the fetal heart rate of a term fetus during labor, the nurse notes a rate of 130 to 140 beats per minute (bpm), with occasional accelerations in the rate. How should the nurse interpret the data?
  - a. The baseline rate is slightly high for a term fetus.
  - b. Accelerations in the rate suggest intermittent hypoxia.
  - c. Labor usually causes the fetal heart rate to be slower.
  - d. These assessments are normal for a term fetus during labor.
- 8. The nurse notes the following contraction pattern.

<b>Beginning of Contraction</b>	<b>End of Contraction</b>
11:15:00	11:15:40
11:20:00	11:20:45
11:24:00	11:24:50
11:28:30	11:29:10
11:33:00	11:33:35

Choose the correct documentation for the pattern.

- a. Contractions every 4 to 5 minutes, duration 35 to 50 seconds
- b. Contractions every 5 minutes, duration 35 to 40 seconds
- c. Contractions every 3 to 5 minutes, duration 30 to 50 seconds
- d. Contractions every 3 to 4 minutes, duration 30 to 40 seconds
- 9. A woman having her third baby has planned epidural analgesia for labor and birth. However, her labor was so rapid that she did not have the epidural. What is the best initial nursing approach in this case?
  - a. Congratulate her on having a labor that was quicker than expected.
  - b. Use open-ended questions to clarify her true feelings about the experience.
  - c. Tactfully explain why a nonepidural labor and birth are actually better.
  - d. Explain that it is often difficult to time epidural analgesia for labor.
- 10. A woman having her first baby has been observed for 2 hours for labor but is having false labor contractions. Choose the most appropriate teaching before she returns home.
  - a. "It is unlikely that your labor will be fast, so you can stay home until your water breaks."
  - b. "If your water breaks, you can wait until contractions are 5 minutes apart or closer."
  - c. "As long as the baby is active, there is no hurry to return to the birth center."
  - d. "Your contractions will usually be 5 minutes apart or closer for 1 hour if labor is really happening."

## **Developing Insight**

- During your clinical experience, note what effects fetal presentation and position have on the woman's comfort and progress of labor.
- 2. Review the routine permits obtained in the intrapartum area at your birth facility.
- 3. During your clinical experience, use Leopold's maneuvers to identify fetal presentation, position, and engagement. Use the previous labeling activity to identify the locations and positions of fetal parts.

## **Case Study**

Erin is an 18-year-old primigravida who calls the intrapartum unit because she thinks that she might be in labor.

1. What information should the nurse obtain to help determine whether Erin is in true labor?

The nurse decides that Erin may be in true labor and tells her to come to the birth center. On arrival, Erin says that she thinks her "water broke."

2. What is the priority nursing care at this time?

tus uid ely n's

Erin complains of back discomfort during each contraction.
8. What interventions might make this discomfort more tolerable?
After 4 hours of labor in the birth center, Erin's cervix is completely dilated and effaced, and the fetal station is $+1$ . Erin feels the need to push during some contractions.
9. What is the safest way to advise Erin to push?
10. When should Erin be positioned for birth?
Erin gives birth to a boy. The nurse notes the following on the baby at 1 minute: heart rate 138 bpm, loud vigorous crying spontaneous movement and flexion of the extremities, and pink skin color, except for bluish color of the hands and feet.
11. What Apgar score will be assigned to the baby?
<ul><li>12. What are the priority nursing measures for the infant in relation to:</li><li>a. Respiration.</li></ul>
b. Temperature regulation.

Erin is now in the fourth stage of labor. She and her husband are getting acquainted with their baby, Derrick.				
13.	What time period does the fourth stage involve?			
14.	What nursing assessments are needed to observe for hemorrhage?			
15.	What are appropriate pain relief methods during the fourth stage?			

# 14 Intrapartum Fetal Surveillance

LE	ARNING ACTIVITIES	
1.	Match each term with its definition (a-g).	
	Amnioinfusion	a. Fluctuations in the baseline fetal heart rate
	Baseline fetal heart rate	b. Cord around the fetus's neck
	Nuchal cord	c. Fetal heart rate when the uterus is at rest
	Periodic fetal heart rate changes	d. Temporary recurrent changes in the fetal heart rate
	Tocolytic	e. Infusion of a sterile solution into the amniotic cavity to reduce cord compression
	Uterine resting tone	f. Muscle tension when the uterus is not contracting
	Variability	g. Drug that reduces uterine muscle contractions
2.	List the five factors that affect fetal oxygenation. a.	
	b.	
	c.	
	d.	
	e.	
3.	Explain how each of the following fetal factors influences the a. Autonomic nervous system	e fetal heart rate.
	b. Baroreceptors	
	c. Chemoreceptors	

	Augustation with Polyntian Floatnonic Fatal Manitowing
5.	List the advantages and limitations of the two methods of intrapartum fetal assessment, auscultation with palpation of contractions and electronic fetal monitoring. Refer to pp. 256-257 and 259 for this activity.
	g. Fetal bradycardia or tachycardia
	f. Umbilical cord blood flow compression
	e. Placental disruptions
	d. Hypertonic uterine activity
	c. Maternal hypoxia
	b. Maternal hypertension
4.	Explain how each of the following factors can reduce fetal oxygenation. How would you explain each to a laboring woman in simple terms? Refer to pp. 254-256.  a. Maternal hypotension
	e. Central nervous system
	d. Adrenal glands

	Auscultation with Palpation	Electronic Fetal Monitoring
Advantages		
Limitations		

Early decelerations


	Accelerations				
	Periodic Change Accelerations	Appearance on Strip	Possible Causes	Reassuring or Nonreassuring (with Nursing Actions)	
10.	Describe each fetal heart rat and give the basic actions to	e periodic change, list possib take if nonreassuring. See tex			
9.	9. Why is variability an important component of fetal heart pattern evaluation? Under what circumstances might variability normally be minimal? Why?				
8.	List factors that might decrea	ase variability.			
	c. Tachycardia				
	b. Bradycardia				
7.	Define these terms, which de a. Normal	escribe the fetal heart rate.			
6.	What must the nurse consic catheter?	der when evaluating intrauter	rine pressures from a solid	catheter versus a fluid-filled	

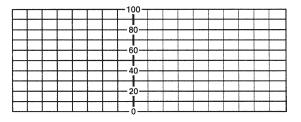
Periodic Change	Appearance on Strip	Possible Causes	Reassuring or Nonreassuring (with Nursing Actions)
Late decelerations			
Variable decelerations			

	Variable decelerations						
11.	. Describe three methods that can be used during labor to clarify the fetal condition. a.						
	b.						
	c.						
12.	<ol> <li>List possible nursing or medical interventions to identify or correct the cause of a nonreassuring fetal monit pattern.</li> <li>a. Identifying the cause</li> </ol>						
	b. Increasing placental perfusion						
	c. Increasing maternal oxygen saturation						
	d. Reducing umbilical cord co	ompression					
13.	Describe the primary purpose of	of amnioinfusion. Describe	how it is done and explain the	e basic nursing care involved.			

## Labeling

- 1. Label the following on the monitor strip, assuming a paper speed of 3 cm/min. See Fig. 14-4.
  - a. 1-minute interval
  - b. 10-second interval
  - c. Fetal heart rate grid
  - d. Uterine activity grid
  - e. Normal range of fetal heart rate at term



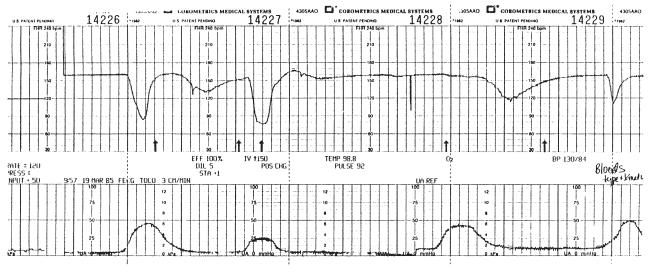


- 1. Firm contractions that occur every 2 to  $2\frac{1}{2}$  minutes and last 100 seconds (1 minute, 40 seconds) may reduce fetal oxygen supply because they:
  - a. Cause fetal bradycardia and reduce oxygen concentration.
  - b. Activate the fetal sympathetic nervous system.
  - c. Reduce time for oxygen exchange in the placenta.
  - d. Suppress the normal variability of the fetal heart.
- 2. The expected response of the fetal heart rate of a term fetus to movement is:
  - a. Suppression of normal variability for at least 15 seconds.
  - b. Acceleration of 15 or more beats per minute (bpm) for 15 seconds.
  - c. Increase in variability by 15 bpm for 10 minutes.
  - d. Acceleration followed by deceleration of the heart rate.
- 3. The nurse notes a pattern of variable decelerations to 75 bpm on the fetal monitor. The initial nursing action should be to:
  - a. Reposition the woman.
  - b. Administer oxygen.
  - c. Increase the intravenous (IV) infusion.
  - d. Stimulate the fetal scalp.
- 4. The woman who uses cocaine is more likely to have which pattern on the electronic fetal heart monitor?
  - a. Intermittent tachycardia
  - b. Periodic accelerations
  - c. Variable decelerations
  - d. Late decelerations

- 5. The tocotransducer should be placed:
  - a. In the suprapubic area.
  - b. In the fundal area.
  - c. Over the xiphoid process.
  - d. Within the uterus.
- 6. The nurse should respond to incomplete uterine relaxation between contractions by:
  - a. Increasing the rate of IV fluid.
  - b. Having the woman push with contractions.
  - c. Contacting the physician for a tocolytic order.
  - d. Initiating an amnioinfusion with Ringer's lactate.
- 7. A woman is admitted in possible labor at 34 weeks of gestation. She is monitored with the external fetal monitor while on her left side. The nurse should periodically assess the contractions by palpation, primarily because:
  - a. It makes the woman feel more like her pregnancy is normal.
  - b. Palpation identifies whether the fetus has changed its presentation.
  - c. Contractions may not be sensed by the tocotransducer while the woman is on her side.
  - d. The tocotransducer is not accurate for actual intensity and uterine resting tone.
- 8. Choose the important precaution to be taken when a solid intrauterine pressure catheter is used to monitor uterine contractions during labor.
  - a. The pressure reflects the pressure of the fluid above, as well as the pressure of the contraction.
  - b. The fluid that fills the catheter must be warmed to room temperature.
  - c. Understand that pressures within the fluid-filled catheter are higher than those in the solid catheter.
  - d. Fluid-filled catheters cannot be used when a spiral electrode is applied.
- 9. The nurse notes a pattern of decelerations on the fetal monitor that begins shortly after the contraction begins and returns to baseline just before the contraction is over. The correct nursing response is to:
  - a. Give the woman oxygen by face mask at 8 to 10 L/min.
  - b. Position the woman on her opposite side.
  - c. Increase the rate of the woman's IV fluid.
  - d. Continue to observe and record the normal pattern.

- 1. Look at fetal monitor strips in your clinical facility. Identify the following in each strip.
  - a. Baseline rate
  - b. Presence of variability
  - c. Periodic changes
  - d. Contraction frequency, duration, and intensity
  - e. Nursing interventions for nonreassuring patterns
  - f. Fetal responses to nursing interventions
- 2. Your friend is 7 months pregnant and is uncertain about whether she wants to have electronic fetal monitoring. Develop a plan to explain to her the pros and cons of each method of fetal surveillance during labor.

3. Analyze each of the following strips as indicated. Determine basic nursing for each. An external uterine activity monitor is being used in strip a. Strips b and c use an intrauterine pressure catheter to record uterine activity.



Baseline fetal heart rate (FHR) is \_\_\_\_\_\_ bpm.

FHR variability is \_\_\_\_\_ bpm.

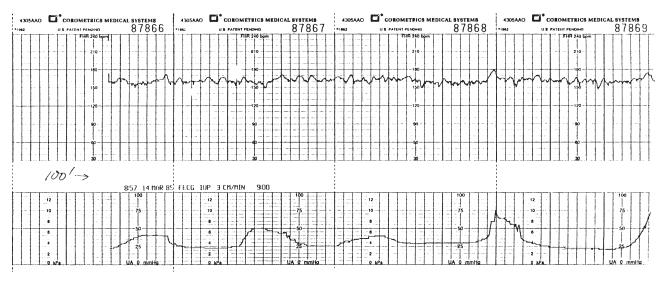
Are there any periodic patterns? Which?

Contraction frequency is every \_\_\_\_\_ minutes.

Contraction duration is \_\_\_\_\_\_ seconds.

What nursing actions are appropriate? What is the rationale for each?

b.



Baseline FHR is \_\_\_\_\_\_ bpm.

FHR variability is \_\_\_\_\_\_ bpm.

Are there any periodic patterns? Which?

Contraction frequency is every \_\_\_\_\_\_ minutes.

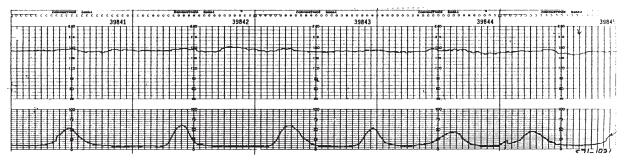
Contraction duration is \_\_\_\_\_\_ seconds.

Contraction intensity is \_\_\_\_\_\_ mm Hg.

Uterine resting tone is \_\_\_\_\_\_ mm Hg.

What nursing actions are appropriate? What is the rationale for each?

c.



Baseline FHR is \_\_\_\_\_\_ bpm.

FHR variability is \_\_\_\_\_ bpm.

Are there any periodic patterns? Which?

Contraction frequency is every \_\_\_\_\_ minutes.

Contraction duration is \_\_\_\_\_\_ seconds.

Contraction intensity is \_\_\_\_\_ mm Hg.

Uterine resting tone is \_\_\_\_\_ mm Hg.

What nursing actions are appropriate? What is the rationale for each?

# 15 Pain Management During Childbirth

LE	EARNING ACTIVITIES		
1.	Match each term with its definition (a-j).		
	Agonist	a.	Blocking effect of a drug
	Analgesia	b.	Holding the breath while pushing against a closed glottis
	Anesthesia Antagonist	c.	Reduced effectiveness of a pain management method after prolonged use
	Cleansing breath	d.	Loss of sensation, with or without loss of con- sciousness
	Endorphin Habituation	e.	Blocking the esophagus by pressing the trachea against it
	Paced breathing	f.	Deep breath taken at the beginning and end of each contraction
	Sellick maneuver	g.	Relief of pain without loss of consciousness
	Valsalva maneuver		Causing a physiologic effect
		i.	Natural substance similar to morphine
		j.	Learned breathing techniques used during labor
2.	Explain the difference between pain threshold and pain toleranduring labor, positively or negatively?	ce.	What factors can influence a woman's pain tolerance
3.	How can excessive maternal pain reduce fetal oxygenation?		
4.	How is labor affected when the fetus is in an occiput posterio	or (C	OP) position?

5.	Describe key features of each type of breathing technique and variations of each type that the woman may choose.  a. Cleansing breath
	b. Slow-paced breathing
	c. Modified paced breathing
	d. Patterned paced breathing
6.	Which breathing technique can help a woman avoid pushing too early?
7.	Describe hyperventilation and nursing interventions to help a woman correct the problem.
8.	Compare and contrast open glottis pushing with closed glottis pushing.
0	
9.	What is the purpose of giving a test dose before performing an epidural block? What would be signs of problems after the test dose, and what causes these signs?

10.	What causes the following adverse reactions to epidural block analgesia or anesthesia? What can be done to prevent or correct each?  a. Hypotension
	b. Bladder distention
	c. Prolonged second stage
	d. Catheter migration
	e. Fever
11.	In which regional anesthesia method is it desirable to obtain cerebrospinal fluid (CSF)? Why?
12.	Under what two circumstances should butorphanol (Stadol) or nalbuphine (Nubain) be avoided when a laboring woman is being medicated?
13.	If an infant receives naloxone (Narcan), why should the nurse continue to monitor the infant for respiratory depression?

14. Complete the following table on intrapartum pain-relief methods.

Advantages	Disadvantages	Adverse Effects	Nursing Care
	Advantages	Advantages  Disadvantages	Advantages Disadvantages Adverse Effects  Advantages Signature Sig

15. List methods to relieve the pain of a spinal headache.

### **Check Yourself**

- 1. Firm sacral pressure is likely to be most helpful in which situation?
  - a. Rapid labor and birth
  - b. Fetal occiput posterior position
  - c. Oxytocin induction of labor
  - d. If analgesics should be avoided
- 2. During active labor, a woman complains of tingly stiff fingers when using patterned paced breathing. In response, the nurse should focus primarily on helping her:
  - a. Slow her respiratory rate.
  - b. Maintain a focal point.
  - c. Relax her upper extremities.
  - d. Push with an open glottis.
- 3. When one is stocking a cart for epidural analgesia, the most important nursing action is to:
  - a. Add several 50-mL bags of intravenous (IV) saline.
  - b. Place anticoagulant drugs to allow rapid access.
  - c. Verify that no epidural drugs contain preservatives.
  - d. Provide an indwelling catheterization tray.
- 4. A resident physician orders meperidine (Demerol), 35 mg, and hydroxyzine (Vistaril), 25 mg, by slow IV push for a laboring woman. The appropriate nursing action is to:
  - a. Remind the physician that hydroxyzine is not given by IV push.
  - b. Give the meperidine by IV push and the hydroxyzine by deep intramuscular (IM) administration.
  - c. Dilute the two drugs before giving them by slow IV push.
  - d. Give the drugs as ordered by the physician.
- 5. The appropriate nursing action for a woman who has a postspinal headache is to:
  - a. Keep her bed in a semi-Fowler's position.
  - b. Encourage intake of fluids that she enjoys.
  - c. Have her ambulate at least every 4 hours.
  - d. Restrict intake of high-carbohydrate foods.
- 6. A woman who is having her first baby is trying to use breathing techniques during labor but has difficulty concentrating. She is dilated 3 cm and is 80% effaced, and the station is 0. What nursing measure can best help her?
  - a. Encourage her to change to a different breathing pattern.
  - b. Have a family member other than her husband coach her.
  - c. Give her a very small dose of narcotic that is ordered as needed (prn).
  - d. Help her find a specific point in the room on which to focus.
- 7. A woman must have general anesthesia for planned cesarean birth because of previous back surgery. The nurse should therefore expect to administer:
  - a. Naltrexone (Trexan).
  - b. An oral barbiturate.
  - c. Ranitidine (Zantac).
  - d. Promethazine (Phenergan).

## **Developing Insight**

- 1. Make a plan to help a woman with the anxiety and fear that can accompany labor. Use the experience of a woman whom you have helped care for, that of a friend or relative, or your own experience when making your plan.
- 2. You may need to help a woman correct her labor breathing or breathe with her while she is in labor, so you must know breathing techniques well. Practice each technique until you are comfortable with it, and then teach the techniques to a family member.
- 3. Try the breathing techniques in a stressful situation. For example, take a cleansing breath when you begin your next nursing test. Breathe slowly and deliberately as you take the test. Did it help reduce your stress?
- 4. Talk to an anesthesia clinician in your clinical facility about how he or she compensates for the normal changes of pregnancy when giving anesthesia.

## **Case Study**

Alice is a 16-year-old primigravida in the latent phase of first-stage labor. She did not attend prepared childbirth classes. She is very anxious and tense, crying during each contraction. Her cervix is dilated to 3 cm, station -1, effacement 90%, and the membranes are ruptured (amniotic fluid is clear). Her baseline vital signs are pulse, 92 beats per minute (bpm); respirations, 24 breaths per minute; and blood pressure, 120/70 mm Hg. Fetal heart rate (FHR) is 126 to 136 bpm with average variability. Her 17-year-old husband is at her side but seems very frustrated and helpless. Her parents live out of state; her husband's parents are with the couple.

state; her husband's parents are with the couple.
1. What assumptions must the nurse be careful to avoid when caring for Alice?
2. What initial nursing interventions are appropriate to help Alice cope with her contractions?
3. Can Alice be taught breathing techniques at this time? If so, how should the nurse approach the teaching?
4. Are analgesics desirable for Alice at this time? Why or why not?
Alice progresses to 6-cm cervical dilation, effacement 100%, and fetal station 0. Maternal and fetal vital signs remain stable. Alice wants "something stronger" for the pain.

5.	What pharmacologic options are possible for Alice, based on the information given?
A	lice receives epidural block analgesia when given that choice. She follows the nurse's instructions as it is done.
6.	What nursing care is essential related to the block? Why?
A	lice gives birth to a 2380-g (6-lb, 2-oz) girl. Apgar scores are 7 at 1 minute and 9 at 5 minutes.
7.	What are appropriate nursing measures related to Alice's epidural while she is in the recovery area with her baby husband, and grandparents?

## 16 Nursing Care During Obstetric Procedures

atch each term with its definition (a-h).	
_ Augmentation	a. Newborn scalp edema caused by a vacuum extractor
_ Chignon	b. "Bikini" skin incision
_ Dystocia	c. Forceps used to assist vaginal breech birth
_ Iatrogenic	d. Method to calculate the intensity of uterine contractions over 10 minutes
_ Montevideo unit	D'C 1
Nuchal cord	e. Difficult or prolonged labor
_	f. Adverse condition resulting from treatment
_ Pfannenstiel	g. Cord around the fetal neck
_ Piper	g. Cord around the retail neek
•	<ul> <li>Stimulation to improve effectiveness of spontaneous labor contractions</li> </ul>

3. Complete the following table about nursing assessments after amniotomy.

Assessment	Expected Findings	Abnormal Findings
Fetal heart rate (FHR)		
Amniotic fluid character		

4.	List three nursing measures after the use of prostaglandin E2 to ripen the cervix and give the rationale for each. a.
	b.
	c.
5.	Describe fetal and maternal nursing assessments associated with oxytocin infusion. What are signs of problems? a. Fetal assessments
	b. Maternal assessments
6.	List nursing interventions if fetal or maternal assessments are not reassuring when oxytocin induction or augmentation of labor is being performed.
7.	Explain the purpose of each aspect of care for the woman having external version.  a. Nonstress test or biophysical profile
	b. Epidural block or sedative
	c. Ultrasound

d.	Tocolytic drug
e.	Rh immune globulin
f.	Fetal heart rate monitoring
g.	Uterine activity monitoring
Ar	escribe nursing care associated with a forceps- or vacuum extractor–assisted birth. What is the rationale for each? the there contraindications for either method?  Maternal
b.	Fetal-neonatal Fetal-neonatal
c.	Contraindications
w a c	rite a simply worded explanation that you might give to a woman immediately after birth about why you are placing cold pack on her perineal area. How would you explain the change to warm packs the next day?

8.

9.

e. Indwelling catheter

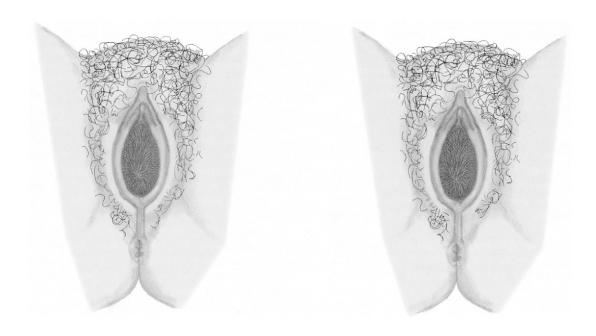
10.	A woman gave birth to her first baby, a boy weighing 4086 g (9 lb). Low forceps with a mediolateral episiotom	ıy
	were required. List three nursing diagnoses or collaborative problems that would be expected during the fir	st
	12 hours after birth and state appropriate nursing measures for each.	

Nursing Diagnosis or Collaborative Problem	Nursing Interventions

Explain why cesarean birth is not always easy for the new	vborn.
Explain the rationale for each intervention associated with a. Maintaining NPO (nothing by mouth) status	h a cesarean birth.
b. Placing a wedge under one hip	
c. Complete blood count, coagulation studies, blood typi	ng and crossmatch
d. Intravenous (IV) antibiotic	
	Explain the rationale for each intervention associated with a. Maintaining NPO (nothing by mouth) status  b. Placing a wedge under one hip

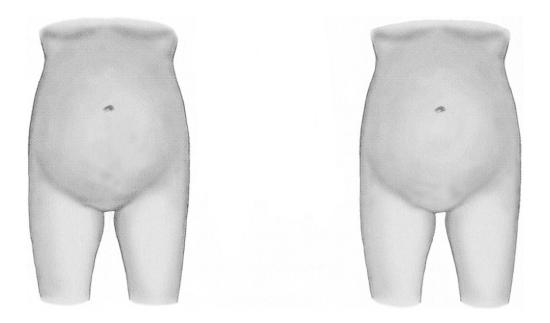
## Labeling

1. Draw a median (midline) and a mediolateral episiotomy on the following figures. List advantages and disadvantages of each



	Median (Midline) Episiotomy	Mediolateral Episiotomy
Advantages		
Disadvantages		

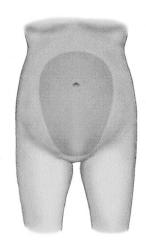
2. Draw a vertical and a Pfannenstiel skin incision for cesarean birth on the following drawing. List the advantages and disadvantages of each.

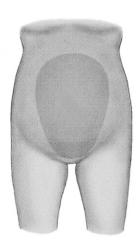


	Vertical Skin Incision	Pfannenstiel Skin Incision
Advantages		
Disadvantages		

3. Draw a low transverse, low vertical, and classic uterine incision for cesarean birth on the following drawing. List the advantages and disadvantages of each. Rank them in the order of preference, explaining why each has that rank.







	Low Transverse Uterine Incision	Low Vertical Uterine Incision	Classic Uterine Incision
Advantages			
Disadvantages			
Preference rank and why			

### **Check Yourself**

- 1. After the physician performs an amniotomy, the fluid is dark green with a mild odor and the FHR is 130 to 140 beats per minute (bpm). The most appropriate nursing care is to:
  - a. Take the woman's temperature hourly until delivery.
  - b. Monitor the fetus more closely for nonreassuring signs.
  - c. Tell the woman that she cannot have anything by mouth.
  - d. Observe the woman closely for hypotension.
- 2. Choose the correct setup for oxytocin induction of labor.
  - a. Oxytocin is mixed with an electrolyte solution and delivered as a single infusion.
  - b. Oxytocin is mixed with normal saline to equal 10 mL and given by slow IV push.
  - c. Oxytocin is begun at a rapid rate; its rate is decreased as labor progresses.
  - d. Oxytocin is given as a secondary infusion and is controlled by an infusion pump.
- 3. A method to prepare the cervix for induction of labor is:
  - a. Prostaglandin vaginal inserts.
  - b. Fetal fibronectin.
  - c. Oral oxytocin tablets.
  - d. Amniotomy.
- 4. Choose the nursing assessment that is most likely to be made with hypertonic uterine contractions.
  - a. Foul-smelling amniotic fluid
  - b. Contraction interval of 90 seconds
  - c. FHR of 80 to 100 bpm
  - d. Maternal pulse of 80 to 90 bpm
- 5. A woman has a successful external version to change her fetal position from breech to cephalic at 38 weeks of gestation. Choose the postprocedure nursing observation that would indicate that she should not be released to go home.
  - a. FHR is 135 to 145 bpm, with average variability.
  - b. Occasional mild, brief contractions occur.
  - c. Maternal temperature is 37.3° C (99.2° F), and pulse is 90 bpm.
  - d. Vaginal discharge is a pale watery fluid.
- 6. Parents of an infant born with a forceps-assisted vaginal birth ask about small reddened areas on the infant's cheeks. The nurse should tell them that these areas:
  - a. Are temporary and will disappear.
  - b. Are typical of all vaginal births.
  - c. Will be reported to the physician.
  - d. May lead to a serious infection.
- 7. A urinary catheter should be readily available when a woman with no indwelling catheter has a forceps-assisted birth because:
  - a. Emergency cesarean birth may be required.
  - b. Edema reduces the woman's sensation to void after birth.
  - c. A full bladder reduces available room in the pelvis.
  - d. A large median or mediolateral episiotomy is likely.
- 8. During the recovery period after a low vacuum extraction birth with a median episiotomy, the nurse should:
  - a. Assess for purulent drainage from the episiotomy.
  - b. Apply cold packs to the perineal area promptly.
  - c. Expect a larger quantity of lochia rubra drainage.
  - d. Limit oral intake to ice chips until transfer to a room.
- 9. Choose the correct preoperative teaching before a planned cesarean birth.
  - a. Oral intake will be limited to clear fluids for 12 hours before surgery.
  - b. IV fluids are usually continued for 2 days after birth.
  - c. The woman will be asked to take deep breaths and cough regularly after birth.
  - d. The nurse will help her ambulate to the restroom to urinate 4 hours after birth.

- 10. The best method to prevent hemorrhage after cesarean birth is to:
  - a. Provide regular analgesia to enhance urination.
  - b. Reposition the woman from side to side.
  - c. Observe vital signs for falling blood pressure.
  - d. Assess the uterine fundus regularly for firmness.

## **Developing Insight**

- 1. Observe a cesarean birth, and compare the sequence of events with those of vaginal birth. What are the similarities and differences?
- 2. What measures do you see the nursing staff taking to keep the emphasis on the birth experience rather than on surgery when a woman has a cesarean birth?
- 3. Which is more common in your clinical facility? What is the source of your data for each answer?
  - a. Forceps- or vacuum extraction-assisted birth
  - b. Forceps or vacuum extraction births or cesarean births

## **Case Study**

Linda is a gravida 3, para 2, at 41 weeks of gestation. She is scheduled for oxytocin induction of labor. Her first two pregnancies ended at 39 and 40 weeks, and the babies weighed 3996 g (8 lb, 13 oz) and 4394 g (9 lb, 11 oz). Gestational diabetes has occurred during this and her second pregnancy.

- 1. What is the probable reason for Linda's induction?
- 2. What tests might be performed before her induction?

Linda's initial assessments are normal, and the FHR is reassuring. She is having an occasional light contraction but no regular contractions.

3. How should the nurse set up the oxytocin infusion? What is the rationale for setting up the infusion in this manner?

After 3 hours, Linda's cervix is dilated to 3 cm, effacement is 80%, and the fetal station is -1. Contractions are every 4 to 5 minutes, last 45 seconds, and are of moderate intensity. The FHR is 132 to 148 bpm. The physician decides to perform an amniotomy.

4. What nursing measures are appropriate before and after the amniotomy?
5. Should there be any change in the oxytocin infusion at this time? Why or why not?
Linda's labor progresses, and she is having contractions about every 2 to 3 minutes, of 90 to 100 seconds' duration, and firm. FHR baseline on the monitor averages 130 to 140 bpm, with occasional accelerations to the 150- to 160-bpm range. She is dilated to 7 cm, effacement is $90\%$ , and the fetal station is $-1$ .
6. Should there be any change in her oxytocin infusion at this time? Why or why not?
Despite adequate contractions, Linda's cervical dilation does not progress beyond 7 cm and she will have a cesarean birth.
7. What nursing measures are appropriate for the planned birth?
Linda delivers a 4624-g (10-lb, 3-oz) girl by low transverse cesarean birth.
8. What nursing care is appropriate for Linda while she is in the recovery phase?

## 17 Postpartum Physiologic Adaptations

LEARNING ACTIVITIES	
1. Match each term with its definition (a-h).	
Catabolism	a. Painful intercourse
Dyspareunia	b. Retrogressive changes that return the reproductive organs to their nonpregnancy state
Homans' sign	organs to their nonpregnancy state
Involution	<ul> <li>c. Conversion of living cellular substances to simpler compounds</li> </ul>
Kegel exercises	d. Acronym that helps assess wound healing
Puerperium	e. Delayed return of the uterus to the nonpregnant state
REEDA	
Subinvolution	f. Calf pain that occurs when the foot is dorsiflexed
Submvolution	g. Period from childbirth until the return of the reproductive organs to their nonpregnancy state
	h. Method to increase tone of muscles around the vagina and urinary meatus
<ol> <li>Describe postpartum changes in the:</li> <li>a. Uterine muscle.</li> </ol>	
b. Uterine muscle cells.	
c. Uterine lining.	

3.	Describe the changes in lochia and state when these occur. a.
	b.
	c.
4.	Describe the effect of breastfeeding on: a. Uterine involution.
	b. Sexual intercourse.
5.	What is the significance of bradycardia during the early postpartum period?
6.	How does the leukocyte level change during the early postpartum period? How would a normal leukocyte level for a postpartum woman be interpreted for a nonpregnant woman?
7.	What makes any pregnant or postpartum woman at risk for venous thrombosis? What factors increase this risk?
8.	Explain how a full bladder shortly after birth can lead to excessive postpartum bleeding.

9.	Why are postpartum women at risk for urinary tract infections?
10.	When can women expect their menses to resume if they are breastfeeding? If they are not planning to breastfeed?
11.	Describe the influence of the following hormones on lactation. a. Estrogen
	b. Progesterone
	c. Prolactin
	d. Oxytocin
12.	What nursing measures help suppress lactation and manage the discomfort of breast engorgement?
13.	Describe the proper technique to massage a soft fundus. How should the nurse expel clots? See Procedure 17-1, p 336

14. Complete the following chart for postpartum assessments. See text pp. 335-338.

	Assessment	What to Assess and Expected Findings	Deviations from Normal, Cause, and Nursing Actions
Fundus			
Lochia			
Locina			
Bladder			
Perineum			
Vital signs			
Breasts			
Lower extremities			
Lower extremities			

15.	Write out in simple terms how you would teach a woman about each of the following postpartum comfort measures.  a. Cold packs
	b. Perineal care
	c. Topical medications
	d. How to sit
	e. Analgesics
16.	What teaching should you provide the postpartum woman to prevent constipation?
17.	List signs and symptoms that the postpartum woman should report to her physician or nurse-midwife.
10	
18.	Describe additional nursing assessments and care for the woman who has given birth by cesarean.  a. Respiratory
	b. Abdomen
	c. Intake and output

### **Check Yourself**

- 1. When checking a woman's fundus 24 hours after the cesarean birth of her first baby, the nurse finds her fundus at the level of her umbilicus, firm, and in the midline. The appropriate nursing action related to this assessment is to:
  - a. Document the normal assessment.
  - b. Determine when she last urinated.
  - c. Limit her intake of oral fluids.
  - d. Massage her fundus vigorously.
- 2. A woman who is 18 hours postpartum says she is having "hot flashes" and "sweats all the time." The appropriate nursing response is to:
  - a. Report her signs and symptoms of hypovolemic shock.
  - b. Tell her that her body is getting rid of unneeded fluid.
  - c. Notify her nurse-midwife that she may have an infection.
  - d. Limit her intake of caffeine-containing fluids.
- 3. A woman who is 3 hours postpartum has had difficulty in urinating. She finally urinates 100 mL. The initial nursing action is to:
  - a. Insert an indwelling catheter.
  - b. Have her drink additional fluids.
  - c. Assess the height of her fundus.
  - d. Chart the urination amount.
- 4. When teaching the postpartum woman about peripads, the nurse should tell her that:
  - a. She can change to tampons when the initial perineal soreness goes away.
  - b. Pads having cold packs within them usually hold more lochia than regular pads.
  - c. Blood-soaked pads must be returned in a plastic bag to the hospital after discharge.
  - d. The pads should be applied and removed in a front to back direction.
- 5. A young mother is excited about her first baby. Choose the best teaching to help her obtain adequate rest after discharge.
  - a. Plan to sleep or rest any time the infant sleeps.
  - b. Do all housecleaning while the infant sleeps.
  - c. Cook several meals at once and freeze for later use.
  - d. Tell family and friends not to visit for the first month.
- 6. Choose the best independent nursing action to aid episiotomy healing in the woman who is 24 hours postpartum.
  - a. Apply antibiotic cream to the area three times each day.
  - b. Squirt warm water over the perineum after voiding or stooling.
  - c. Maintain cold packs to the area at all times for the first 3 days.
  - d. Check the leukocyte level daily and report changes.
- 7. The nurse places one hand above the symphysis pubis during uterine massage to:
  - a. Make the massage more comfortable for the woman.
  - b. Increase the effectiveness of the procedure.
  - c. Help prevent the uterus from inverting.
  - d. Help determine the firmness of the uterus.
- 8. A woman who is 4 hours postpartum ambulates to the bathroom and suddenly has a large gush of lochia rubra. The nurse's first action should be to:
  - a. Determine whether the bleeding slows to normal or remains as a large volume.
  - b. Observe vital signs for signs of hypovolemic shock.
  - c. Check to see what her previous lochia flow has been.
  - d. Identify the type of pain relief that was given when she was in labor.
- 9. To help the postpartum woman avoid constipation, the nurse should teach her to:
  - a. Avoid intake of foods such as milk, cheese, or yogurt.
  - b. Take a laxative for the first 3 postpartum days.
  - c. Drink at least 1600 mL of noncaffeinated fluids daily.
  - d. Limit her walking until the episiotomy is fully healed.

- 10. Choose the sign or symptom that the new mother should be taught to report.
  - a. Occasional uterine cramping when the infant nurses
  - b. Oral temperature that is 37.2° C (99° F) in the morning
  - c. Descent of the fundus one fingerbreadth each day
  - d. Reappearance of red lochia after it changes to serous fluid

## **Developing Insight**

- 1. You may note that some postpartum women have a urine output that is greater than their oral fluid intake. Should you be concerned? Why or why not?
- 2. Ask a nurse on the gynecology surgery unit what the usual time is for a woman to first urinate after surgery (if a catheter is not used). How does this time interval compare with when a postpartum woman is expected to first urinate?
- 3. Write a narrative nurse's note to document expected findings for a postpartum woman 12 hours after birth.

## **Case Study**

Nita is a multipara who vaginally delivered twin boys 4 hours ago. One weighed 6 lb and the other weighed 5 lb, 6 oz.

She is admitted to the mother-baby unit after an uneventful recovery. Your initial assessment reveals the following data: temperature, 37.6° C (97.9° F); pulse, 60 beats per minute (bpm); respirations, 20 breaths per minute; blood pressure, 110/70 mm Hg; fundus slightly soft and located to the right of the umbilicus; lochia moderate; midline episiotomy intact with slight edema.
1. What is your interpretation of these data?
2. What is your first intervention? Why? What should you do next?
3. What should you immediately teach Nita?
Nita's vital signs 8 hours after birth are blood pressure, 112/80 mm Hg, temperature, 37.2° C (99° F), pulse, 52 bpm, and respirations, 18 breaths per minute.  4. Are any nursing interventions needed based on these vital signs? What is the rationale for your judgment?
Nita plans to breastfeed her twins. She successfully breastfed her other two children. However, she says, "I want to breastfeed, but I really have a lot of cramping when I nurse. I don't remember having that with the other two children."

Copyright © 2014, 2010, 2006, 2002, 1998, 1994 by Saunders, an imprint of Elsevier Inc.

5. What is the nurse's best response?
6. How should the nurse explain why Nita is having more cramping than with her other two births?
7. What intervention can help this problem?
Nita is worried about constipation because she had the same problem after her previous births and has been constipated during the last months of this pregnancy.  8. What interventions and teaching can help Nita avoid constipation?
Nita will receive Rho(D) immune globulin (RhoGAM), rubella vaccine, and a diphtheria, tetanus, pertussis (Tdap) vaccine before discharge.  9. Under what circumstances are these drugs given?
10. What precautions should the nurse teach Nita? Why?
On a clinic visit 3 days postpartum, the nurse assesses Nita's fundus as firm, midline, and 1 cm below the umbilicus.

11. Are these assessments normal? Why or why not? If they are not normal, is there an explanation?
12. What kind of lochia should the nurse expect Nita to have at this time?
Nita's episiotomy is slightly reddened along the suture line; the edges are closely approximated, and there is no edema bruising, or drainage.
13. Do these data support the supposition that the episiotomy is healing properly? Why or why not? What nursing action are appropriate?

# 18 Postpartum Psychosocial Adaptations

LEARN	IING ACTIVITIES	
1. Mate	ch each term with its definition (a-f).	
	Attachment	a. Position that facilitates eye-to-eye contact between parent and newborn
	Bonding En face	b. Intense fascination between father and newborn
	Engrossment	c. Initial characteristic touch of mother with her newborn
	Entrainment	d. Development of an emotional tie to the infant
	Fingertipping	e. Long-term development of affection between the infant and significant other
		f. Movement of the newborn in rhythm with adul speech
	cribe the processes of bonding and attachment. Note the sonding	imilarities and differences in these processes.
b. A	attachment	
3. Desc	cribe the progression of maternal touch.	
4. Desc	cribe the progression of maternal verbal behaviors.	

5. Complete the following table by describing maternal behaviors during the postpartum period. How can nurses help mothers meet their needs in each phase? See text pp. 353-354.

Phase	Maternal Behaviors	Nursing Considerations
Taking in		
Taking hold		
Letting go		
Anticipatory stage		
Formal stage		
Informal stage		
Personal stage		
Appreciating the body		
Settling in		
Becoming a new family		

6. Describe postpartum blues. What is the best response to the blues?

b. Formalc. Informald. Personal

7.	How can the nurse help the new father adapt to his role?
8.	Describe possible responses of toddlers to a new baby. How can parents help these toddlers?
9.	How should the nurse respond to the parents who are disappointed about the sex of their newborn?
10.	What nursing measures can help the mother of twins attach to her babies?
11.	New parents may not recognize signals from the infant that he or she has had enough stimulation and now needs to rest. What signals should the nurse teach parents to recognize?
1.	eck Yourself Twelve hours after birth, a mother lies in bed resting. Although she has only one more day in the hospital, she does not ask about her baby or provide any care. What is the probable reason for her behavior?  a. She is still in the taking-in phase of maternal adaptation.  b. She shows behaviors that may lead to postpartum depression.  c. She is still affected by medications given during labor.  d. She may be dissatisfied with some aspect of the newborn.
	Which stage of maternal role attainment is focused on getting acquainted with the infant's individual personality? a. Anticipatory

- 3. A recent immigrant to this country seems reluctant to care for her infant. She keeps the infant in the crib most of the time and asks the nurse to feed the baby. She stays in bed and seems not to want to get up to ambulate. What is a likely interpretation of this behavior?
  - a. This was an unwanted pregnancy and the mother is not bonding with the infant.
  - b. The woman has severe postpartum depression and needs psychiatric care.
  - c. In her culture, new mothers should rest and have others care for the infant.
  - d. The woman comes from an abusive home situation.
- 4. A new father is reluctant to spoil his newborn by picking her up when she cries. The best nursing response is to:
  - a. Teach him that she will eventually stop crying if he waits.
  - b. Take the baby to the nursery to allow the parents to rest.
  - c. Pick the baby up and rock her until she sleeps again.
  - d. Tell the father that the baby cries to communicate a need.
- 5. A newborn is in the crib in his mother's room. The teenage mother is watching TV. When the nurse notes that the baby is awake and quiet, the best nursing action is to:
  - a. Pick the baby up and point out his alert behavior to the mother.
  - b. Tell the mother to pick up her baby and talk to him while he is awake.
  - c. Focus care on the mother, rather than the infant, so that the mother can recuperate.
  - d. Encourage the mother to feed the infant before he begins crying.
- 6. The nurse can encourage the parents to care for their infant by:
  - a. Staying out of the room for as long as possible.
  - b. Having the grandmother nearby as a backup.
  - c. Giving positive feedback when they provide care.
  - d. Correcting their performance whenever they make a mistake.

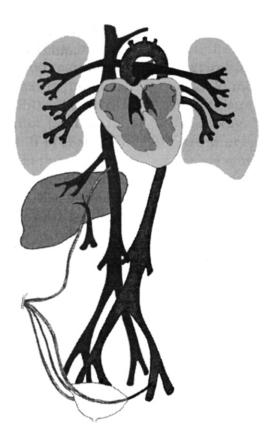
## **Developing Insight**

- 1. If you are a parent, did you or your partner experience separation grief when it was necessary to return to work after childbirth? How did you cope with it?
- 2. During clinical practice, observe the reactions of siblings to a new infant. What steps do you see parents take to reassure the older child that he or she is still loved?
- 3. What cultural practices related to childbirth do you see in your clinical setting? Does the nursing staff support these? Discuss specific cultural practices with new parents of a different culture from your own.
- 4. Attend a postpartum clinic or class. Ask the parents attending the class what has been different (or more difficult) than they expected about the postpartum period.
- 5. Ask family members or friends about their experiences with postpartum blues. What was helpful and not helpful in assisting them during this time?

## Normal Newborn: Processes of Adaptation

LE	EARNING ACTIVITIES						
1.	Match each term with its definition (a-g).						
	Asphyxia	a.	Slippery substance that reduces surface tension in lung alveoli				
	Brown fat	b.	Permanent neurologic damage from bilirubin				
	Jaundice	c.	Production of heat by the use of specialized fat				
	Neutral thermal environment	d.	d. Tissue designed for newborn heat production				
		e.	Bilirubin staining of the skin and sclerae				
	Surfactant	f.	Low blood oxygen and high blood and tissue carbon dioxide levels				
		g.	Surroundings in which the infant can maintain a stable temperature with minimal oxygen consumption and a low metabolic rate				
2.	Explain how each factor helps the newborn initiate respiratio a. Chemical	ns.					
	b. Mechanical						
	c. Thermal						
	d. Sensory						
3.	Why is adequate functional residual capacity in the lungs imp	port	ant?				

4. On the drawing below, circle the fetal circulatory structures that change after birth and note how each changes. Write the factors that cause each to change. See pp. 370-371.



5.	Number the	following	events i	n the	correct	order	of o	ccurrence

- \_\_\_ a. Increased blood oxygen level
- \_\_\_ b. Respirations initiated
- \_\_\_ c. Fibrosis of the ductus venosus
- \_\_\_ d. Increased pressure in the left side of the heart
- \_\_\_ e. Increased blood carbon dioxide level
- \_\_\_ f. Surfactant action keeping alveoli open
- \_\_\_ g. Foramen ovale closes
- \_\_\_ h. Ductus arteriosus constricts
- 6. List characteristics that predispose newborns to heat loss.

7.	Describe each method whereby the newborn can lose heat. Which can also be methods of heat gain'?
8.	How does brown fat help the newborn maintain body temperature? Under what circumstances can newborns have inadequate brown fat, and why?
9.	Explain the relationship among oxygenation, body temperature, glucose stores, and bilirubin levels in the newborn.
10.	Compare the normal values for fetal and adult erythrocyte, hemoglobin, and hematocrit levels.
11.	How would you explain the prophylactic neonatal vitamin K injection to new parents?
12.	Describe each newborn stool as you would explain it to a new parent. When should parents expect the first meconium stool? What differences in stools should parents expect if their infant is breastfed versus formula fed? See text p. 376. a. Meconium stools
	b. Transitional stools
	c. Milk stools

13.	What glucose level on a screening test requires further follow-up?
14.	Which infants are at risk for hypoglycemia? Why?
15.	Describe how each of the following factors can contribute to high newborn bilirubin levels. Which may be correctable with nursing interventions?  a. Red blood cell quantity and life span
	b. Liver immaturity
	c. Intestinal factors
	d. Time of first feeding, frequency of feeding
	e. Birth trauma
	f. Cold stress or asphyxia
16.	When does jaundice become nonphysiologic rather than physiologic?

17.	How does each of these problems result in jaundice? What is the usual treatment for each?  a. Poor intake
	b. True breast milk jaundice
18.	Describe water distribution percentages in the newborn.  a. Total body water
	b. Extracellular water
19.	What limitations does the newborn have in terms of: a. Handling excess fluid?
	b. Compensating for inadequate fluid?
20.	How much fluid does a 2-day-old newborn weighing 3402 g (7.5 lb) need each day?
21.	What factors make the newborn vulnerable to infection that might not be a problem for an older infant or child?
22.	From which pathogens does each type of antibody protect the newborn? Which are received from the mother? a. IgG
	b. IgM
	c. IgA

23.	a.
	b.
24.	Describe the six behavioral states seen in the newborn. See text p. 381. a.
	b.
	c.
	d.
	e.
	f.

- 1. A newborn has a hemoglobin level of 24 g/dL and a hematocrit of 74%. The nurse should anticipate:
  - a. Temperature instability.
  - b. High calcium levels.
  - c. Delayed breastfeeding.
  - d. Greater than normal jaundice.
- 2. Becoming cold can lead to respiratory distress primarily because the infant:
  - a. May need more oxygen than he or she can supply to generate heat.
  - b. Breathes more slowly and shallowly when hypothermic.
  - c. Reopens fetal shunts when the body temperature reaches 36.1° C (97° F).
  - d. Cannot supply enough glucose to provide fuel for respirations.
- 3. The primary purpose of a surfactant is to:
  - a. Maintain normal blood glucose levels.
  - b. Keep lung alveoli partly open between breaths.
  - c. Inhibit excess erythrocyte production.
  - d. Stimulate passage of the first meconium stool.

- 4. The foramen ovale closes because the:
  - a. Arterial pressures in the lungs are higher than in the body.
  - b. Presence of slight hypoxia and acidosis causes constriction.
  - c. Blood flow through it is redirected through the liver.
  - d. Pressure in the left atrium is higher than in the right.
- 5. Brown fat is used to:
  - a. Maintain temperature.
  - b. Facilitate digestion.
  - c. Metabolize glucose.
  - d. Conjugate bilirubin.
- 6. The infant of a diabetic mother is prone to hypoglycemia because:
  - a. Liver conversion of glycogen to glucose is sluggish.
  - b. Excess subcutaneous fat interferes with the use of insulin.
  - c. High insulin production rapidly metabolizes glucose.
  - d. Vulnerability to infections increases metabolic stress.
- 7. The primary difference between physiologic and nonphysiologic jaundice is the:
  - a. Number of fetal erythrocytes that are broken down.
  - b. Type of feeding method chosen by the mother.
  - c. Location of the yellow areas on the newborn's skin.
  - d. Time of onset and rate of rise in bilirubin levels.
- 8. The nurse can help prevent many cases of jaundice in the breastfed infant by:
  - a. Giving the infant extra water between each nursing session.
  - b. Teaching the mother the importance of frequent and adequate nursing.
  - c. Placing the infant under phototherapy lights prophylactically.
  - d. Advising the mother about suitable formulas to use if jaundice occurs.
- 9. Signs of infection in the newborn are often subtle because:
  - a. Body temperature rises slowly in response to pathogens.
  - b. Passive antibodies from the mother fight infection early.
  - c. Immunoglobulins mask early signs of infection.
  - d. Leukocyte response and inflammatory signs are immature.
- 10. A hungry infant is crying vigorously. The best initial intervention is to:
  - a. Immediately give formula until the infant is satisfied.
  - b. Place the infant in a quiet dark area, wrapped tightly.
  - c. Console the infant before the mother tries to feed it.
  - d. Instruct parents to engage the infant in eye-to-eye contact.

- 1. During clinical practice, note the steps taken to conserve the newborn's body heat. Identify which method of heat loss that each is designed to interrupt.
- 2. Use a medical dictionary or laboratory manual to distinguish between indirect and direct bilirubin tests. How would each help identify possible causes of jaundice in the newborn?
- 3. What is the protocol for neonatal blood glucose screening at your clinical facility?

# 20 Assessment of the Normal Newborn

LE	EARNING ACTIVITIES	
1.	Match each term with its definition (a-h).	
	Acrocyanosis	a. Grating sensation during palpation
	Brick dust stain	b. "Crossed" eyes
	Choanal atresia	c. Bluish color of the hands and feet
	Crepitus	d. Sunken appearance
	Chordee	e. Scrotal skin creases
	Rugae	f. Pinkish color on a wet diaper
	Scaphoid	g. Ventral curvature of the penis
	Strabismus	h. Abnormality of the nasal septum causing obstruction
2.	The three immediate newborn assessments after birth are for: a.	
	b.	
	c.	

3. Complete the following table. See pp. 387-388.

Head Variation	Cause(s)	Characteristic Features	Parent Teaching
Molding			
Caput succedaneum			
Cephalohematoma			

4	T 1 .	. 1	*1.1		C 1	. 1	
4.	Explain	the	possible	significance	of each	neonatal	assessment.

- a. Two-vessel umbilical cord
- b. Simian crease or line
- c. Unequal gluteal creases
- d. Hair tuft on lower spine
- e. Ears below the level of the outer canthi of the eyes
- f. Drooping of one side of the mouth
- 5. Complete the following table on newborn measurements. See text pp. 390-391.

Measurement	Average for Full-Term Infant	Possible Causes for Deviations
Weight		
Length		
Head circumference		
Chest circumference		

6.	List the normal ranges for term neonatal vital signs. Describe the correct assessment technique for each. See text pp. 383-386 and Procedure 20-1, p. 384.  a. Pulse rate
	b. Respiratory rate
	c. Blood pressure
	d. Axillary temperature
7.	Why should the nurse avoid taking a rectal temperature on newborns?
8.	List at least five signs that suggest neonatal respiratory distress.
9.	List signs that suggest neonatal hypoglycemia.
10.	Describe normal assessments of full-term genitalia.  a. Female
	b. Male

<ol> <li>State the possible significance of each skin variance. Note whether any special care is needed a. Ruddiness</li> </ol>		
b. Green-tinged discoloration of skin and vernix		
c. Red blotchy areas with white or yellow papules in center		
d. Bluish-gray marks over the sacral area		
e. Flat pink to dark reddish-purple area that does not blanch with pressure		
f. Red, raised, rough lesion on the head		
g. Light brown spots		
12. What facial marks may be present if the infant had a nuchal cord?		

#### Matching

Listed are conditions that may be found when the newborn is assessed. Match the condition with the part(s) of the body where it would be observed. Note if it is found only in males or only in females. Star those that are abnormal variations.

1 Candid	liasis	a.	Head
2 Pseudo	omenstruation	b.	Mouth
3 Jaundio	ce	c.	Skin
4 Engorg	gement	d.	Genitalia
5 Choana	al atresia	e.	Spine
6 Cephal	ohematoma	f.	Ear
7 Syndac	etyly	g.	Eye
8 Preauri	cular sinus	h.	Nose
9 Hydrod	cele	i.	Breast
10 Subcor	njunctival hemorrhage	j.	Hands and feet
11 Caput	succedaneum	k.	Hip
12 Lanuge	)		
13 Epsteir	n's pearls		
14 Hymen	nal tag		
15 Polyda	ctyly		
16 Develo	pmental dysplasia		
17 Spina t	oifida		
18 Catarao	et		
19 Hyposp	padias		
20 Vernix	caseosa		

- 1. An infant weighing 4394 g (9 lb, 11 oz) was born vaginally. The labor nurse reports that there was shoulder dystocia at birth but that Appar scores were 8 at 1 minute and 9 at 5 minutes. The nurse should do a focus assessment for:
  - a. Hip dysplasia.
  - b. Head molding.
  - c. Clavicle fracture.
  - d. Cephalohematoma.

- 2. The nurse notes that the infant's feet are turned inward. The appropriate initial nursing action is to:
  - a. Apply a splint or harness to the feet and lower legs.
  - b. Notify the pediatrician or nurse-practitioner immediately.
  - c. Explain to the parents that this can be corrected with surgery.
  - d. Determine whether the feet can be moved to a normal position.
- 3. While performing an admission assessment on a term newborn, the nurse notes poor muscle tone and slight jitteriness. There are no other findings. The appropriate nursing action is to:
  - a. Assess the infant's blood glucose level.
  - b. Wrap the infant tightly in blankets.
  - c. Check the chart for narcotics given in labor.
  - d. Give supplemental oxygen by face mask.
- 4. When assessing a 2-day-old newborn, the nurse notes that the infant's skin color is yellowish to the level of the umbilicus. The most important action is to:
  - a. Teach the mother to nurse the infant at least every 2 to 3 hours.
  - b. Explain that jaundice is common and will resolve without treatment.
  - c. Ask the mother whether she has been feeding the infant supplemental formula.
  - d. Notify the pediatrician or nurse-practitioner of the early intense jaundice.
- 5. Choose the nursing observation that is most important if the nurse notes a two-vessel umbilical cord.
  - a. Urine output
  - b. Onset of jaundice
  - c. Respiratory rate
  - d. Heart rhythm
- 6. An infant's gestational age assessment reveals that she is SGA. This means that:
  - a. She was born before 37 completed weeks of gestation.
  - b. Her weight falls between the 10th and 90th percentiles.
  - c. She has a low birth weight in relation to her length.
  - d. Her size is smaller than expected for her gestation.
- 7. When weighing an infant, the nurse places a covering on the scale tray to:
  - a. Avoid causing multiple Moro reflexes when weighing.
  - b. Ensure that conductive heat loss from the infant is minimal.
  - c. Compensate for negative weight balance to ensure correct weight.
  - d. Avoid contaminating the scale with body substances.
- 8. When performing an admission assessment on a term newborn, the nurse notes that the lung sounds are slightly moist. The skin color is pink except for acrocyanosis. Pulse is 156 beats per minute (bpm) and respirations are 55 breaths per minute and unlabored. The appropriate nursing action is to:
  - a. Notify the pediatrician of the abnormal lung sounds.
  - b. Continue to observe the infant's respiratory status.
  - c. Recheck the high respiratory and pulse rates in 30 minutes.
  - d. Keep the infant in the newborn nursery until stable.
- 9. To elicit the Babinski reflex, the nurse should:
  - a. Place a finger at the base of the infant's toes and press gently.
  - b. Begin at the middle toe and stroke down the center of the foot.
  - c. Stroke the lateral sole from the heel up and across the ball of the foot.
  - d. Stroke across the dorsal aspect of the toes to the center of the foot.
- 10. The best location for an infant's glucose determination is the:
  - a. Great toe of either foot.
  - b. Nondominant heel.
  - c. Midline of the heel.
  - d. Lateral surface of the heel.

- 1. Find infants whose gestational age assessments were large for gestational age (LGA) or small for gestational age (SGA). Look at the mothers' charts to determine possible causes. Check the infants' charts to identify nursing assessments and care that were different (or more in depth) for these infants during the early hours after birth. Did any problems develop related to their being LGA or SGA?
- 2. Perform a gestational age assessment on an infant. Ask a classmate to assess the infant separately. Compare your scores and discuss the reasons for any differences. Do the same with a staff nurse. Be careful not to stress the infant.
- 3. Identify different periods of reactivity in infants. Note the response of mothers to the different periods. Determine the mothers' understanding of each period of reactivity and teach them as needed.
- 4. Identify habituation and self-consoling activities in infants. Determine which stimuli caused the habituation.

#### **Case Study**

You are admitting a newborn and performing a gestational age assessment. The infant weighs 3 kg (6 lb, 10 oz), her length is 48.25 cm (19 in), and her head circumference is 33 cm (13 in). You obtain this information on the assessment: fully flexed position; 0-degree wrist angle; 90- to 100-degree angle on arm recoil; 90-degree popliteal angle; elbow reaches sternum when extending arm across the chest; lower leg at 90-degree angle when flexing thigh onto abdomen. Skin is dry and cracking and no blood vessels are visible through the skin. Little lanugo is present. Sole creases cover the entire foot. Areola is 4 mm and ear cartilage is firm. Clitoris and labia minora are completely covered by the labia majora.

A	reola is 4 mm and ear cartilage is firm. Clitoris and labla minora are completely covered by the labla majora.
1.	Using Figure 20-19, circle the previous information on the neuromuscular and physical maturity scale. What is you total score for both?
2.	Determine the approximate weeks of gestation.
3.	The infant develops shaking of the hands. How can the nurse tell if the infant is demonstrating tremors or seizures?
4.	The nurse performs a blood glucose level determination according to agency protocol. The results are 42 mg/dL. Wha should the nurse do?

### 21 Care of the Normal Newborn

#### **COMMON CONCERNS OF STUDENTS TEACHING PARENTS**

Students without newborn experience often worry about their ability to teach new parents. Concerns include lack of experience, fear of giving inaccurate information, and dealing with experienced mothers. However, there are many methods for increasing knowledge and confidence to make parent teaching one of the most enjoyable aspects of nursing.

#### **Resources**

Take advantage of available resources for increasing your knowledge of infant care. In addition to reading nursing textbooks, visit college and hospital libraries for journal articles about newborn nursing care. Parent education materials available on the maternity unit or on the Internet provide quick, easy to read information.

Seek out resource people who can help. Most nurses enjoy sharing their knowledge. To learn teaching approaches and answers to common parent questions, listen as they work with parents. Talk to the lactation consultant to learn more about breastfeeding. Attend parenting classes about infant care and feeding.

Make use of audiovisual materials for parent education. Watching a DVD with parents helps the student and parents learn and provides a starting place for clarifying parent questions.

#### **Repetitive Teaching**

Students have the opportunity to repeat teaching because all parents need the same basic information. Material that is at first new quickly becomes familiar with repeat practice. Students soon become polished and develop creative new ways to present information.

#### **Experienced Mothers**

What does one teach the mother having her second (or eighth) baby? Begin by assessing the mother's knowledge. If her youngest child is older than 1 or 2 years, she has probably forgotten some of the details of infant care. Briefly review the material that is routinely given to first-time mothers to discover any gaps in the experienced mother's knowledge. For example, the mother of girls may need information about care of the penis if she has a boy. Some mothers may not know that the recommended position for sleeping infants is supine and that this helps prevent sudden infant death syndrome (SIDS).

As you teach, acknowledge the mother's past experience. For example, you might say, "I'm sure you know much of this information, but let's check this list to see whether anything has changed or you think of any questions." Insert phrases such as, "As you remember . . . " or "And you probably know about . . . " This recognizes the mother's knowledge, but allows her to refresh her memory.

Some mothers hesitate to ask about topics that they think the nurse might expect them to know. Reviewing all material allows the mother to ask questions without feeling foolish. Providing an environment that is warm and accepting helps her feel that it is safe to ask questions. Ask the mother about her opinions and the problems she had in the past. For example, "What is the hardest part about taking care of a new baby, in your experience?" Not only does this provide an opportunity for discussion, but you may also learn from the mother's experience!

Sometimes the mother is more concerned about her other children than about the new baby. She may wonder how they will feel about the newborn and how she can meet the needs of each child when she is so tired. Use therapeutic communication techniques to act as a sounding board as she sorts out priorities and makes plans.

#### **Experienced Nurse-Parents**

Nursing students who are parents may rely on personal experience in parent teaching. However, personal experiences should seldom be shared with clients. Clients want to talk about their own situation and may not believe that the nurse's experiences apply. In addition, information about infant care changes. Nurses who rely on their own parenting experiences can pass along incorrect information or information that conflicts with that taught by the birth center.

LI	EΑ	RN	IING	ACT	IVITIES

1.	The correct order for suctioning an infant's airway with the bulb syringe is to suction the			
	first and the	second. Why?		
2.	Why is it particularly important that the infant's head be dried promptly?			
3.	What added assessments and interventions should the nurse perform if an infa	nt has a subnormal temperature?		
4.	What type of heat loss can occur in each situation? a. Placing the newborn on a cold, unpadded surface			
	b. Using a cold stethoscope to listen to breath sounds			
	c. Placing the infant's crib by a window on a snowy day			
	d. Partially drying the infant's hair after the bath			
	e. Placing the infant's crib near an air conditioner vent			
	f. Forgetting to turn the radiant warmer on before placing the infant under it			
5.	A newborn who is large for gestational age (LGA) has a low blood glucose lever more glucose screenings until the level is stable. Explain in simple terms, as yet for feeding the newborn promptly and for repeat screenings. See text pp. 419-	ou would explain to parents, the reason		

6.	Explain to parents why it is important for their jaundiced infant to eat frequently and adequately.
7.	What should the nurse teach new parents about infants? a. Holding the baby for burping
	b. Urination
	c. Stools
8.	What are the three primary nursing observations after circumcision?
9.	What circumcision problems should parents be taught to report?
10.	List signs that suggest infection at the umbilical cord. What measures can prevent cord infection?
11.	What is the primary method of identifying the newborn and mother (or other support person)?
12.	What are some examples of suspicious behavior in a visitor that should cause the nurse to think about the possibility of abduction?

13.	List five general signs of newborn infection.
	a.
	b.
	c.
	d.
	e.
14.	Explain why these medications are typically given to newborns. Which is required by state law?
	a. Vitamin K
	b. Erythromycin eye ointment
	c. Hepatitis B immunization
15.	Do infants of mothers with hepatitis B need any additional medication? Why?

- 1. An infant's axillary temperature is 35.9° C (96.6° F). The priority nursing action is to:
  - a. Recheck the infant's temperature rectally.
  - b. Have the mother breastfeed the infant.
  - c. Place the infant in a radiant warmer.
  - d. Chart the normal axillary temperature.
- 2. To care for the uncircumcised penis, parents should be taught to:
  - a. Retract the foreskin with each diaper change.
  - b. Wash under the foreskin as far as it will retract when the child is older.
  - c. Use an emollient cream to hasten foreskin separation.
  - d. Avoid putting soap on the foreskin before separation.

- 3. A nursing student has been caring for a woman and her newborn all morning. The student takes the infant to the nursery for screening tests before discharge. When the infant is returned to the mother, the correct procedure is to:
  - a. Have the mother read her printed band number, and verify that it matches the infant's band number.
  - b. Ask the mother to state her name and the name of her infant,
  - c. Call out the mother's full name before leaving the infant with her,
  - d. Explain the screening tests and give the infant to the mother,
- 4. The correct site for injection of hepatitis B immunization for a newborn is the:
  - a. Subcutaneous tissue of the thigh.
  - b. Dorsogluteal muscle.
  - c. Deltoid muscle.
  - d. Vastus lateralis muscle.
- 5. A new mother should be taught to support her baby's head when holding the infant because:
  - a. Doing so will promote better eye contact and bonding.
  - b. The baby's muscles are too weak to support his or her heavy head.
  - c. It allows better guidance of the head toward the breast.
  - d. Less regurgitation of gastric contents will occur.
- 6. A new mother anxiously summons the nurse to her room because the baby has sneezed twice. A brief assessment shows nothing unusual. The appropriate teaching is that:
  - a. This may indicate overstimulation, and the infant may need a quiet time.
  - b. Multiple sneezes are characteristic of the second period of reactivity.
  - c. The baby may be developing a cold, so the pediatrician will be notified.
  - d. Sneezing may indicate sensitivity to the drugs given to the mother during labor.
- 7. Choose the normal circumcision assessment.
  - a. Plastibell positioned well down the shaft of the penis
  - b. Oozing of blood from the site after a Gomco circumcision
  - c. Delay in urination for 12 to 16 hours after the procedure
  - d. Development of a dry yellow crust on the circumcision site
- 8. Choose the correct parent teaching about cord care.
  - a. Fold the diaper below the cord to speed drying.
  - b. Expect the cord to detach in no more than 7 days.
  - c. Scrub the area with soap each day.
  - d. Skin near the cord site may be red until it detaches.
- 9. The nurse should teach the parents to position the infant's hospital crib:
  - a. Next to the windows to be exposed to the sun.
  - b. Near the mother's bed, on the side opposite the door.
  - c. At the foot of the bed so the mother can get out of bed easily.
  - d. Near the door of the bathroom, next to the sink.
- 10. The nurse notes an infant sleeping on her or his back in the crib in the mother's room. The nurse should:
  - a. Turn the infant to the side to avoid aspiration from regurgitation.
  - b. Suggest that the mother hold the infant to enhance bonding.
  - c. Commend the mother for positioning the infant correctly.
  - d. Explain the importance of the prone position for sleep.

- 1. Newborn circumcision is a controversial topic. Consider common reasons for having the procedure performed on a newborn and refute each. Do the same for reasons against having circumcision performed.
- 2. Which screening tests are routinely performed at your clinical facility? What information is given to parents about testing?
- 3. What is the policy in your facility for infants with risk factors for or signs of hypoglycemia?
- 4. What security measures are used at your clinical facility to prevent infant abduction? Ask several parents who have previously been taught security measures to restate these measures. How well do they recall them?

### 22 Infant Feeding

LE	LEARNING ACTIVITIES		
1.	Match each term with its definition (a-e).		
	Colostrum	a. Higher fat milk	
	Foremilk	b. Precedes true milk	
	Hindmilk	c. Breast inflammation	
	Mastitis	d. Allows milk to let down	
	Milk ejection reflex	e. Thirst-quenching milk	
2.	a. Determine the number of calories per day (cal/day) neede breastfed and by the same infant if formula-fed.	d by a 3-day-old infant weighing 3628 g (8 lb) who is	
	b. Calculate the number of ounces of breast milk or formula	(each with 20 cal/ounce) that the infant needs daily.	
3.	Describe changes in the composition and appearance of color a. Colostrum	trum, transitional milk, and mature milk.	
	b. Transitional milk		
	c. Mature milk		

4. Determine what advantages the breastfed infant receives that the formula-fed infant does not receive regarding the following components. See text pp. 437-438.

Component	Quantity and Advantages
Carbohydrates	
Fats	
Vitamins	
Minerals	
Enzymes	

5. List components in breast milk that help prevent infant infections and describe the purpose of those components.

6. Describe the purposes of prolactin and oxytocin in breastfeeding. What can enhance or interfere with their secretion?

a. Prolactin

b. Oxytocin

7. What care can help the mother who has flat or inverted nipples? Are any precautions needed?

8.	a. Soft
	b. Filling
	c. Engorged
9.	Describe each of these hand positions for breastfeeding. a. Palmar or C position
	b. Scissors or V position
10.	Describe useful techniques to teach the mother if the infant seems to have trouble breathing while nursing
11.	Describe differences between nutritive and non-nutritive suckling. How does infant swallowing sound?  a. Nutritive
	b. Non-nutritive
	c. Swallowing
12.	What should the mother be taught about burping the infant? a. When to burp
	b. Removing the infant from breast

13.	How can you tell whether the infant needs more of the areola in the mouth? How much areola should be inside
14.	How does frequent breastfeeding help resolve jaundice?
15.	List methods to prevent and treat engorgement.  a. Prevention
	b. Treatment
16.	In which maternal conditions is breastfeeding not advised?
17.	What should the mother be taught about the storage of breast milk? a. Containers
	b. Length of time to be stored in refrigerator and freezer
	c. Thawing frozen milk
18.	How long should a mother breastfeed?

- 19. Describe use and precautions associated with each type of formula. a. Ready to use b. Concentrated liquid c. Powdered 20. Explain what a new mother should be taught about each of these aspects of formula feeding.
- - a. Frequency
  - b. Microwaving formula
  - c. Propping the bottle
  - d. Feeding leftover formula

- 1. A breastfeeding mother is encouraged to nurse her infant 30 minutes after birth. The infant is awake, licks her nipple, and makes occasional suckling efforts, but does not latch on. The mother says, "Maybe I should just bottle-feed him, since he doesn't want to nurse." The best reply should emphasize that:
  - a. Formula feeding is usually much easier than breastfeeding.
  - b. The infant's actions suggest that her nipples may be too firm.
  - c. Breast milk production is stimulated by these early actions.
  - d. She will be unable to establish lactation unless the baby nurses early.
- 2. A new mother wants to nurse her infant only 5 minutes at each breast to avoid sore nipples. Choose the appropriate
  - a. Keeping early feedings short lessens nipple trauma and helps toughen nipples.
  - b. Very short feedings reduce hindmilk and may interfere with the infant's weight gain.
  - c. Limiting time at the breast does not reduce sore nipples but does reduce engorgement.
  - d. Delay in the transition from colostrum to true milk will result from this practice.
- 3. A new mother wants to breastfeed, but plans occasional formula feedings. The nurse should teach her to:
  - a. Avoid using bottles for 3 to 4 weeks to establish her milk supply, if possible.
  - b. Make a clear choice to feed by one method to avoid nipple confusion.
  - c. Limit formula feeding to once each day until her milk supply is well established.
  - d. Alternate formula and nursing to allow the infant to become accustomed to both.

- 4. A woman has had a baby at 29 weeks of gestation. She tells the nurse that she cannot breastfeed because the baby is so small. The nurse should tell her that:
  - a. She will be able to establish lactation when the baby is strong enough to nurse.
  - b. Special formulas are actually better than breast milk for preterm infants.
  - c. Infections are more likely to occur if the infant takes stored breast milk.
  - d. She can use a breast pump to maintain lactation until nursing is possible.
- 5. A breastfeeding mother is reluctant to take a prescribed analgesic because she does not want to pass it to the baby. The nurse should teach her that:
  - a. Medications prescribed for postpartum discomfort are safe for use in lactation.
  - b. She should feed less often so that she can limit transfer of medication to the baby.
  - c. It is important to avoid all nonessential medications during nursing, including analgesics.
  - d. Formula feeding as long as she needs analgesics may be best for the baby.
- 6. The maximum length of time that formula should be kept in a refrigerator after preparation is:
  - a. 12 hours.
  - b. 24 hours.
  - c. 36 hours.
  - d. 48 hours.
- 7. A new mother is worried because her 2-day-old baby is taking only 0.5 to 1.5 oz of formula at most feedings. The nurse should teach her that:
  - a. Her baby should be taking 3 to 4 oz at each feeding by the next day.
  - b. The amount that the baby is taking at each feeding is normal at this time.
  - c. The baby might take more if she tries using a different formula.
  - d. The nipple may be too firm for the baby to suck easily and should be changed.
- 8. A woman with active herpes asks whether she can breastfeed her infant. The nurse should tell her that:
  - a. She can breastfeed the infant if she does not have any lesions on her breasts.
  - b. She should not breastfeed the infant because the virus can infect the infant.
  - c. She can breastfeed after the infant has received vaccination against herpes.
  - d. The infant has antibodies against herpes and is unlikely to become infected.
- 9. Which is true about breastfeeding?
  - a. Immigrant women are more likely than women born in this country to breastfeed.
  - b. African-American women have the highest rates of breastfeeding.
  - c. Some women do not feed their infants colostrum because they think that it is spoiled.
  - d. American-born women are the most likely to combine breastfeeding and formula feeding.
- 10. For the cross-cradle hold, the mother holds the infant's head:
  - a. At the antecubital space, with the infant's body along her arm and holding the breast with the other hand on the other side.
  - b. In the hand on the side of the breast being used, with the infant's body along her side and holding the breast with the other hand.
  - c. And body close to her, facing the breast, as the mother lies on her side. Pillows help position the mother and infant.
  - d. In the hand opposite from the breast being used, with the infant's body across her lap and holding the breast with the other hand.

- 1. Ask women for whom you care during clinical experience what their reasons were for choosing their method of feeding. Were any of their reasons based on cultural influences?
- 2. Use the LATCH scoring tool to assess breastfeeding mothers and infants for whom you care during clinical.
- 3. Make a teaching plan to help mothers with the following breastfeeding problems.
  - a. Engorgement
  - b. Sore nipples
  - c. Flat or inverted nipples
  - d. Sleepy baby or one who falls asleep soon after nursing begins

- 4. A mother tells you that she does not think she has enough milk for her baby. How can you guide her?
- 5. If your clinical experience includes postpartum clinic or home visits, ask breastfeeding mothers whether they have encountered problems since they were discharged. If they have stopped breastfeeding, why? Have any of the women forgotten information that was taught when they were in the birth center?
- 6. Attend a breastfeeding class or breastfeeding support group to learn what help is available for mothers and what they learn there.

#### **Case Study**

Margaret is breastfeeding for the first time. She seems awkward in handling her baby and says that the baby is not feeding well. The baby cries frequently while Margaret tries to feed her.
1. What is the first nursing action to take in this situation?
2. What additional nursing actions can help Margaret?
After your nursing actions, the infant latches onto the breast and begins suckling vigorously. Margaret begins to relax. She says, "I thought this would be easy, but it isn't." After about 3 minutes, Margaret asks, "Shouldn't I change breasts now? I don't want to have sore nipples."
<ul><li>3. Discuss the following topics with Margaret.</li><li>a. Duration of feeding</li></ul>
h Frequency of feedings

- b. Frequency of feedings
- 4. What should you tell her about caring for her breasts?

Margaret successfully completes her first breastfeeding. She asks, "The baby seemed to suck a lot, but how do I know she is getting enough to eat?"

5. What infant signs or behaviors can you teach Margaret to look for that indicate adequate milk intake?

**LEARNING ACTIVITIES** 

\_\_\_ Triage

### **Home Care of the Infant**

1. Match each term with its definition (a-h).	
Plagiocephaly	a. Determining whether there is a serious problem that needs follow-up
Colic	
Cooing	b. Cradle cap
Extrusion reflex	c. Prickly heat rash
<del></del>	d. Irritable crying for no obvious reason in a healthy

\_\_\_\_ Miliaria infant
\_\_\_\_ Seborrheic dermatitis e. Using the tongue to push out anything that touches it

\_\_\_\_ Sudden infant death syndrome (SIDS) f. Vowel sounds made by the infant

g. Flattening of the head

h. Abrupt and unexplained death of an apparently healthy infant

2. Compare advantages and disadvantages of each type of postdischarge follow-up for mothers and infants. See text pp. 462-465.

Follow-up	Advantages	Disadvantages
Home visits		
Outpatient visits		
Telephone counseling		
Telephone counseling		

3.	What teaching should you give prospective parents about an infant car safety seat for their newborn?  a. Use of the harness
	b. Direction the seat should face
	c. Safest placement
	d. Use of seat belt with car seat
	e. Use in cars with air bags
4.	Suggest at least five things that a parent can do for a crying infant who is dry and fed. See Parents Want to Know, p. 468. a.
	b.
	c.
	d.
	e.
5.	What should the nurse teach parents about abusive heat trauma (also known as shaken baby syndrome)?

6.	What should parents be taught about safety when the infant sleeps?
7.	How can flattening of the back of the head be prevented?
8.	List basic teaching for these parent concerns. a. Stools
	b. Smoking around infant
	c. Trimming nails
	d. Pacifiers
9.	When should infants sleep through the night?
10.	List three aids for diaper rash.

11.	Distinguish between spitting up and vomiting. a. Spitting up
	b. Vomiting
12.	How would you answer a mother who wants to start feeding her 2-month-old infant rice cereal?
13.	Approximately when should parents expect each of these developmental milestones?  a. Head control
	b. Social smile
	c. Cooing
14.	What are the purposes of well-baby check-ups?
15.	When should parents seek immediate medical care for their infant?
16.	What precautions can parents take to reduce the risk of sudden infant death syndrome?

- 1. If a car is equipped with air bags, the newborn's safety seat should always be positioned:
  - a. Forward-facing in the back seat.
  - b. Forward-facing in the front seat.
  - c. Rear-facing in the back seat.
  - d. Rear-facing in the front seat.
- 2. Parents of a 6-week-old infant are afraid to pick him up if he cries because they do not want to spoil him. The appropriate teaching is that:
  - a. Infants this young cannot be spoiled by holding in response to crying.
  - b. They should not worry about crying if he has recently fed well.
  - c. Holding the infant for no more than 15 minutes at a time usually avoids spoiling.
  - d. Not holding him will reduce the stimulation that often causes crying.
- 3. At a home visit 3 days after birth, the nurse notes that the infant is swaddled tightly and the room is very warm. Appropriate parent teaching is that:
  - a. Cold stress will be prevented if the parents continue to dress their baby warmly.
  - b. The infant can be dressed as they would dress, with the addition of a receiving blanket.
  - c. Swaddling the infant tightly in a warm room can decrease the severity of colic.
  - d. Adding a hat and loosening the blankets would be more appropriate dress.
- 4. The best way to cure miliaria is to:
  - a. Apply cream with a zinc oxide base.
  - b. Clean the area with mild soap and water.
  - c. Change the formula to a soy-based one.
  - d. Take measures to cool the infant.
- 5. Which statement is true about colic?
  - a. It generally occurs in the early morning hours.
  - b. It is more common in infants who are fed by formula.
  - c. Infants with colic eat and gain weight appropriately.
  - d. It is almost always caused by parental stress.

- 1. Find out about laws regarding infant and child safety seats and seat belt use in your state. What is done in your birth facility if parents do not have an infant safety seat at the time of discharge?
- 2. Does your clinical facility offer follow-up care, such as warm lines, postpartum clinics, or home visits for new parents? Ask staff members about the effectiveness of these measures.
- 3. How would you teach parents about the importance of immunizations for their infant and child? How should you respond if the parents say that the child does not need immunizations because he or she is never taken to a daycare center?
- 4. Go through your home and identify what changes would be necessary to make it safe for an infant learning to crawl. Use this information when teaching parents to anticipate changes that they will have to make in their homes.

## The Childbearing Family with Special Needs

E	ARNING ACTIVITIES	
	Match each term with its definition (a-e).	
	Abstinence syndrome	a. Interest centered on self rather than on others
	Egocentrism	b. Long-acting drug to substitute for heroin of morphine
	Honeymoon phase	c. Results from withdrawal from certain drugs
	Methadone	d. Drugs such as morphine, heroin, methadone, and
	Opiates	meperidine
		e. Time after a battering incident when the partner i very solicitous of the woman
2.	Explain how pregnancy affects the adolescent's: a. Development of independence.	
	b. Education.	
	c. Employment opportunities.	
3.	What pregnancy risks are higher for adolescents than for adu	its?

4.	What problems are more likely for the children of an adolescent mother?
5.	What can be done to increase the adolescent's likelihood to come for regular prenatal care?
6.	List complications that the mature pregnant woman is more likely to encounter. a. Genetic
	b. Preexisting disorders
	c. Obstetric complications
7.	What problems is the mature mother likely to encounter in terms of: a. Fatigue.
	b. Support of friends or family.
8.	Why do substances taken by the mother tend to have a more pronounced effect on her fetus than on her?

9. Complete the following chart related to fetal and neonatal effects of maternal substance use. See Table 24-2, p 486.

	Fetal Effects	Neonatal Effects
Caffeine		
Tobacco		
Alachal		
Alcohol		
Marijuana		
Cocaine		
Amphetamines and methamphetamines		
Opioids		
Optolus		
Antidepressants		
	I.	1

10.	intense contractions?
11.	List antepartal signs associated with drug abuse. a. Behaviors
	b. Physical appearance
	c. Medical history
	d. Obstetric history
	e. Emotional reaction to pregnancy
12.	What signs might the woman have during the intrapartum period if she has recently ingested these drugs? a. Cocaine
	b. Heroin
13.	What special concerns might parents have if their infant has facial or genital anomalies?
14.	Why is grief an essential aspect of attachment to an infant with an anomaly?

15.	Why is it important that fathers, as well as mothers be supported in the grief aspects of having a baby with an anomaly or of perinatal loss?
16.	Describe the risks from abuse of a pregnant woman and her fetus.  a. Woman
	b. Fetus
17.	Describe each phase of the violence cycle.
	b.
	c.
18.	Every woman should be screened for abuse when receiving health care. What questions should be asked to identify intimate partner violence?
1.	eck Yourself The best way for the nurse to evaluate the quality of a pregnant adolescent's diet is to: a. Ask her, in a nonthreatening manner, how well she eats. b. Assume that it is inadequate and give her advice. c. Ask her to describe what she ate the previous day. d. Have her record everything she eats for 1 week.

- 2. In providing teaching for the pregnant adolescent, the nurse should:
  - a. Provide plenty of written material for her to study at home. b. Not expect her to be interested in learning about pregnancy.
  - c. Teach her in small groups along with other pregnant teens.
  - d. Avoid audiovisual aids because she will not respond to them.

- 3. Correct advice for women who ask about using alcohol during pregnancy is that it is:
  - a. Safest if taken only during the last trimester.
  - b. Best to avoid alcohol during the first 12 weeks.
  - c. Unknown if there is any fetal harm from alcohol use.
  - d. Important to avoid alcohol throughout pregnancy.
- 4. A woman who has been taking methadone during her pregnancy asks for pain medicine during labor. The nurse should:
  - a. Call the physician to obtain an order for a safe pain medication.
  - b. Realize that her methadone is enough to control the pain of labor.
  - c. Expect the physician to order butorphanol (Stadol) for her pain.
  - d. Expect that she will need only a very small dose of medication.
- 5. When first presenting an infant with an anomaly to parents, the nurse should:
  - a. Have the physician initially discuss the causes of the anomaly, if known.
  - b. Point out normal aspects of the infant, as well as showing them the anomaly.
  - c. Wait until the mother has had time to recuperate from the stress of labor.
  - d. Limit their time with the infant the first time they see him or her.
- 6. A woman who had a stillborn infant at 37 weeks of gestation angrily asks the nurse why her physician didn't "take the baby early." The nurse should understand that anger:
  - a. Is unusual when stillbirth occurs at this late gestation.
  - b. Suggests discord between the woman and her partner.
  - c. Should be expected as part of the normal grieving process.
  - d. Reflects intense guilt about her own self-care in pregnancy.
- 7. When preparing a memory packet for parents after a fetal demise, the nurse will include:
  - a. The infant's footprints and a lock of hair.
  - b. A copy of the delivery records.
  - c. A blood sample for DNA testing.
  - d. An explanation of the cause of the demise.
- 8. In caring for a woman who has experienced a perinatal loss, the nurse should:
  - a. Allow her to be alone as much as possible to cope with her loss.
  - b. Acknowledge the loss and ask how the nurse can be of help.
  - c. Provide nursing care without mentioning the loss.
  - d. Help her explore how she might prevent another loss.
- 9. A woman shows injuries that might have been caused by abuse. Which of the following should the nurse do first?
  - a. Call the police and help the woman complete a report.
  - b. Confront the woman and her partner with her suspicions.
  - c. Tell the woman that she should leave her partner immediately.
  - d. Find a way to talk with the woman away from her partner.
- 10. The main goal in caring for victims of intimate partner abuse is to:
  - a. Emphasize that they have the right not to be hurt.
  - b. Help them better identify their role in the family.
  - c. Encourage them to ask their partner about counseling.
  - d. Limit their ability to return to the abusive partner.
- 11. What are the advantages of childbirth in the mature woman over the young woman?
  - a. The woman will have more common sense than a younger mother.
  - b. She will have planned the timing of the pregnancy carefully.
  - c. She will love her infant more than a younger mother.
  - d. She may be financially secure and have more self-confidence.

- 1. If you care for a teenage mother, discuss the involvement of the infant's father and grandmother in infant care. What are the future plans of the young mother (and father, if involved)? Are their plans realistic? Why or why not? Did the girl attend school during her pregnancy, and what are her future plans for education?
- 2. What programs are available in your community for teenage parents, both during pregnancy and after they give birth?
- 3. What does your state require if the mother or the infant shows evidence of drug abuse in toxicology screens?
- 4. Talk with your hospital's emergency department personnel about their experiences with victims of intimate partner abuse. Do they note any differences in abuse when a woman is pregnant?

### 25 Complications of Pregnancy

EARNING ACTIVITIES	
. Match each term with its definition (a-h).	
<ul><li>Cerclage</li><li>Ectopic pregnancy</li><li>HELLP</li><li>K-B test</li></ul>	<ul> <li>a. The embryo or fetus, plus the placenta and membranes</li> <li>b. Material that absorbs water and expands to dilate the cervix</li> <li>c. Erythrocyte fragmentation, hyperbilirubinemia, and thrombocytopenia that may occur in preeclampsia</li> </ul>
Kernicterus Laminaria	d. Implantation of the fertilized ovum outside the uterine cavity
Maceration	e. Encircling the cervix with sutures
Products of conception	f. Bilirubin accumulation within the brain that might cause damage
	g. Degeneration of a fetus retained in the uterus after its death
	h. Identifying presence of fetal erythrocytes into maternal circulation
2. Define the term <i>spontaneous abortion</i> . What is another term	for this occurrence?

3. Complete the following table about types of spontaneous abortions. Refer to text pp. 504-507.

	Clinical Manifestations	Therapeutic Management
Threatened		
Inevitable		

Continued

	Clinical Manifestations	Therapeutic Management
Incomplete		
Complete		
Complete		
Missed		
Recurrent		
Recurrent		

	Recurrent		
4.	Describe altered laboratory test results a. Fibrinogen	that may be seen in disseminated intrav	vascular coagulopathy (DIC).
	b. Platelets		
	c. Prothrombin time (PT)		
	d. Activated partial thromboplastin tim	e (aPTT)	
	e. D-dimer		

5. Write a simply worded response that you might use if a woman expresses the feeling that she did something to cause her spontaneous abortion. Have you or someone close experienced a loss of early pregnancy? List any specific risk factors if you have cared for a woman who has had a spontaneous abortion.

6.	What is the possible significance of sudden pain in the area of the scapula during early pregnancy? What factors increase a woman's risk of an ectopic pregnancy?
7.	What teaching is needed for the woman having methotrexate therapy for an early ectopic pregnancy?
8.	List the typical signs and symptoms of gestational trophoblastic disease. What is another name for this complication?
9.	What is the relationship between gestational trophoblastic disease and cancer? What precautions related to cancer detection are taken before and after evacuation of the abnormal tissue?
10.	List foods that should be emphasized for a woman who has experienced a bleeding complication of pregnancy (at any gestation). How would you explain, simply, the need for these foods? What changes would you make to your suggestions if the woman is a vegetarian or from a group with specific dietary preferences or guidelines?

11. Complete the following chart comparing placenta previa with abruptio placentae. Refer to text, pp. 512-516 and application of nursing process, pp. 516-518.

	Placenta Previa	Abruptio Placentae
Placenta location		
Character of blooding		
Character of bleeding		
Presence of pain		
Uterine activity		
oterme activity		
Diagnosis		

12. List nursing teaching associated with home care when a woman has placenta previa. Also see question 11.

13. What is the relationship between cocaine use and abruptio placentae?

14.	Why is the amount of external bleeding in abruptio placentae not a reliable indicator of the true amount of blood loss?
15.	List early and late signs of hypovolemic shock. a. Early
	b. Late
16.	List nursing measures and their rationales to promote maternal and fetal oxygenation if hemorrhage occurs or is suspected at 37 weeks of gestation.
17.	Describe how generalized vasospasm of preeclampsia affects each organ and how these effects are manifested.  a. Kidneys
	b. Liver
	c. Brain
	d. Lungs
	e. Placenta
18.	What are the classic signs of preeclampsia? What nonspecific sign may occur?

19.	What is the significance of epigastric pain in a woman with preeclampsia?
20.	List signs of magnesium toxicity. When is toxicity more likely to occur?
21.	What is the antidote for magnesium toxicity?
22.	What features distinguish chronic hypertension from hypertension of pregnancy? Can the two types occur at the same time?
23.	What conditions are necessary for a woman to receive Rho(D) immune globulin? What does each mean? a. Rh factor of the woman
	b. Rh factor of the fetus or newborn
	c. Indirect Coombs' test (woman)
	d. Direct Coombs' test (newborn)
24.	How can ABO incompatibility occur?

- 1. Choose the primary distinction between threatened and inevitable abortion.
  - a. Presence of cramping
  - b. Rupture of membranes
  - c. Vaginal bleeding
  - d. Pelvic pressure
- 2. A woman is admitted to the emergency department with a possible ectopic pregnancy. Choose the sign or symptom that should be immediately reported to her physician.
  - a. Low level of beta-hCG (human chorionic gonadotropin)
  - b. Hemoglobin level, 11.5 g/dL; hematocrit level, 34%
  - c. Light vaginal bleeding
  - d. Pulse rate increases from 78 to 112 beats per minute (bpm)
- 3. When caring for a woman who has had gestational trophoblastic tissue evacuated, the clinic nurse's priority intervention is to:
  - a. Reinforce the need to delay a new pregnancy for 1 year.
  - b. Ask the woman whether she has any cramping or bleeding.
  - c. Observe return of her blood pressure to normal.
  - d. Palpate the uterus for return to its normal size.
- 4. The woman who is receiving methotrexate for an ectopic pregnancy should be cautioned to avoid:
  - a. Driving or operating machinery.
  - b. Eating raw vegetables or fruits.
  - c. Using latex condoms for intercourse.
  - d. Taking vitamins with folic acid.
- 5. A woman who is 34 weeks pregnant is admitted with contractions every 2 minutes, lasting 60 seconds, and a high uterine resting tone. She says she had some vaginal bleeding at home, and there is a small amount of blood on her perineal pad. The priority action of the nurse is to:
  - a. Establish whether she is in labor by performing a vaginal examination.
  - b. Ask her whether she has had recent intercourse or a vaginal examination.
  - c. Evaluate the maternal and fetal circulation and oxygenation.
  - d. Determine whether this is the first episode of pain that she has had.
- 6. Nursing teaching for the woman who has hyperemesis gravidarum should include which of the following?
  - a. Adding favorite seasonings to foods while cooking
  - b. Eating simple foods, such as breads and fruits
  - c. Lying down on her right side after eating
  - d. Eating creamed soup with every meal
- 7. The nurse makes the following assessments of a woman who is receiving intravenous magnesium sulfate: fetal heart rate (FHR), 148 to 158 bpm; pulse, 88 bpm; respirations, 9 breaths/min; blood pressure, 158/96 mm Hg. The woman is drowsy. The priority nursing action is to:
  - a. Increase the rate of the magnesium infusion.
  - b. Maintain the magnesium infusion at the current rate.
  - c. Slow the rate of the magnesium infusion.
  - d. Stop the magnesium infusion.
- 8. When providing intrapartum care for the woman with severe preeclampsia, priority nursing care is to:
  - a. Maintain the ordered rate of anticonvulsant medications.
  - b. Promote placental blood flow and prevent maternal injury.
  - c. Give intravenous fluids and observe urine output.
  - d. Reduce maternal blood pressure to the prepregnancy level.

- 9. Clonus indicates which of the following?
  - a. The central nervous system is very irritable.
  - b. Renal blood flow is severely reduced.
  - c. Lungs are filling with interstitial fluid.
  - d. Muscles of the foot are inflamed.
- 10. The feature that distinguishes preeclampsia from eclampsia is the:
  - a. Amount of blood pressure elevation.
  - b. Edema of the face and fingers.
  - c. Presence of 4+ proteinuria.
  - d. Onset of one or more seizures.
- 11. Which woman should receive Rho(D) immune globulin after birth?
  - a. Rh-negative mother, Rh-positive infant, positive direct Coombs' test
  - b. Rh-positive mother, Rh-negative infant, negative direct Coombs' test
  - c. Rh-negative mother, Rh-positive infant, negative direct Coombs' test
  - d. Rh-positive mother, Rh-positive infant, positive direct Coombs' test

- 1. Ask staff nurses at your clinical facility about their experiences with women who have hyperemesis gravidarum. Do you detect any preset beliefs about the disorder among the nurses? What is the usual plan of treatment for a woman with hyperemesis who is in the first trimester?
- 2. Discuss factors that you encounter in your clinical facility that may contribute to a woman's hypertension. If she had no or late prenatal care, would the physician be able to determine whether her hypertension was caused by preeclampsia, or was it chronic hypertension? Why?

#### **Case Study**

Patricia is a 17-year-old gravida 1, para 0 at 34 weeks of gestation, who is visiting her physician for a routine prenatal visit. When weighing Patricia, the nurse finds that she has gained 6 lb in the past 2 weeks.

1.	What is the main objective after this initial assessment?
2.	What is the most important question or problem that must be solved during Patricia's prenatal visit?
3.	What are the nurse's priority assessments? Why?

The nurse obtains a clean-catch urine specimen from Patricia and takes her vital signs (temperature,  $37^{\circ}$  C [98.6° F]; pulse, 82 bpm; respirations, 20 breaths/min; blood pressure, 146/90 mm Hg); the FHR is 144 to 150 bpm. Deep tendon reflexes are normal (2+), and no clonus is present.

4. Y	What testing would you expect to be performed on the urine specimen? Why?
5. Y	What information might the nurse need from previous prenatal visits, and why?
6. <b>V</b>	What questions should the nurse ask Patricia while assessing her?
	ricia's physician diagnoses mild preeclampsia and will initially manage Patricia at home.  What findings would lead the physician to the diagnosis of mild preeclampsia? See also Table 25-2, p. 523.
8. \	Why do you think the physician is recommending home management at this time?
1	What teaching is essential regarding Patricia's home care? Do you think that it is important to include a family member in teaching? Discuss reasons for including others in Patricia's teaching with one or more classmates and list the group's reasons here.

## 26

### **Concurrent Disorders During Pregnancy**

LE	EARNING ACTIVITIES		
1.	Match each term with its definition (a-f).		
	Anemia	a.	Delayed or difficult birth of the fetal shoulders
	Ketosis	b.	Period of major fetal organ development
	Organogenesis	c.	Hemoglobin concentration lower than $10.5$ to $11.0~\text{g/dL}$
	Pica	d	Development of antibodies in response to infection
	Seroconversion	u.	or immunization
	Shoulder dystocia	e.	May be associated with excess acid in blood
		f.	Consumption of nonfood substances
2.	List and explain the four classic signs of diabetes of the type a.	tha	t requires insulin.
	b.		
	c.		
	d.		
3.	How does diabetes alter food metabolism during pregnancy? a. Early pregnancy		
	b. Late pregnancy		

4. Why is maintenance of a normal blood glucose level before and during early pregnancy particularly important?

5.	What are the effects of maternal vascular involvement on the fetus and newborn of a diabetic mother?
6.	Do insulin needs increase, decrease, or remain stable during the following periods? Why? a. First trimester
	b. Second and third trimesters
	c. Labor
	d. Postpartum
7.	When would a physician want a pregnant woman to have an oral glucose tolerance test (OGTT)?
8.	What steps minimize insulin leakage from an injection site?
9.	Why is it recommended that a woman who has hypoglycemia avoid sucrose or unrefined sugar, such as candy, to raise her glucose level to normal?
10.	List early signs and symptoms of congestive heart failure.

11.	Janet is a 26-year-old woman who is 30 weeks pregnant with her first baby. She has rheumatic heart disease. She had to stop working at her desk job at 20 weeks of pregnancy because of persistent fatigue. She has no problems when sitting quietly, but tasks such as making her bed or gathering laundry to wash cause her to have slight chest pain and a rapid heartbeat. She complains that she always feels tired. What class of heart disease do her symptoms suggest? Why?
12.	What anticoagulant is recommended during pregnancy, if needed? Why?
13.	Why are labor and the immediate postpartum period especially dangerous for a woman who has heart disease?
14.	A woman who is 32 weeks pregnant and has class II heart disease visits the antepartum clinic for a routine visit. You find that she has gained 7 lb since her visit 1 week ago. Is her weight gain normal for gestation? What possibilities should you consider?
15.	Why is it important to take adequate folic acid before and during pregnancy?
16.	Why does maternal sickle cell crisis make fetal death more likely?
17.	Describe the signs and symptoms of sickle cell crisis.

18.	List pregnancy-associated risks for the woman who has systemic lupus erythematosus; describe the risk for her fetus/neonate.
19.	Why is drug management of the woman who has a seizure disorder such as epilepsy difficult during pregnancy?
20.	Describe the four stages in the course of human immunodeficiency virus (HIV) infection. If you have cared for anyone with HIV, describe his or her stage and the signs and symptoms that the person displayed.  a.
	b.
	c.
	d.

21. Complete the following table to learn more about viral infections during pregnancy. See text pp. 556, 558-561 to complete this table.

Infection	Maternal Effects	Fetal and Neonatal Effects	Prevention	Treatment
Cytomegalovirus				
D. L. II.				
Rubella				
Varicella zoster				
Herpesviruses				
Parvovirus B19				
Hepatitis B				
Treputitis D				

22.	At	what	point	is a	person	said	to	have	acquired	immuno	deficiency	syndrome	(AIDS)?	
-----	----	------	-------	------	--------	------	----	------	----------	--------	------------	----------	---------	--

23. What drugs are available to benefit people infected with HIV? Which one is recommended for HIV-infected pregnant women to prevent viral transmission to the fetus?

24. What nursing care is appropriate for the HIV-infected pregnant woman? If you have cared for anyone with an HIV infection, describe the nursing care and medical management that the person needed. Include men, nonpregnant women, and/or children in your description(s).

25. Complete the following table to learn more about nonviral infections during pregnancy. See text pp. 562-564.

Infection	Maternal Effects	Fetal and Neonatal Effects	Prevention	Treatment
Toxoplasmosis				
Group B streptococcus				
Tuberculosis				

- 1. The test used to screen for gestational diabetes is the:
  - a. Glycosylated hemoglobin test.
  - b. Glucose challenge test.
  - c. Oral glucose tolerance test.
  - d. Postprandial glucose test.
- 2. The best evaluation for the client's goal of accurate insulin administration is that she will:
  - a. Repeat the steps taught for insulin injection verbally.
  - b. Accurately withdraw, mix, and inject insulin.
  - c. Have normal fasting and postprandial glucose levels.
  - d. State that she understands the teaching given.
- 3. Rheumatic heart disease is usually preceded by which infection?
  - a. Streptococcal pharyngitis
  - b. Primary syphilis
  - c. Pneumococcal pneumonia
  - d. Chlamydial vaginitis
- 4. The primary fetal risk when the mother has any type of anemia is for:
  - a. Neonatal anemia.
  - b. Elevated bilirubin level.
  - c. Limited infection defenses.
  - d. Reduced oxygen delivery.
- 5. Intrapartum nursing care for a woman who has sickle cell disease focuses on:
  - a. Maintaining oxygenation and preventing dehydration.
  - b. Controlling pain and avoiding unnecessary movement.
  - c. Preventing excess exertion and limiting visitors.
  - d. Increasing calorie intake and avoiding internal monitoring.
- 6. When caring for a pregnant woman who has antiphospholipid syndrome, the clinic nurse must especially observe for the development of:
  - a. Urinary tract infections.
  - b. Nausea and vomiting.
  - c. Elevated blood pressure.
  - d. Reduced blood glucose level.
- 7. Reduction in congenital rubella is best accomplished by:
  - a. Avoiding contact with young children when infections are prevalent.
  - b. Taking prophylactic antibiotics during the second half of pregnancy.
  - c. Testing the rubella titer at the first prenatal visit to determine immunity.
  - d. Immunizing susceptible women at least 28 days before they become pregnant.
- 8. The pregnant woman who becomes infected with chickenpox should be taught to report promptly:
  - a. Cough or dyspnea.
  - b. Severe skin itching.
  - c. Joint pain.
  - d. Increased urination.
- 9. Choose the appropriate infant care teaching for a woman who has given birth by cesarean because of active genital herpes.
  - a. Do not breastfeed the infant until all lesions are healed.
  - b. Thoroughly wash your hands before handling the infant.
  - c. Wear a mask when breastfeeding or holding the infant close.
  - d. No special precautions are needed when caring for the infant.

- 10. The correct injection technique for infants of mothers who are known carriers of hepatitis B virus is to:
  - a. Avoid all intramuscular injections until 1 month of age.
  - b. Dilute intramuscular injections with added normal saline.
  - c. Mix all injections that the infant will need in a single syringe.
  - d. Bathe the area where the infant will receive injections.
- 11. For HIV treatment, the pregnant woman should be expected to receive:
  - a. Antibiotics.
  - b. Protease analogues.
  - c. Zidovudine.
  - d. Acyclovir.
- 12. Expected drug treatment for a pregnant woman who has tuberculosis is:
  - a. Acyclovir and zidovudine.
  - b. Ampicillin and gentamicin.
  - c. Cefotaxime, levofloxacin, and vancomycin.
  - d. Isoniazid, pyrazinamide, and rifampin.

- 1. Review charts to determine whether clients had a glucose challenge test and their response to it. What follow-up was done if their blood level was 140 mg/dlL or higher? Is a different glucose level used at your clinical facility?
- 2. Calculate your own calorie allowance if you were pregnant based on the formula stated in the text.
- 3. How are insulin infusions managed in your facility if a pregnant woman cannot eat, such as during labor or surgery?
- 4. Examine your attitudes toward people with HIV. Are you fearful of them? Did you have to confront this fear before entering nursing school? How do you feel about pregnant women who have HIV? Are your feelings for "innocent" victims, such as infants, different from feelings for those who acquired the infection through unsafe sexual practices or intravenous (IV) drug use?

#### **Case Study**

Debra is a 22-year-old gravida 1, para 0, who has had type I (insulin-dependent) diabetes for 6 years. Her last menstrual period was 12 weeks ago. Debra has tested her glucose and injected her insulin morning and evening since she was diagnosed. She has considered an insulin pump but has not pursued its use at this time.

1.	How will Debra's diabetes be affected by her pregnancy?
2.	What changes will she most likely need to make in her diabetes management because she is pregnant?
3.	What routine assessments will be made at each prenatal visit?

4.	What additional tests will Debra need as her pregnancy progresses?
5.	How might Debra's fetus be affected by her diabetes?
6.	What nursing management during labor should be expected?
7.	What newborn problems should the nurse anticipate?
8.	What added care will Debra's infant need?

## 27 Intrapartum Complications

#### **LEARNING ACTIVITIES**

1. Match each term with its definition (a-g).	
Back labor	<ul> <li>Delayed or difficult birth of the shoulders after the head has emerged</li> </ul>
K-B test Premature rupture of the membranes (PROM)	b. Retraction of fetal head against the mother's perineum after it emerges
Preterm premature rupture of the membranes (PPROM)	c. Intense back pain associated with fetal occiput posterior position
Shoulder dystocia	d. Rupture of the membranes before the onset of labor
Tocolytic	e. Rupture of the membranes before the end of week 37
Turtle sign	f. Medication to stop preterm or hypertonic uterine contractions
	g. Identifying presence of fetal erythrocytes in the maternal circulation
2. What are three characteristics of effective uterine activity? a.	
b.	
c.	

3. Complete the following table to compare the characteristics of hypotonic and hypertonic labor dysfunction. See Table 27-1, p. 569 in text.

	Hypotonic Dysfunction	Hypertonic Dysfunction
Contraction characteristics		
Uterine resting tone		
Phase of labor when it is most common		
Fliase of fator when it is most common		
Therapeutic management and nursing care		

4.	Why are nursing measures to manage stress and anxiety important when caring for women with hypotonic or hyper-
	tonic labor dysfunction? List some nursing measures. Give examples of nursing measures you use to help a person
	manage stress and anxiety, whether in the maternity setting or another setting.

- 5. What is the central principle of nursing actions when dysfunctional labor is a result of ineffective maternal pushing?
- 6. Why are upright positions good for women who have ineffective second-stage pushing?

1.	a. Fear of injury
	b. Epidural block analgesia
	c. Exhaustion
8.	Why are upright maternal positions best to relieve persistent occiput posterior positions? List positions that migh be effective, including those other than upright. Have you seen any of these used, including yourself, family membe or friend, or patient cared for in a clinical situation?
9.	List four intrapartum problems that are more likely if a woman has a multifetal pregnancy.
	b.
	c.
	d.
0.	What are the expected average rates for dilation and fetal descent for the following women after the active phase o labor has been reached?  a. Nulliparas
	b. Parous women

11.	List nursing measures for a woman having prolonged labor and for her fetus.  a. Maternal
	b. Fetal
12.	List nursing measures that can be used when a woman has precipitate labor. a. Promoting fetal oxygenation
	b. Promoting maternal comfort
13.	What factors might make a woman think that her membranes have ruptured when they have not?
14.	What care should you plan for a woman whose membranes ruptured at 32 weeks? The fluid was clear, and her vital signs and the fetal heart rate are currently normal. Is there any teaching you should do to help her avoid stimulating preterm labor contractions? See text pp. 577-579.
15.	List side effects that may occur with beta-adrenergic drugs, such as terbutaline.
16.	How do the following drugs stop preterm labor? Give an example of each. a. Prostaglandin synthesis inhibitors
	b. Calcium channel blockers

17.	What are the primary nursing assessments related to each of these drugs used in the treatment of preterm labor? a. Terbutaline
	b. Magnesium sulfate
	c. Indomethacin
	d. Nifedipine
	e. Corticosteroids
18.	What are the three variations of prolapsed cord? a.
	b.
	c.
19.	What are the two objectives if umbilical cord prolapse occurs or is suspected? Why should the nurse avoid handling the prolapsed cord?
20.	Describe three variations of uterine rupture. a.
	b.
	c.

21.	Why is it important that the nurse not push on the uncontracted uterine fundus after birth? What is the correct procedure?
22.	Why can anaphylactoid syndrome result in disseminated intravascular coagulation?
23.	What are the priorities during the initial treatment of a pregnant woman who has had a traumatic injury?

- 1. A woman with an otherwise uncomplicated pregnancy is very frustrated because of hypotonic labor. What nursing measure is most appropriate for her?
  - a. Do not allow any oral intake.
  - b. Start oxytocin at a low rate.
  - c. Offer her a warm shower.
  - d. Reassure her that her problem is common.
- 2. A woman has shoulder dystocia when giving birth. The nurse should expect:
  - a. Immediate forceps delivery.
  - b. Application of suprapubic pressure.
  - c. Oxytocin labor augmentation.
  - d. Turning into a hands and knees position.
- 3. While the woman laboring with a twin pregnancy is in bed, a good position for her is:
  - a. Supine.
  - b. Hands and knees.
  - c. Knee-chest.
  - d. Side-lying.
- 4. Choose the primary nursing measure to promote fetal descent.
  - a. Remind the woman to empty her bladder every 1 to 2 hours.
  - b. Assist fetal head rotation while doing a vaginal examination.
  - c. Have the woman push at least three times with each contraction.
  - d. Promote the intake of glucose-containing fluids during labor.
- 5. An infant weighing 3912 g (8 lb, 10 oz) is born vaginally. Shoulder dystocia occurred at birth. Because of this problem, the nurse should assess the infant for:
  - a. Head swelling that does not extend beyond the skull bone.
  - b. Inward turning of the feet or legs.
  - c. Creaking sensation when the clavicles are palpated.
  - d. Limited abduction of one or both hips.

- 6. A woman is fully dilated, and the fetal station is 0. The fetus is in a right occiput posterior position. She is using Lamaze breathing techniques only. Choose the ideal maternal position for pushing.
  - a. Squatting
  - b. Left side-lying
  - c. Hands and knees
  - d. Semisitting
- 7. A woman is having very rapid labor with her fourth child. Which nursing measure is most appropriate to help her manage pain?
  - a. Offer butorphanol (Stadol) when she reaches 5 cm cervical dilation.
  - b. Keep her in an upright position until full cervical dilation.
  - c. Avoid vaginal examinations during the peak of a contraction.
  - d. Coach her to use breathing techniques with each contraction as it occurs.
- 8. Choose the nursing assessment that most clearly suggests intrauterine infection.
  - a. Fetal heart rate of 145 to 155 beats per minute (bpm)
  - b. Cloudy amniotic fluid
  - c. Maternal temperature of 37.8° C (100° F)
  - d. Increased bloody show
- 9. A woman calls the labor unit and says that she has been having back discomfort all day. She is at 32 weeks of gestation. The nurse should tell the woman that she:
  - a. Is having discomfort that is typical of the third trimester.
  - b. Should come to the hospital if she has increased vaginal drainage.
  - c. Can increase her fluid intake to reduce Braxton Hicks contractions.
  - d. Should come to the hospital for further evaluation.
- 10. A woman is receiving magnesium sulfate to stop preterm labor. In addition to fetal heart rate, the essential nursing assessment related to this drug is:
  - a. Determining intensity and duration of uterine contractions.
  - b. Monitoring hourly vital signs, heart sounds, and lung sounds.
  - c. Validating the presence of fetal movements with contractions.
  - d. Performing vaginal examination for cervical dilation, effacement, and station.
- 11. A few minutes after a woman's membranes rupture during term labor, the fetal heart rate drops from an average of 140 to 150 bpm to 75 to 80 bpm. The priority nursing action is to:
  - a. Contact the physician to report the fetal heart rate.
  - b. Assess for other signs that indicate chorioamnionitis.
  - c. Perform a vaginal examination and palpate for prolapsed cord.
  - d. Insert an indwelling catheter to assess fluid balance.
- 12. A woman calls the labor unit, saying that she has had an abrupt onset of pain between her shoulder blades that is worse when she breathes in. She is scheduled to have a repeat cesarean birth in 1 week. The nurse should:
  - a. Ask her whether she has had a recent upper respiratory infection.
  - b. Explain that the growing fetus reduces space to breathe.
  - c. Have her palpate her uterus for frequent contractions.
  - d. Tell her that she should come to the hospital promptly.
- 13. Choose the nursing assessment that most clearly suggests hypovolemia.
  - a. Urine output of 20 mL/hr
  - b. Fetal heart rate of 155 to 165 bpm
  - c. Blood pressure of 108/84 mm Hg
  - d. Maternal heart rate of 90 to 100 bpm

- 1. During clinical practice, observe and discuss with nurses the measures that they use for women having back labor.
- 2. Practice the positions listed for back labor so that you will be familiar with them during clinical practice.
- 3. If you had to be on bed rest at home for preterm labor, possibly for 6 weeks, what adjustments would you and your family have to make to achieve that recommendation for extended rest? What would be the single, most significant obstacle in adhering to bed rest in your life? What types of quiet activities could you do while restricting common activities?

#### Case Study 1

Ann is admitted at 33 weeks of destation saving that she thinks her "water broke." This is her fourth pregnancy. Two of

her infants were preterm, born at 32 and 27 weeks of gestation, and she has had one elective termination of pregnancy. She has had regular prenatal care since 6 weeks of gestation.
1. What are the most important additional assessments that the nurse should make?
The nurse notes that a small amount of fluid with a strong odor is draining from Ann's vagina. Using a speculum examination to obtain fluid, the pH test turns blue-black on contact with the fluid, and a fern test is positive. Maternal vital signs are as follows: temperature, 37.2° C (99° F); pulse, 86 bpm; respirations, 22 breaths/min; and blood pressure, 132/80 mm Hg. The fetal heart rate is 162 to 170 bpm. Ann occasionally has a contraction lasting 20 to 30 seconds.
2. Which data from these assessments are most relevant?
3. What is the main judgment that you would make from these data? What is the basis for that judgment?
4. Would you perform a vaginal examination at this point? Why or why not?

#### Case Study 2

Shawna is an 18-year-old primigravida admitted to the birth center at 27 weeks of gestation in probable preterm labor. Her membranes are intact. The physician writes the following orders:

- Nothing by mouth (NPO) except ice chips or clear fluids
- Complete blood count
- Catheterized urine for routine analysis and culture and sensitivity
- Intravenous (IV) fluids: Ringer's lactate at 200 mL/hr for 1 hour, then 125 mL/hr
- Routine fetal monitoring and maternal vital signs
- 1. What position is appropriate for Shawna? Why?
- 2. What is the purpose for a urinalysis and urine culture and sensitivity testing?

Shawna will receive magnesium sulfate for tocolysis.

3. Which nursing observations are essential in relation to magnesium sulfate? Why?

Contractions stop, and Shawna will begin taking oral terbutaline.

4. What nursing observations are essential related to the use of oral terbutaline?

# 28 Postpartum Maternal Complications

LEA	LEARNING ACTIVITIES			
1. N	Match each term with its definition (a-h).			
_	Atony	a.	A blood clot within a vessel	
_	Embolism	b.	A clot or amniotic fluid material that may obstruc	
_	Petechiae		smaller vessels	
_	Placenta accreta	c.	Difference between the systolic and diastolic blood pressure	
_	Pulse pressure	d.	Failure of the uterus to return to its prepregnan	
_	Subinvolution		state in the time expected	
_	Thrombophlebitis		Less than normal muscle tone	
_	Thrombus	f.	Placenta that adheres abnormally to the uterine wall	
		g.	Thrombus formation with inflammation	
		h.	Tiny purplish-red spots on the skin caused by intra- dermal or submucosal hemorrhage.	
2. a	. What is the time difference between early and late postpar	tum	hemorrhage?	
b	. How is hemorrhage defined?			
	What is the most common cause of early postpartum hemoremorrhage.	rha	ge? Describe the pathophysiology of this cause of	
4 7	I			
4. H	Iow will the nurse recognize uterine atony?			

	Superficial venous thrombosis		
	Condition	Signs and Symptoms	Medical and Nursing Management
0.	Complete the following chart on veno	us thrombosis. Include preventive mea	sures. See text pp. 606-608.
9.	Why are pregnant and postpartum wor	men prone to develop venous thrombo	sis?
8.	What discharge teaching related to late	e postpartum hemorrhage is essential?	
7.	How do the signs and symptoms of a	hematoma differ from those of uterine	atony or a bleeding laceration?
6.	What signs typically distinguish poslacerations of the birth canal?	tpartum hemorrhage caused by uterin	ne atony from hemorrhage caused by
5.	What is the correct nursing action if u	terine atony is discovered?	

Condition	Signs and Symptoms	Medical and Nursing Management
Superficial venous thrombosis		
Deep vein thrombosis		

11.	what laboratory tests should the nurse expect if the woman is undergoing heparin anticoagulation? If the woman is undergoing warfarin anticoagulation?
12.	List client teaching related to long-term anticoagulation.
13.	What are the signs and symptoms of pulmonary embolism?
14.	What is the definition of the term <i>puerperal infection?</i>
15.	What anatomic features of the woman's reproductive tract make infection there potentially serious?
16.	What changes of uncomplicated childbirth further increase a woman's risk for reproductive tract infection? What are her protective factors?
17.	What signs suggest that a mother may be developing endometritis?
18.	List signs and symptoms of wound infection.

19.	What liquids can help acidify urine? Why is this acidity helpful in preventing or treating urinary tract infection?
20	Why is it important that the buscetfooding mathematic modific avoid an appropriate
20.	Why is it important that the breastfeeding mother with mastitis avoid engorgement?
21.	What is the key difference between postpartum blues and postpartum depression?
22.	Which nursing interventions are appropriate for the woman with postpartum depression?

- 1. The nurse notes that a woman has excess lochia 2 hours after the vaginal birth of an 8-lb baby. The priority nursing action is to:
  - a. Catheterize her to check urine output.
  - b. Check her blood pressure, pulse, and respirations.
  - c. Assess the firmness of her uterus.
  - d. Notify her physician or nurse-midwife.
- 2. Choose the signs and symptoms that suggest postpartum hemorrhage causing a hematoma.
  - a. Rectal pain accompanied by a rising pulse
  - b. Cramping accompanied by a steady trickle of blood
  - c. Soft uterine fundus and falling blood pressure
  - d. Heavy lochia accompanied by tachypnea and dyspnea
- 3. One hour after a woman gives birth vaginally, the nurse notes that her fundus is firm, 2 fingerbreadths above the umbilicus, and deviated to the right. Lochia rubra is moderate. Her perineum is slightly edematous, with no bruising; an ice pack is in place. The priority nursing action is to:
  - a. Chart these expected normal assessments.
  - b. Have the woman empty her bladder.
  - c. Remove the perineal ice pack for 20 minutes.
  - d. Increase the rate of the oxytocin infusion.
- 4. What drug should be readily available when a woman is receiving heparin therapy?
  - a. Vitamin K
  - b. Methylergonovine
  - c. Ferrous sulfate
  - d. Protamine sulfate

- 5. The nurse's initial response if a pulmonary embolism is suspected should be to:
  - a. Start a second intravenous (IV) line and prepare for transfusion.
  - b. Raise the head of the bed and administer oxygen.
  - c. Insert a catheter to monitor urine output.
  - d. Lower the head of the bed and elevate the legs.
- 6. A woman has an 8-lb, 9-oz baby after an 18-hour labor that required a vacuum extraction. Her membranes have been ruptured for 15 hours. Based on these facts, client teaching should emphasize:
  - a. Reporting foul-smelling lochia and fever.
  - b. Delaying intercourse for at least 6 weeks.
  - c. Eating a diet that is high in iron and vitamin C.
  - d. Losing weight over at least a 6-month period.
- 7. Postpartum teaching related to urinary health should emphasize:
  - a. Drinking any type of fluid whenever thirsty.
  - b. Allowing the bladder to fill to promote emptying.
  - c. Cleansing the perineum in a front-to-back direction.
  - d. Eating two servings of acidic fruits or vegetables each day.
- 8. A new father tells a nurse friend that his wife is agitated and acting in a bizarre fashion. She says that she hears voices. Her baby is 2 weeks old. The father is concerned about the care the mother is giving the baby. The nurse should:
  - a. Tell the father that this is severe postpartum blues and will pass in a few days if he shows enough support.
  - b. Suggest that the father try talking to his wife to find out what is bothering her about being a new mother.
  - c. Explain that the mother will probably need psychotherapy and refer him to support groups
  - d. Tell the father to call the physician immediately and not to leave the woman alone with the baby.
- 9. A breastfeeding woman develops mastitis. She tells the nurse that she will feed her baby formula instead of breastfeeding until the infection is healed. The best nursing response is that:
  - a. Emptying the breast is important to prevent an abscess.
  - b. A tight breast binder or bra will help reduce engorgement.
  - c. She should continue to drink extra fluids while weaning.
  - d. Breastfeeding can continue when her temperature is normal.
- 10. A woman tells you she has been teary for most of the 2 weeks since the birth of her baby. Although the infant appears to be cared for appropriately, the mother states that she feels too tired to spend as much time with him as she should. She has lost her appetite and cannot sleep at night. She has been too ashamed to tell anyone before now. The nurse's best response is to:
  - a. Tell her that this is normal postpartum blues and she will get over it in a few more days.
  - b. Suggest that she get help to care for the baby and that with more rest she will feel fine.
  - c. Listen to her feelings carefully and then acknowledge that something is wrong.
  - d. Suggest that she spend time away from the baby to rest from the constant infant care.

- 1. During clinical practice, review the charts of postpartum women. List all factors that put them at higher risk for infection and the type of infection that would probably occur based on these factors. How should your nursing care change according to their risk for infection or the site of the infection?
- 2. Use the information in Chapter 9 to plan a diet for a breastfeeding woman who has had a postpartum hemorrhage without blood replacement.
- 3. Get information from one of the resources for postpartum depression listed in your text. Find out what resources are available in your community.

#### **Case Study**

Jen is a gravida 1, para 1, who had a vaginal birth of a 9-lb baby 1½ hours ago. Her fundus has remained firm, midline, and 1 fingerbreadth below the umbilicus. She has not yet voided. Vital signs are stable, and she is afebrile. She received two tablets of hydrocodone with acetaminophen (Vicodin) for perineal pain 30 minutes after birth. She now requests "something stronger" for pain because the previous analgesic has been ineffective.

1.	What are some	possible e	explanations	for the	ineffectiveness o	of the analgesic?
----	---------------	------------	--------------	---------	-------------------	-------------------

2. Does the nurse need more information? If so, what?

The nurse checks Jen's vital signs 30 minutes later. Her blood pressure is near its previous levels, but her pulse is slightly faster. Her fundal height, firmness, and lochia amount are unchanged. Her perineum is intact and has a small amount of edema. She rates her pain as a 7 on a 1 to 10 pain scale. The nurse replaces the ice pack to the perineum that has been in place since Jen's recovery period began.

3. Are any other interventions warranted? If so, what are they and why are they appropriate?

# 29

# High-Risk Newborn: Complications Associated with Gestational Age and Development

# LEARNING ACTIVITIES 1. Match each term with its definition (a-e). \_\_\_ Compliance \_\_\_ Corrected age \_\_\_ Corrected age \_\_\_ Kangaroo care \_\_\_ Kangaroo care \_\_\_ Residual \_\_\_ Surfactant \_\_\_ Surfactant \_\_\_ Surfactant \_\_\_ Substance in the alveoli that reduces surface tension \_\_\_ tension \_\_\_ Corrected age \_\_\_ b. Elasticity of the lungs and thorax \_\_\_ C. Holding an infant skin to skin \_\_\_ d. Chronologic age minus weeks born prematurely \_\_\_ Surfactant \_\_\_ Surfactant \_\_\_ Substance in the alveoli that reduces surface tension \_\_\_ tension \_\_\_ c. Holding an infant skin to skin \_\_\_ d. Chronologic age minus weeks born prematurely \_\_\_ surfactant

- 2. Classify each of these newborn physical characteristics as (pt) preterm, (t) term, or (pm) postmature. Some characteristics will have more than one answer.
  - a. Underdeveloped flexor muscles
  - b. Abundant hair on the head
  - c. Loose skin
  - d. Little or no lanugo
  - e. Poor muscle tone
  - f. Long fingernails
  - g. Visible blood vessels on the abdomen
  - h. Long thin body
  - i. Creases covering the entire sole
  - j. Alert and wide-eyed
  - k. Little subcutaneous fat
  - 1. Dry and peeling skin
  - m. Frog-leg position
  - n. Meconium staining
  - o. Abundant vernix caseosa

	p. Full areola 5 to 10 mm
	q. Soft flexible ears
	r. Labia majora covering clitoris and labia minora
3.	Explain newborn classifications of gestational age and birth weight. a. Late preterm
	a. Late preterm
	b. Preterm
	c. Low birth weight
	d. Very low birth weight
	e. Extremely low birth weight
	f. Fetal growth restricted
4.	List at least five problems common to late preterm infants.
~	
Э.	Distinguish periodic breathing from apneic spells.  a. Periodic breathing
	b. Apneic spells
6.	Why is the prone position not advised for normal newborns, but good for the preterm infant?

7.	Describe five major disadvantages that the preferm infant has in regulating temperature.
8.	List common measures to help the preterm infant maintain thermoregulation.
9.	What factors make fluid and electrolyte balance difficult in the preterm infant?
10.	Describe measures to evaluate fluid status in the preterm infant.
11.	List signs of dehydration and overhydration.  a. Dehydration
	b. Overhydration
12.	How can the nurse reduce trauma to the preterm infant's skin?
13.	Which factors typically increase a preterm infant's risk for infection?

14.	How can the nurse help an infant during painful procedures?
15.	What are the possible reasons that a preterm infant may need gavage feedings instead of nipple feedings?
16.	List four methods to identify intestinal complications.
17.	What is the purpose of giving an infant a pacifier when gavage feeding?
18.	What advantages do breastfeeding and breast milk have for the preterm infant?
19.	What signs suggest the development of respiratory distress syndrome?
20.	What signs of necrotizing enterocolitis should the nurse report to the physician?

- 21. What are the two possible consequences for a fetus who is postmature?
  - a.
  - b.
- 22. Why is the postmature infant likely to have problems with hypoglycemia and thermoregulation?
  - a. Hypoglycemia
  - b. Thermoregulation

#### **Check Yourself**

- 1. When feeding an infant who was born at 35 % weeks of gestation, the nurse will expect the infant to be likely to:
  - a. Require intravenous feedings.
  - b. Have a weak suck and fall asleep.
  - c. Suck vigorously but regurgitate more often.
  - d. Be unable to feed at the mother's breast.
- 2. After a stressful procedure on a 4-lb, 2-oz infant, the nurse should:
  - a. Feed the baby breast milk or formula.
  - b. Place the baby in a supine position.
  - c. Allow the baby to rest undisturbed.
  - d. Delay the next feeding for 1 hour.
- 3. The purpose of containment in care of the preterm infant is to:
  - a. Simulate the enclosed uterine environment when stressful procedures must be performed.
  - b. Gradually reduce the percentage of supplemental oxygen needed to prevent hypoxia.
  - c. Prevent insensible water loss from the large skin surface area of preterm infants.
  - d. Limit the formula given by gavage feedings as the infant starts nipple feeding.
- 4. Discharge teaching for the parents of an infant with bronchopulmonary dysplasia should emphasize:
  - a. That recurrent grunting and retractions are common.
  - b. The importance of providing enzyme formula supplements.
  - c. Careful handling to prevent pulmonary hemorrhage.
  - d. Managing equipment for oxygen supplementation.
- 5. Nursing care that reduces the risk for periventricular or intraventricular hemorrhage includes:
  - a. Assessing for abnormal heart rhythms or murmurs.
  - b. Handling the infant minimally and gently.
  - c. Providing stimulation to enhance brain function.
  - d. Supplementing with high levels of oxygen.
- 6. For the infant who is postmature, what should be expected during the first 8 to 12 hours after birth?
  - a. Blood glucose level determinations
  - b. Placement under phototherapy
  - c. Surfactant replacement
  - d. Blood transfusions

- 7. A preterm infant has been receiving breast milk by gavage every 3 hours. The nurse checks the residual before giving the next feeding and finds it equals most of the last feeding. The nurse should:
  - a. Decrease the amount of milk by 2 mL/kg.
  - b. Add extra fortifier to the breast milk feeding.
  - c. Delay the feeding for 1 hour and recheck the residual.
  - d. Hold the feeding and notify the physician.
- 8. The mother of a preterm infant weighing 1200 g is worried because her baby does not seem to respond to her. The nurse's best response is that:
  - a. She should stroke her baby as well as talk to him.
  - b. Infants this young cannot sense the presence of others.
  - c. Her baby is too immature to tolerate much stimulation.
  - d. The baby will respond to her better just before feeding.
- 9. When a medically fragile infant is going to be discharged, the nurse should:
  - a. Assist the parents to notify the utility companies.
  - b. Suggest that parents employ a full-time RN or CNA.
  - c. Advise parents to have two of each type of equipment that they will use.
  - d. Help parents arrange for care in an extended care facility.
- 10. The nurse is preparing to feed a growing preterm infant. The infant is restless and fussy. She sucks on her fingers and a pacifier well. She has had no problems with regurgitation of breast milk. Vital signs are as follows: temperature, 98.7° F; pulse, 156 beats per minute (bpm); respirations, 70 breaths/min. Oxygen saturation is 96%. The nurse should:
  - a. Suggest that the mother try to breastfeed.
  - b. Wait until the infant is more awake to feed.
  - c. Feed the infant breast milk by gavage tube.
  - d. Help the mother feed the infant by bottle.

- 1. During clinical practice, assess the gestational age of infants that you care for and plot their weight, length, and head circumference on a chart to classify them as small for gestational age (SGA), appropriate for gestational age (AGA), or large for gestational age (LGA). Identify those who have intrauterine growth restriction (IUGR) and determine what type of IUGR exists (symmetric or asymmetric).
- 2. Note sources of environmental stress for sick or normal newborns in the hospital. How might these stresses be reduced without compromising other care?
- 3. Talk with parents whose preterm infant is now at home. Ask what was helpful to them while their baby was in the hospital.

# **Case Study**

Kaylee was born 3 weeks ago, at 32 weeks of gestation. Her mother had placenta previa. Continued bleeding along with persistent contractions required a cesarean birth. Kaylee weighed 1642 g (3 lb, 10 oz) at birth. She has made good progress and requires minimal supplemental oxygen. Although she lost weight at first, she has regained her birth weight and is gaining approximately 25 g each day. She is fed breast milk by a combination of gavage with bottle feeding or breastfeeding. She sometimes has difficulty maintaining her body temperature, but this is improving.

1. What nursing interventions can help Kaylee's parents feel that she is indeed their baby?

# High-Risk Newborn: Acquired and Congenital Conditions

LEARNING ACTIVITIES	
1. Match each term with its definition (a-h). All responses may	y not be utilized.
<ul><li>Exchange transfusion</li><li>Extracorporeal membrane oxygenation</li></ul>	<ul><li>a. Air leakage into the middle area of the chest between the sternum and vertebral column</li><li>b. Protrusion of meninges and spinal cord through a</li></ul>
Gastroschisis	vertebral defect
Meningocele	c. Intestines protruding into the cord
Myelomeningocele Omphalocele	d. Technique to oxygenate the blood while bypassing the lungs
Pneumothorax	e. Air leakage into the chest cavity
	f. Removal of small amounts of blood and replacement with donor blood
	g. Abdominal defect with intestines protruding out
	h. Protrusion of meninges through a spinal defect
2. What is the difference between primary and secondary apne	ea? Which is more ominous? Why?

3. Compare the following newborn respiratory complications. See text pp. 653 and 655-656.

Parameter	Transient Tachypnea of the Newborn	Meconium Aspiration Syndrome	Persistent Pulmonary Hypertension
Causes			
Manifestations			

Parameter	Transient Tachypnea of the Newborn	Meconium Aspiration Syndrome	Persistent Pulmonary Hypertension
Therapeutic management			
Nursing considerations			

4.	What is the relationship among bilirubin, jaundice, bilirubin encephalopathy, and kernicterus?
5.	Why is phototherapy begun at lower bilirubin levels if the infant is preterm rather than full term?
6.	Formulate a simple explanation about phototherapy to give to parents of a jaundiced newborn. Include in your explanation why the treatment is needed, how it works, and what precautions are needed to prevent injury. See text pp. 657-660 and Nursing Care Plan p. 659.
7.	What is the purpose of an exchange transfusion?

8.	Match the neonatal infections with the statement that fits.	
	Candidiasis	a. Infants exposed at birth receive immune globulin and immunization to prevent infection.
	Chlamydia Cytomegalovirus	b. This is typically manifested by white patches in the mouth that resemble milk curds.
	Cytolicgalovirus	in the mouth that resemble think curds.
	Gonorrhea	c. Intellectual disability is associated with these infections.
	Group B streptococcal infection	
	Hepatitis B	d. Antibiotics may be given to high-risk mothers in labor or to infant after birth.
	— Human immunodeficiency virus–acquired immunodeficiency syndrome	e. Antibiotic prophylaxis soon after birth can prevent blindness.
		f. Maternal antiviral treatment during pregnancy can markedly reduce transmission to infant.
		g. This may cause eye infection or pneumonia.
9.	List factors that make newborns more vulnerable to sepsis	s neonatorum.
10.	Compare early- and late-onset neonatal sepsis.	
11.	How does the newborn manifest infection compared with a newborn sepsis early?	an older child? Why is it particularly important to identify

12.	Which tests are usually performed when neonatal sepsis is suspected? What are their purposes, and, as appropriate how do they change in sepsis?
13.	How can diabetes cause intrauterine growth restriction and large-for-gestational-age infants?
14.	Explain why the following complications occur in infants of diabetic mothers.  a. Respiratory distress syndrome
	b. Hypoglycemia
	c. Hypocalcemia
	d. Polycythemia
15.	Describe the typical appearance of a macrosomic infant of a diabetic mother (IDM).
16.	List the signs of neonatal hypoglycemia.
17.	Why is the infant with polycythemia more likely to need phototherapy?
18.	List infant behaviors that should cause a nurse to suspect prenatal drug exposure.

19.	What care is appropriate for the infant with neonatal abstinence syndrome?
20	Why are gavere feedings comotimes needed for the drug expected infent, even if how at term?
20.	Why are gavage feedings sometimes needed for the drug-exposed infant, even if born at term?
21.	What assistance with feeding does the mother of a drug-exposed infant need?

22. Complete the following chart classifying congenital heart defects by blood flow abnormalities. See text p. 675.

Abnormality	Description	Example
Increased pulmonary blood flow		
Obstructed blood outflow		
Decreased pulmonary blood flow		
Left-to-right shunting defects		

23. Why would giving oxygen not improve cyanosis if the infant has a right-to-left shunt?

### **Check Yourself**

- 1. An infant is born cyanotic, with poor muscle tone and gasping respirations. He has been positioned under a radiant warmer, suctioned, dried, and stimulated by rubbing his back. There is little improvement. What should be done next?
  - a. Determine the Apgar.
  - b. Try flicking the feet to stimulate the infant.
  - c. Begin resuscitation.
  - d. Reposition the infant.
- 2. Naloxone for neonatal use is supplied in 1-mg/mL vials. The correct volume of naloxone for a neonate weighing 5 lb, 4 oz is approximately:
  - a. 0.24 mL.
  - b. 0.43 mL.
  - c. 0.5 mL.
  - d. 0.6 mL.
- 3. If thick meconium is present in the amniotic fluid, the depressed infant has an endotracheal tube inserted and meconium is suctioned. The primary reason for this action is to:
  - a. Limit transfer of infectious substances to the lungs.
  - b. Reduce the likelihood of secondary apnea.
  - c. Prevent the persistence of abnormal cardiac shunts.
  - d. Prevent severe respiratory difficulty after birth.
- 4. Infants receiving phototherapy should be fed every 2 to 3 hours to:
  - a. Promote excretion of bilirubin from the bowel.
  - b. Prevent the development of a low body temperature.
  - c. Prevent bilirubin-associated weight loss.
  - d. Decrease abnormal intestinal flora.
- 5. The nurse notes that a 24-hour-old infant is lethargic and his temperature is below normal, a change from an earlier assessment, which was normal. His mother states that he did not breastfeed well and that he spit up the small amount he had ingested. The nurse's next action should be to:
  - a. Reassure the mother that infants are often sluggish this soon after birth.
  - b. Assess for signs of sepsis and report assessments to the physician.
  - c. Determine whether there is jaundice over the thoracic and abdominal areas.
  - d. Feed the infant formula to determine the intake more accurately.
- 6. A mother who has diabetes is concerned because her 36-hour-old baby is "so yellow." She tells the nurse that she thought her baby's problems were over when his blood glucose level stabilized, even though he was smaller than expected. The nurse's response is based on the knowledge that:
  - a. The baby's liver is much less mature than expected and cannot handle normal red blood cell breakdown.
  - b. The baby lived in a low oxygen environment during pregnancy and must eliminate excess red blood cells.
  - c. The baby's high blood glucose levels immediately after birth caused a slight dehydration that increases jaundice.
  - d. Early feedings slowed the elimination of meconium that would have also eliminated excess bilirubin.
- 7. The nurse notes that a 12-hour-old infant is jittery, but his blood glucose level is normal. The infant seems hungry but takes only 0.25 oz of formula with difficulty. The nurse's next action should be to:
  - a. Apply a bag to collect the next sample of urine.
  - b. Recheck the glucose level 30 minutes after the feeding.
  - c. Ask the mother to continue trying to feed the baby.
  - d. Swaddle the infant tightly and try to feed more formula.

- 8. Choose the caregiver teaching that is most appropriate for the infant who was exposed to drugs prenatally.
  - a. Breastfeeding is especially important to the infant's recovery.
  - b. Hold the baby in an en face position to allow prolonged eye contact.
  - c. Swaddle the baby with arms and legs flexed to reduce startling.
  - d. Do not burp the baby until at least 1 oz of formula has been taken.
- 9. An infant has a unilateral cleft lip. The mother expresses her disappointment to the nurse, stating, "I wanted to breastfeed my son because of all the good things that breast milk contains." How should the nurse respond?
  - a. "Breastfeeding is often possible because the soft breast fills in the cleft of the lip."
  - b. "It may be possible to breastfeed your baby after his lip is surgically repaired."
  - c. "It's difficult for you to accept formula feeding after you planned to nurse him."
  - d. "Would you like to pump your milk, and then give it to the baby in a bottle?"
- 10. Choose the appropriate nursing care for the infant with myelomeningocele.
  - a. Position supine, with the head elevated 30 to 45 degrees.
  - b. Restrict parent contact to reduce the risk for infection.
  - c. Assess for the presence of lower extremity reflexes each shift.
  - d. Measure the head circumference during each shift.

- 1. Imagine that you are the nurse caring for a baby who needs resuscitation at birth. List the things that you would want to have readily available. Write out your actions and what you think the actions of other team members will be from the time the baby is brought to the warmer until he or she is breathing adequately.
- 2. How might the actions in the previous scenario change if there had been thick meconium in the amniotic fluid?
- 3. Compare the infant of a diabetic mother with other newborns. What similarities and differences do you note? Can any of these be explained by how well the woman's diabetes was controlled during pregnancy?
- 4. Observe the reception that the mother of an infant who has been exposed to drugs prenatally receives when she visits the nursery. Are the nurses' reactions positive or negative? If they are not positive, what nursing actions might better benefit the mother and infant?

# **Case Study**

Steven is 20 hours old. He was born vaginally with forceps after a 16-hour labor. He has bilateral cephalhematomas. His mother has type O, Rh-positive blood, and Steven's blood type is A, Rh-positive. His bilirubin level was 7.5 mg/dL, and his Coombs' test was positive on a cord blood sample. He is slightly jaundiced.

1	D	a £ 41a a		:	:	: 1: 4 -	a pathologic	4:4:4:4:4:	o
Ι.	Does anv	or the	previous	miorm	iation	maicale	a pathologic	condition	!

2. What other assessments should be performed?

At 24 hours after birth, Steven's bilirubin level is	12.5 mg/dL, and his skin is	s more jaundiced.
--	-----------------------------	-------------------

- 3. What treatment does Steven require at this time? How does the treatment affect his bilirubin level?
- 4. Identify the required nursing interventions for Steven once treatment for jaundice has begun.
- 5. What are the possible side effects of this phototherapy?

# 31 Family Planning

LE	EARNING ACTIVITIES
1.	Why is the typical, or actual, effectiveness rate of a contraceptive more useful than the theoretical pregnancy rate?
2.	How would you explain a pregnancy rate of 15% for a contraceptive method? How can a woman decide whether that is good enough?
3.	Why should a woman who is monogamous consider a contraceptive that provides protection from sexually transmitted diseases (STDs)?
4.	Why should perimenopausal women use contraception, and what type of contraception is safe for them?
5.	Why should a man have his semen analyzed after vasectomy?

0.	Tiow do estrogen-progestin oral contraceptives prevent conception?
7.	How do progestin-only oral contraceptives prevent conception?
8.	What teaching is appropriate in each area related to oral contraceptive use?  a. Backup contraception
	b. Time of day
	c. Missed dose
	d. Use during postpartum period
	e. Use during lactation
	f. Other medications
9.	What annual examinations should the woman have if she takes oral contraceptives?

<ul> <li>11. List types of emergency contraception (EC).</li> <li>12. What teaching is important related to intrauterine device (IUD) use?</li> <li>13. What are the two main advantages of barrier methods of contraception?</li> <li>14. Why is the use of spermicide with condoms advisable?</li> <li>15. What should the woman who uses spermicides be taught about douching?</li> <li>16. Why is it essential to help the man and woman understand the difference between natural membrane condoms and latex condoms?</li> </ul>	10.	Explain how to use the contraceptive patch and the vaginal ring.
<ul><li>13. What are the two main advantages of barrier methods of contraception?</li><li>14. Why is the use of spermicide with condoms advisable?</li><li>15. What should the woman who uses spermicides be taught about douching?</li><li>16. Why is it essential to help the man and woman understand the difference between natural membrane condoms and</li></ul>	11.	List types of emergency contraception (EC).
14. Why is the use of spermicide with condoms advisable?  15. What should the woman who uses spermicides be taught about douching?  16. Why is it essential to help the man and woman understand the difference between natural membrane condoms and	12.	What teaching is important related to intrauterine device (IUD) use?
15. What should the woman who uses spermicides be taught about douching? 16. Why is it essential to help the man and woman understand the difference between natural membrane condoms and	13.	What are the two main advantages of barrier methods of contraception?
16. Why is it essential to help the man and woman understand the difference between natural membrane condoms and	14.	Why is the use of spermicide with condoms advisable?
16. Why is it essential to help the man and woman understand the difference between natural membrane condoms and latex condoms?	15.	What should the woman who uses spermicides be taught about douching?
	16.	Why is it essential to help the man and woman understand the difference between natural membrane condoms and latex condoms?

17.	What is the major problem associated w	vith the female condom?	
18.	At what times should the woman who u	uses a diaphragm for contraception ha	ave the fit checked?
19.	What is the major problem in using natu	ural family planning methods?	
20.	Complete the following table to describ	e the advantages and disadvantages o	of each contraceptive method.
	Method	Advantages	Disadvantages
	Male Sterilization		
	Female Sterilization		
	Intrauterine device		
	Hormone implant		

Hormone injection

Oral contraception

Emergency contraception	
Transdermal patch	
Vaginal ring	
GL : 11 ·	
Chemical barriers	
Male condom	
Wate condom	
Female condom	
Temate condom	
Sponge	
Sponge	
Diaphragm	
1 0	
Cervical cap	
Natural family planning	
Abstinence	
Breastfeeding	
Coitus interruptus	

### **CHECK YOURSELF**

- 1. A woman is considering having a tubal ligation after she gives birth to her second child. The nurse should counsel her that:
  - a. She should wait until several months after birth to be certain the infant is healthy.
  - b. The procedure should be considered permanent and irreversible.
  - c. Sterilization is easier to perform 1 month after the postpartum period.
  - d. She must sign informed consent by the sixth month of pregnancy.
- 2. Postprocedure teaching for a man who has had a vasectomy should include discussion that:
  - a. The first one or two urinations may be difficult after the procedure.
  - b. A catheterized urine specimen should be obtained in 1 week.
  - c. Levels of testosterone may fluctuate for the first few months.
  - d. Contraception should be used until the semen is free of sperm.
- 3. What should the nurse know about hormone injection?
  - a. Medroxyprogesterone (Depo-Provera) should be given intramuscularly.
  - b. The injection site should be massaged vigorously.
  - c. Injections should be given every 16 weeks.
  - d. Amenorrhea usually occurs after the first month.
- 4. A woman decides to change from the diaphragm to Depo-Provera. Her last menstrual period ended 1 week ago. She should be taught that she should:
  - a. Take an oral contraceptive during this cycle only.
  - b. Return in 1 week to have the hormone injection.
  - c. Use another form of contraception for the first week.
  - d. Expect more regular periods than when using the diaphragm.
- 5. How should a woman take oral contraceptives?
  - a. On an empty stomach, with a full glass of water
  - b. At approximately the same time each day
  - c. Before every episode of intercourse
  - d. In the morning and at bedtime
- 6. Choose the safety teaching related to oral contraceptives.
  - a. Condoms should also be used if there is a chance of contracting an STD.
  - b. Nausea and vomiting suggest that stroke may be imminent.
  - c. Toxic shock syndrome is more likely when the pill is used.
  - d. Increase fluids if urinary frequency or urgency occurs.
- 7. Teaching for a woman using the contraceptive sponge includes telling her that the sponge:
  - a. Must be replaced for repeated intercourse.
  - b. Can be left in place for up to 48 hours.
  - c. Should be wet with water before it is used.
  - d. Should remain in place for at least 4 hours.
- 8. If the IUD strings are longer than usual, the woman should:
  - a. Know that this is expected when the IUD is first inserted.
  - b. Immediately have a Pap smear to rule out cervical cancer.
  - c. Take her temperature twice a day for 1 week.
  - d. See her physician and use another method of contraception.
- 9. The major advantage of using a condom for contraception is that it:
  - a. Does not require monthly injections.
  - b. Reduces the transmission of infections.
  - c. Can be placed several hours before intercourse.
  - d. May be incorporated as part of foreplay.

- 10. In the symptothermal method of natural family planning
  - a. Intercourse is avoided during the last half of the menstrual cycle.
  - b. Weight gain, mittelschmerz, mucus, and bloating are assessed.
  - c. Intercourse is unsafe if cervical mucus is thick and sticky.
  - d. Temperature is taken orally every morning and evening.

- 1. Have you known adolescents who had erroneous beliefs, such as those discussed on p. 685? Did you have any of these beliefs when you were an adolescent? How might you use age-appropriate counseling to correct this misinformation? How would you address the issue of confidentiality?
- 2. Practice how you might tactfully introduce the subject of contraception to an adolescent, a postpartum woman, and a woman in her mid-40s.
- 3. You are asked for contraceptive information by a 16-year-old girl, a 28-year-old woman with three children, and a 45-year-old woman with one child. If you could ask only two questions of each woman to help you find the best method for her, what questions would be most important? If you had to choose only two types of contraception to offer, what would they be?
- 4. If you could design the perfect contraceptive method, what qualities would it have? Who would use it? How would it be obtained?
- 5. A recent court decision made emergency contraception available over the counter without prescription to a woman of any age. What are the advantages and disadvantages of this?

# 32 Infertility

4. List causes of abnormal ejaculation.

1. Match each term with its definition (a-h).	
<ul> <li>Hypospadias</li> <li>Hysterosalpingography</li> <li>Myoma</li> <li>Postcoital test</li> <li>Pregnancy wastage</li> <li>Sperm swim-up</li> <li>Transcervical balloon tuboplasty</li> </ul>	<ul> <li>a. Repeated loss of pregnancy before the fetus is mature enough to survive</li> <li>b. Procedure to unblock fallopian tubes without using a surgical incision</li> <li>c. Urethral opening on the underside of the penis</li> <li>d. Benign muscle tumor</li> <li>e. Imaging study to evaluate the structure and patency of the uterus and fallopian tubes</li> <li>f. Evaluation of cervical mucus and sperm function after intercourse at the time of ovulation</li> <li>g. Procedure to capture the sperm most likely to</li> </ul>
<ol> <li>List factors that can impair the ability of sperm to fert</li> <li>List factors that can impair a normal erection.</li> </ol>	achieve fertilization in a therapeutic insemination ilize the ovum.

5.	List factors that can impair the function of seminal fluid.
6.	List factors that can disrupt the woman's hormonal secretions needed to achieve pregnancy.
7.	List factors that can impair normal ovulation.
8.	List factors that can impair structure and function of the fallopian tubes.
9.	List factors that can obstruct or impair function in the woman's cervix.
10.	List factors that may be associated with repeated pregnancy loss.

11.	Describe nursing care associated with each of the more common diagnostic tests for infertility. Include male and female evaluations as appropriate for some tests. Refer to text, p. 703 for Table 32-1, and pp. 707-709 for test descriptions and patient care.  a. Ovulation prediction, including basal body temperature
	b. Hormone evaluations (give examples)
	c. Ultrasound
	d. Hysterosalpingography
	e. Endometrial biopsy
	f. Semen analysis
	g. Testicular biopsy
	h. Sperm penetration assay
	i. Postcoital testing
12.	Describe two complications associated with medications given to induce ovulation. a.
	b.
13.	What are some reasons for therapeutic insemination to be chosen?

14.	What	precautions	lessen 1	he risk	that a ma	n will	l transmit	an ii	nfection	or	genetic	disord	er wh	en he	e donate	s his	sperm	?

15. Complete the following table comparing in vitro fertilization (IVF), gamete intrafallopian transfer (GIFT), zygote intrafallopian transfer (ZIFT), and intracytoplasmic sperm injection (ICSI). Have you or anyone you know had any of these assisted reproductive techniques done to improve chances of conception? Refer to text pp. 710-711 to complete this exercise.

Procedure	Description	Advantages	Disadvantages
IVF			
GIFT			
ZIFT			
ICCI			
ICSI			

# **Check Yourself**

- 1. When teaching a woman fertility awareness, the nurse should emphasize that the basal body temperature:
  - a. Is the average temperature taken each morning.
  - b. Should be recorded each morning before any activity.
  - c. Has the highest degree of accuracy for predicting ovulation.
  - d. Can be taken with any digital thermometer.
- 2. At ovulation, the basal body temperature usually:
  - a. Rises abruptly and then falls 1 or 2 days after menstruation starts.
  - b. Falls and remains low for the last half of the cycle.
  - c. Is higher during the first half of the cycle than in the last half.
  - d. Falls just before ovulation and is higher during the last half.
- 3. Cervical mucus at ovulation should be:
  - a. Thin and slippery, and should stretch to at least 6 cm.
  - b. Cloudy with a mild odor and should stretch to at least 6 cm.
  - c. Thick, clear, and of a large amount.
  - d. Thin and tinged with a small amount of blood.

- 4. Choose the correct instructions for a man who must provide a semen sample.
  - a. After collecting the sample in a condom, refrigerate it until it is transported to the laboratory.
  - b. Masturbation is the only way a good sample can be obtained.
  - c. Keep the sample near the body, and transport it to the laboratory within 1 hour.
  - d. Do not take any regularly scheduled drugs for 3 days before obtaining the sample.
- 5. A woman who is taking clomiphene citrate (Clomid) phones the infertility clinic and says that she has some nausea each morning and frequency of urination. She suspects that she may be pregnant. The correct nursing response is to:
  - a. Tell her that pregnancy cannot be determined until she misses her next period.
  - b. Have her come to the clinic promptly for sensitive pregnancy testing.
  - c. Explain that she should have a pregnancy test after she completes this drug cycle.
  - d. Reassure her that her symptoms are commonly seen in women who take this drug.

- 1. What is your opinion about monetary compensation for a woman who is a surrogate mother and contributes her ovum to the child? What if she is a gestational surrogate and carries the fetus to term but does not contribute a gamete to him or her?
- 2. Should compensation be different for male sperm donors and females who donate their ovum and carry the fetus? Why?
- 3. What are your feelings about blastomere analysis to identify genetic defects before the implantation of an embryo that results from an assisted reproductive technology procedure? Should an embryo that has an identified defect be implanted? If it is to be discarded, what are your moral and ethical views about the situation?
- 4. Should health insurance cover all infertility diagnostic studies and therapy? If not, which ones should not be covered? Does your own health insurance provide infertility coverage?
- 5. Should public assistance funds such as Medicaid cover infertility therapy? Why or why not? What if the woman seeking infertility therapy now has more children than she can support, with or without a partner?

# Preventive Care for Women

# **LEARNING ACTIVITIES**

1.	Match each term with its definition (a-d).		
	body mass index (BMI)	a.	Analysis of cervical tissue for disease
	BSE	b.	Number calculated to determine whether a person
	FOBT		is of healthy weight
	Pap test		Monthly breast examination by a woman
		d.	Test to identify possible colorectal cancer
2.	What was the purpose of the Women's Health Initiative? Do <i>Healthy People 2020</i> objectives?	ou	atcomes of this program have any relationship with
3.	Why should a women's health nurse specifically ask a woman pies, such as botanical preparations, when conducting a health		
4.	Define overweight and obesity. What problems are associated	wi	th these conditions?
5.	When should breast self-examination (BSE) be performed?		
6.	What are the current recommendations for screening mammog can College of Obstetricians and Gynecologists)?	gra	phy (from the American Cancer Society and Ameri-

7.	What is the recommendation for vulvar self-examination?
8.	What preparation should a woman make for a pelvic examination with a Pap test?
9.	Who is offered the fecal occult blood test (FOBT)? What are the preparations for the test, and how are samples obtained?
10.	How often should a colonoscopy be performed? Why might it be performed more frequently?

# **Check Yourself**

- 1. Breast self-examination should be performed using the:
  - a. Palm of the left hand to palpate the right breast in a wedge pattern.
  - b. Horizontal pattern to palpate across both breasts at one pass.
  - c. Middle three fingertips of the left hand to palpate the right breast.
  - d. Thumb of the opposite hand to palpate each breast in a circular pattern.
- 2. The nurse practitioner is seeing a 58-year-old woman for her annual well-woman examination (WWE). The woman complains that "I'm getting wider with age I guess, but I haven't gained any weight. I just have more trouble buttoning my pants and skirts now." The nurse-practitioner should initially:
  - a. Encourage the woman to develop an exercise plan that will work for her.
  - b. Determine whether the woman's height has changed since the previous year.
  - c. Ask the woman whether she has any persistent gastrointestinal or chest discomfort.
  - d. Calculate the woman's BMI and compare with her previous visit.
- 3. A woman will have screening for fecal occult blood. Choose the correct instructions.
  - a. Do not take nonsteroidal antiinflammatory drugs (NSAIDs) for 1 week before collecting the samples.
  - b. Eat two servings of red meat each day for 3 days before obtaining the samples.
  - c. Collect a small sample of stool from the first stool expelled each morning for 3 days.
  - d. Refrigerate the samples until they can be returned to the laboratory for testing.

- 4. A 25-year-old woman is being seen for her first WWE at the clinic. Her vital signs are normal, height is 64 inches, and weight is 160 lb. Select the most important area of focus that is indicated by this basic information from her initial interview.
  - a. Number of pregnancies and their outcome, mode of delivery
  - b. Type and quantity of food eaten on an average day
  - c. Personal history of sexually transmitted diseases and number of partners
  - d. Family history of weight problems, diabetes, or heart disease
- 5. A 45-year-old woman is having a WWE. Her last menstrual period was 2 years ago. In addition to the Pap test, the nurse-practitioner plans to draw blood for a complete blood count (CBC), complete metabolic profile (CMP), and lipid profile. The woman asks why the lipid profile has been added to her usual annual laboratory tests. The best reply of the nurse practitioner is that:
  - a. The risk for coronary artery disease is higher after menopause and measures to reduce the risk may be needed.
  - b. Excess weight after menopause may occur if the lipids are not well balanced, and diet changes may be indicated.
  - c. High triglyceride levels reduce her risk for osteoporosis, and she can delay the bone density tests another year.
  - d. Women often have a high cholesterol level after menopause that increases their risk for breast cancer.

- 1. Do you think that annual WWEs are cost-effective in light of the high cost of health care in the United States? Is it reasonable to cover the annual WWE at 100% under public or private health plans? Explain the rationale for your answers.
- 2. You are giving influenza vaccine in a public clinic. One woman brings her older mother but refuses an injection for herself. When asked the reason, she replies that "I had a flu shot last year and caught it a few days later anyway. It didn't do me any good." What teaching is reasonable for this woman?
- 3. Calculate the BMI for each adult height and weight listed here. A calculator is available at www.cdc.gov for adults, children, and teenagers, and you may find one in most nutrition or other nursing textbooks.
  - a. 5 feet, 5 inches; 215 lb
  - b. 6 feet, 2 inches; 200 lb
  - c. 5 feet, 10 inches; 135 lb

# **34** Women's Health Problems

LEA	ιKΝ	ING	ACT	IVII	IES

1.	Match each term with its definition (a-g).		
	Estrogen receptor-positive cancer	a.	Thickening of normal tissue
	Fibrosis	b.	Abnormal proliferation of normal cells
	Hyperplasia	c.	Small elevation or protuberance in tissue
	Elective termination of pregnancy	d.	Swelling caused by obstruction of lymphatic vessels or nodes
	Lymphedema	e.	Often called cramps
	Papilloma	f.	Voluntary interruption of a pregnancy
	Primary dysmenorrhea	g.	Malignant tissue that is stimulated by estrogen
2.	Describe the signs, symptoms, and treatment for each benign a. Fibrocystic breast changes	bre	east disorder.
	b. Fibroadenoma		
	c. Ductal ectasia		
	d. Intraductal papilloma		
3.	Describe major treatment methods for breast cancer.		
4.	List symptoms of a myocardial infarction (MI) that a woman symptoms.	ı is	s likely to have that may differ from the classic MI

5. List the major risk factors for coronary artery disease (CAD) in women.

6.	What are the current nutrition recommendations related to cardiovascular health?
7.	What are current activity recommendations to maintain heart health?
8.	Define each type of amenorrhea, and give common causes for each. a. Primary
	b. Secondary
9.	List common causes of abnormal uterine bleeding.
10.	What is the nurse's role in caring for women who have abnormal uterine bleeding?

<ul><li>11. What treatment is typical for each type of cyclic pelvic pain?</li><li>a. Mittelschmerz</li></ul>	
b. Primary dysmenorrhea	
c. Endometriosis	
12. What nursing measures are appropriate when a woman has premenstrual syndrome (PMS)?	

13. Explain the purpose for each technique that may be used in the medical termination of pregnancy, and state any side or adverse effects, if applicable. Refer to text, pp.740-741 to complete this activity.

Procedure	Purpose	Side or Adverse Effects
Vacuum aspiration		
Dilation and removal of fetus and placenta		
Laminaria		
Prostaglandin E2		
Oxytocin		
Oxytochi		

14.	Describe how each drug can cause abortion and at what time during pregnancy, if applicable. a. Mifepristone (Mifeprex, RU 486)
	b. Methotrexate (Folex, Mexate)
	c. Misoprostol (Cytotec)
15.	Why should a woman promptly report unexpected uterine bleeding after menopause?
16.	What is the purpose of giving estrogen with progestin to relieve the symptoms of menopause?

17. Describe the benefits and risks that affect hormone replacement therapy at menopause. Include estrogen-only replacement and estrogen-progesterone replacement. Identify reasons that the hormone therapy should be prescribed with caution or is contraindicated. See text, pp. 742-743 for information.

Type of Hormone	Benefits of Therapy	Risks of Therapy	Replacement Therapy
Estrogen-only replacement			
Estrogen-progesterone replacement			

18.	What alternative therapies exist, including botanical preparations, for the woman who does not want to take estrogen or for whom it is contraindicated?
19.	What are the signs when a woman has osteoporosis? What are the most common fracture sites?
20.	Describe drug therapy for osteoporosis.
21.	How should a woman be taught to perform the Kegel exercise? How frequently should she do it?
22.	What screening tests may be used to identify female reproductive tract cancers early? See text pp. 748-749 and Box 34-7.

23. Complete the following table on sexually transmitted diseases as you read your text (see text, pp. 749-752).

Disease	Signs and Symptoms	Treatment	Teaching
Candidiasis			
Trichomoniasis			
Bacterial vaginosis			
Chlamydia			
,			
Gonorrhea			
Syphilis			
71			
Herpes genitalis			
Tiorpes geniums			
Condylomata acuminata			
Condylomata acummata			
Agguired			
Acquired immunodeficiency			
syndrome			

24. How does pelvic inflammatory disease occur? What are its results?

# **Check Yourself**

- 1. Your friend calls to tell you that she noticed a small amount of nipple retraction in her right nipple when she was showering. As a nurse, you should advise her to:
  - a. Perform a complete breast self-examination to determine whether any lumps are present.
  - b. Wait until 1 week after her next menstrual period and then do a breast self-examination.
  - c. Note if there is any change in the amount of nipple retraction for 2 weeks.
  - d. See her primary health care provider for a professional examination.
- Preoperative nursing care for the woman anticipating a modified radical mastectomy for breast cancer includes teaching about:
  - a. Restricted arm movement on the operative side for 2 weeks after surgery.
  - b. Drainage tubes that will remove fluid that accumulates under the operative area.
  - c. A small dressing applied to the operative site.
  - d. A hospital stay of 3 to 4 days.
- 3. To relieve her menstrual cramps, a woman should be taught to take ibuprofen:
  - a. Within 8 hours of the onset of menstruation.
  - b. During the week before the expected onset of her period.
  - c. Around the clock for 2 to 3 days at the onset of menstruation.
  - d. On an empty stomach before the pain becomes severe.
- 4. Your friend is having hot flashes as she enters menopause. She is interested in hormone replacement therapy to improve these symptoms but is fearful of breast cancer. As a nurse, you should tell her that:
  - a. Her physician or nurse practitioner can evaluate her risk and help her make a better decision.
  - b. The risk of breast cancer is very low for women who are younger than 60 years when menstrual periods stop.
  - c. Taking the estrogen with progestin will reduce the risk for estrogen-induced breast cancer.
  - d. The benefits of estrogen replacement therapy far outweigh any risks associated with it.
- 5. When teaching a woman to take alendronate (Fosamax), the nurse should tell her to:
  - a. Take the tablet with a full glass of milk to prevent gastric pain.
  - b. Take the medication at night, just before bedtime, to promote absorption.
  - c. Reduce her intake of calcium supplements after being on the drug for 1 month.
  - d. Remain upright for at least 30 minutes after taking the drug each morning.
- 6. If a woman is taking aspirin, 81 mg daily, after a myocardial infarction, the nurse should be observant for problems related to:
  - a. Calcium loss and fractures.
  - b. Urinary tract infection.
  - c. Premature loss of memory function.
  - d. Bruising and evidence of bleeding disorders.
- 7. To reduce the risk for toxic shock syndrome, women should be taught to:
  - a. Avoid changing tampons until they are thoroughly saturated.
  - b. Use a diaphragm with spermicidal jelly during her menstrual period.
  - c. Wash hands thoroughly before inserting a tampon or diaphragm into the vagina.
  - d. Limit the use of superabsorbent tampons to the times when flow is heavy.

- 1. Talk with a woman who has had breast cancer about her feelings on learning the diagnosis and during the waiting period between diagnosis and treatment.
- 2. When caring for people who have experienced age-related fractures, such as a hip fracture, note how many of them are older and female. Do you note any adverse effects of osteoporosis other than fractures?
- 3. Look around you at the number of women who apparently have lost height or have other effects of osteoporosis. Describe what you see in the women to make you think that osteoporosis may be to blame.
- 4. Do you see risk behaviors for osteoporosis in young women? What are they?

# **Answers to Selected Questions**

# **CHAPTER 1**

# **Learning Activities**

- 1. b, f, e, c, h, d, a, g
- 2. Births moved from home to hospital because of the following: (a) the discovery that hygienic practices could prevent puerperal infection; (b) the development of forceps; (c) the discovery of chloroform and drugs to control the pain of childbirth; (d) the development of drugs to start or augment labor; (e) the development of more operative procedures.
- 3. (a) Traditional hospital setting—labor, delivery, recovery, and postpartum (LDRP) care occurs in separate rooms; parent-infant contact may be delayed. (b) Labor, delivery, and recovery (LDR) rooms—labor, delivery, and immediate recovery occur in a single room, with transfer to a postpartum room for continuing care; emphasis on keeping parents and infant together; liberal visiting. (c) LDRP rooms—same as LDR rooms, except that mother and infant remain in the same room where birth occurred during the postpartum period. (d) Birth centers—freestanding centers that provide antepartum, intrapartum, postpartum, and newborn care to low-risk mothers and babies; typically staffed by certified nurse-midwives. Basic gynecologic and contraceptive services are often included. (e) Home births—birth occurs in a familiar setting with support people that the mother wants; fewer nurse-midwives now attend these births because of malpractice insurance problems.
- 4. (a) In the 1950s, consumers insisted on their right to be involved in their health care and wanted information and control over birth. (b) Childbirth education gave women options to manage pain while remaining awake and aware. (c) Research showed that benefits of early parent-infant contact outweigh any infection risks.
- 5. (a) Women with common high-risk conditions such as preterm labor, hyperemesis gravidarum, bleeding problems, preterm premature rupture of the membranes, hypertension, and diabetes may receive some home care during pregnancy. (b) Most postpartum home care begins in the birth facility with classes in self-care, closed circuit television or videos, and provision of written materials in appropriate languages. Individual teaching and return demonstration by the woman allow the nurse to determine whether the teaching is adequate or needs supplementation. (c) Phone calls, home visits, information lines, lactation consultants, videotapes, and nursemanaged outpatient clinics. (d) Information and support for technology-dependent infants or infants with congenital anomalies; coordination of care among specialty providers.

- 6. (a) Poverty, overwhelming responsibilities, less prepared for illness or unemployment. (b) Differences in parenting styles, values, and beliefs about discipline. (c) Generational conflicts; physical, financial, and emotional stress if grandparents must raise grandchildren because of the inability of the child's parents to do so. (d) Conflict with community values. (e) May have little time to prepare for birth; inadequate support after the adoption; lack of knowledge about child's health history and developmental or growth delays, need to assimilate a child born in another country, decisions about telling the child about being adopted. (f) Multiple life stressors (see text, including Chapter 24, for greater detail) that may require referral to several community resources and coordination of care.
- 7. (a) Soft voice; no prolonged eye contact; respect for older adults, priests, and physicians; seldom say no, yet may not follow prescribed treatment if they do not agree. (b) Polite, with preliminary small talk; male usually the head of household. (c) May use idioms, colloquialisms, or speech patterns that are unfamiliar to health professionals. (d) Willful children are strong, docile children are weak; family relationships usually close. Health is a state of harmony with nature. Supernatural influences affect health and illness. (e) Many Hawaiian and Pacific Islanders died when Europeans arrived because they had no immunity to these diseases. (f) Information shared only with friends and family; interpreters should be from an acceptable region; paternalism requires male's permission or opinions.
- 8. What type of graph did you create? Did the activity emphasize the difference between white and African-American infant mortality? What web site did you use to obtain the latest information?
- 9. Cardiovascular disease
- 10. Hypertension, high blood cholesterol, diabetes mellitus

# **Check Yourself**

1, c; 2, c; 3, d; 4, b

# **CHAPTER 2**

# **Learning Activities**

 (a) Registered nurses who complete a course of study and clinical experience and are certified by the American College of Nurse-Midwives; they take health histories and perform physical examinations, provide complete care to childbearing families before and after birth, and provide gynecologic services and family planning. (b) Registered nurses with advanced preparation; they provide primary care to clients, including health maintenance and promotion. Nurse practitioners who may be encountered in maternal-newborn and women's health include (1) WHNP—wellness-focused primary reproductive and gynecologic care; (2) FNP—preventive and holistic care to young and old, males and females; (3) NNP—care to high-risk newborns, usually in the neonatal intensive care unit; (4) PNP—health maintenance of infants and children. (c) Registered nurses with graduate education to be experts in the care of childbearing families; functions include clinical leader, role model, client advocate, and change agent.

- 2. Techniques (T) or blocks (B) used by the nurse: (a) directing with an open-ended statement (T); (b) failure to acknowledge implied concerns and the person's nonverbal behavior (B); (c) clarifying (T); (d) false reassurance (B); (e) clarifying (T); (f) silence and pinpointing (T); (g) silence (T); (h) false reassurance (B).
- 3. Reflect on your own education to answer this exercise.
- 4. (a) Recognition of assumptions that can lead to unexamined thoughts or unsound actions. (b) Examination of personal biases that can sway your mind based on personal theories or stereotypes. (c) Analysis of the amount of pressure for closure that can lead you to a hasty decision based on inadequate information. (d) Examination of data to collect and analyze them more efficiently. (e) Evaluation of how emotions and environmental factors can interfere with critical thinking (defensiveness, anger, frustration; busy environment).
- 5. (a) Gathering data about all aspects of a person's health to identify strengths and problems. (b) Gathering additional information focused on an actual problem or one that the woman or her family is at risk for acquiring.
- 6. *Note:* Each outcome criterion is an example of how a nurse might word it; yours may differ and may still be accurate. (a) Sylvia will ambulate in her room by 24 hours after surgery. She will ambulate the length of the hallway and back by 48 hours after surgery. (b) By her next prenatal visit, Jamie will bring a diet journal for 1 day that demonstrates the correct amounts of food from every group on MyPlate. (c) Gordon and Ginger will hold, make eye contact with, feed, and provide care to their newborn within 24 hours of birth.
- 7. Your interventions should focus on maintaining adequate pain relief, support of the incision with a pillow when coughing to promote expulsion of secretions, and deep breathing in conjunction with adequate and continuous pain control. The woman needs a combination of pain control and respiratory management to clear her airway of secretions most effectively. Interventions should also be included to monitor her respiratory status; compare those data with her baseline data. Write four to six specific interventions with these criteria in mind.

## **Check Yourself**

1, b; 2, c; 3, b; 4, d; 5, a

# **CHAPTER 3**

# **Learning Activities**

- 1. e, f, c, d, h, g, a, b
- 2. (a) A decision is made by using ethical principles and moral rules, without weighing other factors that may have a bearing on the situation. (b) Analyzes the benefits and burdens of a course of action in making an ethical decision; actions may vary according to the situation. (c) Each person has rights for making a decision according to the human rights model.
- 3. (a) Doing or promoting good for others. (b) Avoiding causing harm to others. (c) The right to self-determination, including right to respect, privacy, and information needed to make decisions. (d) Principle that all people should be treated fairly and equally. Draw from your own experiences to give examples, which may be from your clinical experiences or from other life experiences.
- 4. (a) A woman can obtain an abortion at any time. (b) The state can regulate abortions only to protect the woman's health. (c) The state can regulate abortions, except when the mother's life might be jeopardized by continuing the pregnancy.
- 5. The working poor have jobs, but their wages barely meet daily needs. They may have no insurance coverage in their jobs, or the high cost of coverage may be more than they can pay and meet their daily needs. They often have little or no money in savings.
- 6. Low-birth-weight infants are more likely to be born to women who did not have prenatal care. Their care and perhaps long-term dependence on technology cost taxpayers millions of dollars. Late preterm births could be more costly because more subtle problems may emerge that extend the cost of their care or result in readmission for later problems. Check for most recent data on costs of late preterm birth.
- 7. (a) Each state has a nurse practice act that defines what a nurse legally can and cannot do. It is the nurse's responsibility to know his or her state's nurse practice act and practice within those guidelines. (b) States that recognize multistate licensure allow a nurse to practice nursing in the state that issued the license and in states that have agreed to recognize that state's license. (c) Standardized procedures allow nurses with specific education and training to assume duties commonly considered to be part of medical practice. (d) Professional associations describe the standards of care that consumers can expect from practitioners. These specific standards vary according to the practice area. Standards for perinatal and women's health nurses are typically set by AWHONN (Association of Women's Health, Obstetric and Neonatal Nurses). (e) Agency policies set more detailed standards of practice that apply to that specific agency. A nurse who practices in that setting should be familiar with those policies.
- 8. (a) The nurse must have had a duty to provide care or act on behalf of the client. For example, a nurse

should regularly assess the fetal heart and uterine contractions on a fetal monitor strip and take action according to standard practice. (b) The nurse must fail to conform to expected standards of care. For example, the nurse failed to assess the fetal heart and uterine contractions or failed to take appropriate actions. (c) Actual harm came to the client (fetus) because of the nurse's breach of duty. For example, the fetal heart rate decreased to a range of 70 to 80 beats per minute (bpm). Contractions were excessive, and the nurse took no action. (d) The breach of duty (action or inaction) must be proved to be the cause of harm. For example, a jury finds that the child's resulting developmental delay was caused by the nurse's failure to take standard steps to improve fetal oxygenation and reduce excessive contractions.

- 9. (a) The person must be able to think through a situation and make rational decisions when given the facts. (b) The person must be told what the treatment entails and the expected results. Side effects, benefits, and other options must also be disclosed. (c) The information must be presented in a manner that is comprehensible to the person. Interpreters must be used, if needed. (d) Only the person can give consent, and this consent must be voluntary rather than forced.
- 10. The statute of limitations for filing a lawsuit involving a newborn may be many years. The nurse cannot rely on memory of the event but must document in a clear, legible, objective, and complete manner so that the condition of the client and the care given will be clear at a much later date.

# **Check Yourself**

1, a; 2, a; 3, d; 4, a

### **CHAPTER 4**

# Learning Activities

- 1. e, a, b, f, c, d
- An unknown area of the brain prevents the young child's hypothalamus from responding to estrogen and testosterone secretion by the ovaries or testes. Without gonadotropin-releasing hormone from the hypothalamus, further estrogen or testosterone secretion ceases.
- 3. Puberty
- 4. (a) Breast development; (b) 8, 13; (c) 2 to 2.5.
- 5. (a) Growth of the testes; (b) 1 year after testicular growth.
- 6. Boys begin their growth acceleration slightly later than girls. Testosterone's effect on closing the epiphyses of the long bones is not as strong as estrogen's effect. Thus, boys start their pubertal growth spurt later (when they are taller) and continue growing in height longer than girls.
- 7. (a) Longitudinal fibers: importance—expel the fetus at birth; location—fundus. (b) Interlacing fibers: importance—compress blood vessels to prevent

hemorrhage after birth; location—middle layer. (c) Circular fibers: importance—prevent reflux of menstrual blood from the uterus into the fallopian tubes, control entry of the embryo into the uterus for implantation, and retain the fetus until proper time for birth; location—constriction around fallopian tubes and internal cervical os.

- 8. Fallopian tubes
- (a) Female ova are produced only during prenatal life.
   (b) Male spermatozoa are produced continuously after puberty.
- 10. d, c, a, a, i, e, j, h, f, b, g
- 11. (a) Estrogen and progesterone levels fall just before menstruation, causing increasing secretion of follicle-stimulating hormone (FSH) and luteinizing hormone (LH) by the anterior pituitary; follicles mature with increasing estrogen secretion until one follicle outgrows all others. (b) Marked increase in LH secretion, slight fall in follicular estrogen, and rise in follicular progesterone secretion; final maturation and release of the most mature ovum. (c) The corpus luteum secretes progesterone to prepare the endometrium for a fertilized ovum; the corpus luteum will persist and continue to secrete progesterone if it receives a signal (human chorionic gonadotropin) from a fertilized ovum. Otherwise, progesterone secretion falls and menstruation occurs.
- 12. (a) Cells of the basal layer of the endometrium multiply; endometrial glands form; spiral arteries and endometrial veins elongate. (b) Endometrium continues to thicken; substances are secreted to nourish an embryo if one implants. (c) Vasospasm occurs if the corpus luteum stops producing estrogen and progesterone, causing the endometrium to become necrotic. The necrotic layer separates from the basal layer to produce menstrual flow.
- 13. Tight underwear keeps the testes very near the body, possibly overheating them and suppressing normal sperm development.

# Labeling

Refer to these figures in the text to complete this exercise: 1, 4-1; 2, 4-2 and 4-3; 3, 4-5; 4, 4-6; 5, 4-8; 6, 4-9.

## **Check Yourself**

1, b; 2, d; 3, b; 4, b; 5, d; 6, a; 7, c; 8, d; 9, d; 10, a; 11, b; 12, c; 13, a

# **CHAPTER 5**

# **Learning Activities**

- 1. c, e, i, d, a, b, h, j, g, f
- 2. DNA is the basic building block of genes. It resembles a ladder, with a sugar and phosphate group forming the sides of the ladder and pairs of nitrogen bases forming the rungs. Specific segments of DNA form a gene, and multiple genes form a chromosome.

- 3. In any order: (a) measuring the products they direct the cells to produce. (b) Direct study of the DNA.(c) Analyzing the gene's linkage with another gene that can be studied in one of the other two ways.
- 4. (a) Blood; (b) skin cells; (c) hair follicles; (d) fetal cells.
- 5. (a) Knowing risk; (b) basing reproductive decisions on more accurate and specific information; (c) identifying risk and therapy to reduce risk; (d) possible gene therapy; (e) modifying tumor therapy; (f) individualizing a person's treatment or medications.
- 6. (a) Implications for others in family, privacy issues; (b) knowledge often precedes treatment; (c) identification of genetic problems may reduce self-esteem, increase guilt, lead to excess caution or greater risk taking; (d) presymptomatic identification of a problem may increase long-term anxiety; (e) partner choice could be affected.
- (a) White blood cells; (b) skin fibroblasts; (c) bone marrow cells; (d) fetal cells from the chorionic villi or from amniotic fluid.
- 8. Cells must be living and dividing for chromosome analysis during metaphase of cell division. Temperature extremes, blood clotting, or use of improper preservatives can kill the cells. Fluorescent in situ hybridization does not require active cell division.
- 9. (a) The child must receive a copy of the autosomal dominant gene from a parent who is affected or has had a mutation in the germ cell; no gender difference. (b) The child must receive a copy of the autosomal recessive gene from each parent; no gender difference. (c) The child must receive the abnormal gene from the mother. Females are carriers; males are affected because they do not have a compensating normal X chromosome, as do females.
- 10. (a) Numeric—a single chromosome missing or added in every cell or multiple sets of chromosomes.(b) Structural—part of the chromosome is missing or duplicated, or the DNA is rearranged.
- 11. (a) Those that are present and detectable at birth; (b) single, isolated defects.
- 12. Any sequence is acceptable. (a) Number of affected close relatives; (b) severity of disorder in affected family members; (c) gender of affected persons; (d) geographic location; (e) season.
- 13. (a) Be immunized or avoid situations in which the potential for acquiring infection is higher. (b) Eliminate use of nontherapeutic or nonessential drugs and other substances; use alternative therapeutic drugs, if possible; use lowest possible dose. (c) Perform during the first 2 weeks after a menstrual period, delay nonurgent procedures until after birth, and shield the abdomen as much as possible if unable to delay the procedure. (d) Avoid or limit exposure, especially at public facilities.
- 14. (a) Identifying those who can benefit from genetic counseling based on histories and physicals.(b) Identifying those who might benefit from counseling and providing support for their decision

making; teaching; helping them deal with abnormal results. (c) Evaluating the family's perception of any problem; helping them understand diagnostic tests; reinforcing correct information; correcting misunderstandings; listening; making referrals to lay support groups. (d) Reducing stress by making referrals to appropriate support services and lay support groups.

### **Check Yourself**

1, b; 2, d; 3, b; 4, c; 5, a

#### **CHAPTER 6**

- 1. c, a, g, b, d, i, h, j, f, e
- Mitosis: (a) somatic cell; (b) 46 chromosomes (44 autosomes and two sex [X and Y or two X] chromosomes). Meiosis: (a) gamete (reproductive cell); (b) 23 chromosomes (22 autosomes and an X [in a sperm or ovum] or a Y [only in a sperm]).
- Crossing over allows genetic variation while keeping the total number of chromosomes correct.
- 4. See Table 6-1, p. 74, to complete this exercise.
- 5. (a) The zona pellucida prevents other sperm from entering. (b) The cell membranes of the ovum and sperm fuse and break down. (c) The ovum completes its second meiotic division.
- 6. In any order: (a) good blood supply; (b) thick uterine lining; (c) interlacing muscle fibers to limit postbirth blood loss
- 7. See Table 6-3 on p. 82 to complete this exercise.
- 8. See Table 6-2 and the text on pp. 79-81 to answer this question. (a) 4 weeks; (b) 6 weeks; (c) 10 weeks; (d) close, 10 weeks; reopen, 26 to 28 weeks; (e) 6 weeks; (f) 12 weeks; (g) 16 to 20 weeks; (h) 20 weeks; (i) 26 weeks.
- 9. (a) Creamy skin covering to lubricate and protect fetal skin from amniotic fluid. (b) Fine downy hair that helps vernix adhere to the skin. (c) Heatproducing fat found in back of the neck, behind sternum, and around kidneys. (d) Surface-active lipid substance that helps alveoli remain slightly open between breaths to ease the work of air breathing.
- 10. Fertilization age is calculated in weeks from the actual time of conception. Gestational age is calculated from the first day of the woman's last menstrual period. Gestational age is approximately 2 weeks longer than fertilization age.
- 11. (a) High fetal hemoglobin and hematocrit levels give the fetus more oxygen-carrying capacity; fetal hemoglobin also can carry 20% to 50% more oxygen than adult hemoglobin. (b) Fetal carbon dioxide quickly diffuses into the mother's blood, causing her blood to become more acidic and fetal blood to become more alkaline; this allows fetal blood to combine with oxygen more readily.

- 12. (a) Provides the newborn with temporary passive immunity to diseases to which the mother is immune. (b) Maternal blood type antibodies may cross the placenta and destroy incompatible fetal erythrocytes.
- 13. (a) Causes persistence of the corpus luteum to maintain estrogen and progesterone secretion during early pregnancy and causes fetal testes to secrete testosterone to stimulate development of normal male reproductive structures. (b) Promotes normal growth and nutrition of the fetus, stimulates maternal breast development, and makes more glucose available to fetus by reducing maternal insulin sensitivity and glucose utilization. (c) Causes uterine and breast enlargement, growth of the ductal system of the breasts, and enlargement of fetal external genitalia. (d) Changes endometrium into decidua to nourish conceptus before placenta is established; reduces uterine contractions; may cause the mother's immune system to tolerate the fetus better; acts with estrogens and other hormones to cause growth of the breasts, budding of the alveoli that secrete milk, and development of the secretory characteristics in the alveolar cells of the breasts.
- 14. (a) Cushions fetus from impacts. (b) Provides stable temperature. (c) Promotes normal fetal growth and development (promotes symmetric development, preventing membrane adherence, and allows fetal movement).
- (a) Carries oxygenated blood and nutrients from the placenta to the fetus. (b) Carry deoxygenated blood and waste products from the fetus to the placenta.(c) Protects the cord vessels from stretching or pressure that would interrupt flow.
- 16. See Figure 6-9, A & B, p. 89, to complete this exercise.
- 17. (a) As the infant breathes, resistance to blood flow to lungs falls and the foramen ovale closes; tissue proliferation causes it to fill in the septum between the right and left atria. (b) Rising arterial oxygen levels cause constriction; becomes a ligament. (c) Cessation of umbilical cord blood flow with birth causes it to become nonfunctional; becomes a ligament.
- 18. (a) Monozygotic, one ovum and one sperm; dizygotic, two ova and two sperm. (b) Monozygotic, identical genes; dizygotic, like any other siblings. (c) Monozygotic, same gender; dizygotic, may be same or different genders. (d) Monozygotic, no hereditary influence known; dizygotic, maternal age and hereditary and ethnic tendencies often found. (e) Monozygotic, numbers of amnions and chorions vary according to the time when the inner cell mass divides in two, but most often two amnions and one chorion; dizygotic, always has two amnions and two chorions.

1, c; 2, a; 3, c; 4, b; 5, a; 6, d

### **CHAPTER 7**

- 1. h, b, a, f, c, e, d, g
- 2. Refer to Figure 7-1, p. 74, and the text to complete this exercise.
- 3. (a) 12 weeks; (b) 16 weeks; (c) 20 weeks; (d) 36 weeks.
- 4. (a) Bluish-purple color that often extends to the vagina and labia; cause is hyperemia. (b) Cervical softening because of decreased collagen in the cervical connective tissue. (c) Increased secretion of mucus from cervical glands fills the cervical canal; blocks ascent of bacteria from the vagina. (d) Mixture of cervical mucus and a small amount of blood from disruption of the mucus plug and small capillaries of cervix.
- 5. (a) Bluish-purple color (as in Chadwick's sign), thickening of vaginal mucosa, prominence of rugae, heightened sexual interest. (b) Greater pliability and distensibility of vagina. (c) Increased acidic vaginal discharge that retards growth of bacteria but favors growth of *Candida albicans* (yeast).
- 6. (a) Progesterone maintains the endometrial layer so that the fertilized ovum can implant and relaxes the smooth muscles of the uterus, preventing contractions. It also helps prevent tissue rejection of the fetus. (b) Corpus luteum; placenta.
- 7. (a) Melasma, or mask of pregnancy, a brownish pigmented area of the forehead and cheeks. (b) Areolae and nipples darken. (c) Linea nigra, a pigmented line, extending from the top of the fundus to the symphysis.
- 8. Darkening of the areolae and nipples; increased breast, nipple, and areola size; nipples become more erect; Montgomery's tubercles become prominent; increased vascularity and growth of ducts, lobes, lobules, and alveoli; presence of colostrum by 16 weeks gestation.
- 9. (a) Changes in heart sounds begin between 12 and 20 weeks of gestation and end 2 to 4 weeks after birth. (b) They may include splitting of the first heart sound and a systolic murmur heard at the left sternal border. There may also be a third heart sound
- 10. Physiologic anemia of pregnancy is caused when plasma volume expands more than red blood cell volume, diluting the red blood cells and causing a fall in hemoglobin and hematocrit levels. It is not a true anemia.
- 11. When the pregnant woman lies in the supine position, the heavy uterus partially occludes the aorta and inferior vena cava, decreasing return blood flow to the heart. The woman may feel faint, lightheaded, dizzy, nauseated, or become unconscious for a short time; placental blood flow may also be reduced. Prevention or treatment is to position the woman on her side or with a pillow under one hip.

- 12. Blood flows to the uterus and placenta, increases to the kidneys, skin, and breasts. Supine hypotension may decrease blood return from the extremities to the heart.
- 13. See pages 75-77 in your text to complete this chart.
- 14. Increased fibrinogen and clotting factors offer protection from excess blood loss but also predispose the woman to thrombus formation.
- 15. The pregnant woman breathes more deeply, and airway resistance is reduced by progesterone and prostaglandins.
- 16. The growing uterus eventually lifts the diaphragm and reduces lung expansion. The respiratory center becomes more sensitive to carbon dioxide, and the mother hyperventilates slightly.
- 17. Vasocongestion from estrogen's effects causes increased vascularity and edema, leading to nasal stuffiness, nosebleeds, and voice changes. It can also result in ear fullness.
- 18. Relaxation of the lower esophageal and gastric sphincters, decreased gastric motility, upward displacement of the stomach, and increased intraabdominal and intragastric pressure allow stomach acids to move into the esophagus, causing heartburn.
- 19. Hypotonia prolongs emptying time of the gallbladder and allows bile to become thicker, increasing the risk of gallstone development.
- 20. Bladder tone decreases, and bladder capacity increases; the ureters, calyces, and renal pelvis may dilate, and flow of urine through the ureters is partially obstructed, leading to stasis of urine and time for bacteria in the urine to multiply. Increased excretion of glucose and other nutrients in the urine provides a good medium for growth of bacteria.
- 21. Maternal absorption of calcium doubles during pregnancy to provide for fetal needs. Although calcium is transferred to the fetus, the amount is small compared with total calcium stores and does not affect bone mass.
- 22. The fetus draws on maternal glucose, which reduces the mother's glucose levels. During the second half of pregnancy, hormones (e.g., human chorionic somatomammotropin, prolactin, estrogen, progesterone, cortisol) reduce the maternal tissue sensitivity to insulin. The mother's blood glucose level rises to make more available for the fetus. The woman normally responds by increasing insulin production. Some women develop gestational diabetes.
- 23. See Table 7-2, p. 84 to complete this exercise. Presumptive indicators are the least reliable because they are often caused by other conditions. They are usually, but not always, subjective signs. Probable indicators are stronger evidence but still may have other causes. Positive indicators are those caused only by pregnancy.
- 24. (a) Placental blood flow sounds, corresponding to maternal heart rate and rhythm. (b) Umbilical cord blood flow sounds, corresponding to fetal heart rate and rhythm.

- 25. 9 to 12 weeks; (b) 18 to 20 weeks.
- 26. Gravida refers to the number of times a woman has been pregnant for any amount of time. Para refers to the number of pregnancies that have delivered at 20 or more weeks of gestation, regardless of the number of infants or whether the infant was born alive or stillborn.
- 27. (a) November 11; (b) May 9.
- 28. Risk factors that were not apparent at previous assessments may appear later in the pregnancy.
- 29. Protein, glucose, ketones, bacteria
- 30. (a) Uterine size is larger than expected for the length of gestation. (b) Fetal movements are more numerous, which the woman who has had a previous pregnancy is more likely to notice. (c) Weight gain is greater because of greater uterine growth, increased blood volume and amniotic fluid, and presence of more than one fetus.
- 31. (a) A 500-mL increase in blood volume over the singleton pregnancy occurs in a twin pregnancy. (b) Cardiac workload is higher because of increased blood volume. (c) Greater diaphragm elevation increases dyspnea. (d) Greater compression of aorta and inferior vena cava causes earlier and more pronounced supine hypotension. (e) Greater ureter compression increases edema and proteinuria. (f) Pressure on bowel increases constipation and hemorrhoids.
- 32. See "Pregnant Women Want to Know," pp. 94-95, to complete this exercise.
- 33. See pp. 98-100 in your text to complete this exercise. Practice how you would really say this if you were teaching a client.

1, b; 2, a; 3, d; 4, b; 5, d; 6, a; 7, c; 8, a

# **Case Study**

- 1. Gravida 5, para 3, abortions 1. G = 5; T = 2; P = 1; A = 1; L = 3.
- 2. January 12.
- 3. 18 weeks.
- 4. Katherine's fundal height is expected at 20 weeks, and her gestation is 18 weeks by dates. It is possible that her pregnancy is more advanced than dates would indicate, she may have hydramnios, or she could be carrying more than one fetus. However, there is a margin of 3 cm in the measurements, so the fundal height may be normal.
- 5. The demands of her children are a probable cause for the delay in seeking prenatal care. In addition, she may think that she does not need early prenatal care because of her past experience. She may believe that pregnancy is not an illness and it does not demand special care. Transportation and child care are other possible problems that might interfere with future visits. In addition, she may have a low income and not have money or insurance for prenatal care.
- 6. Risk factors for Katherine include her age (>35 years), multiparity (>four pregnancies), low prepregnancy

- weight, and smoking. If she is in the lower socioeconomic group, this also increases her risk. Other risk factors may be discovered during the physical examination or from the results of laboratory studies.
- 7. Hemoglobin and hematocrit (H&H) or complete blood count; blood typing and Rh factor with antibody screen; VDRL (Venereal Disease Research Laboratories test) or RPR (rapid plasma reagin); rubella titer; hepatitis B screen, Pap test, urinalysis (or just a screen [dipstick] for protein, glucose, ketones, and bacteria). An HIV (human immunodeficiency virus) screen is often offered. Other tests may be performed based on Katherine's ethnicity (e.g., for sickle cell trait), risk factors, and medical and obstetric history.

#### **CHAPTER 8**

- 1. c, e, f, g, d, a, b
- (a) Uncertainty and anxiety to determine whether pregnancy has occurred, ambivalence, focus on the self.
   (b) Focus on the fetus, narcissism, introversion, focus on body changes, possible changes in feelings of sexuality.
   (c) Feelings of vulnerability, fantasies or nightmares, increased dependence, desire to see the baby, worry about labor, being anxious for the pregnancy to end.
- 3. Increase in uterine size, weight gain, breast changes, ultrasound images, fetal movements (quickening), hearing the fetal heartbeat.
- 4. May be heightened or reduced. Freedom from worry about contraception may increase desire but nausea, breast tenderness, and fatigue may decrease desire. The woman may be more responsive because pelvic vasocongestion heightens sensitivity and lubricates the vaginal area. Fear of miscarriage, harming the fetus, or causing discomfort may suppress sexual desire in either partner. The woman may feel less attractive, or her partner may find her less attractive at this time. Sexuality during pregnancy may be encouraged or taboo in the couple's culture.
- 5. (a) The fetus seems vague and unreal, rather than seeming like a baby to her. (b) The woman perceives the fetus as real and needing her protection and has a growing sense of the fetus as a separate person. (c) The woman wants to see her baby and get to know the baby as a separate being.
- 6. It makes the fetus seem much more like a separate being rather than a part of the woman's body.
- 7. They help the woman learn more about the role of a pregnant woman or a mother.
- 8. When she becomes a mother, the woman must give up life as a carefree woman and loses spontaneity to go places and do things without planning.
- (a) Seeking safe passage for herself and her baby.
   (b) Securing acceptance of herself and her baby from significant others.
   (c) Learning to give of herself to others.
   (d) Developing attachment to the unknown child.

- 10. (a) Grappling with reality of pregnancy and a new child. (b) Struggling for recognition as a parent.(c) Making an effort to be seen as relevant to the childbearing process.
- 11. (a) Age, including whether they are still working and whether they believe they are old enough to be grand-parents. (b) Other grandchildren—excitement about the first, but less enthusiasm for subsequent grandchildren. (c) Perception of their role as grandparents—are they a source of information and support or are professionals the experts? Do they want to be very involved or less involved with grandchildren?
- 12. (a) Make any changes in sleeping areas before the infant arrives; prepare others for the toddler's feelings of resentment and jealousy; reassure the toddler frequently of parents' love. (b) May need help in understanding what a newborn is like and that the baby will not be a playmate; need assurance of parents' love; sibling classes are helpful. (c) Enlist their help in preparing for the baby, give information about growth and changes in the fetus, and give them time alone with parents. (d) Involve them to the extent they are comfortable, because they may be embarrassed by their parents' obvious sexuality, may be preoccupied with their own issues, or may look forward to the infant.
- 13. (a) May have difficulty putting aside her own desires for the well-being of an infant; must give of herself before developmentally prepared to do so. (b) May grieve for the exclusive relationship with first child; concern about having enough time and energy to spread around; concern about acceptance of new infant by other child or children. (c) May need more social services, may not follow good health practices. (d) May be low income and have late prenatal care; must enlist others to provide support that a partner would provide, may need social services (e.g., Special Supplemental Food Program for Women, Infants, and Children [WIC]).
- 14. (a) Affluent families are future-oriented because their income provides security to meet their needs and prepare for their children easily. (b) Middle-class families have adequate income and work to obtain health insurance to cover medical care; they are also future-oriented. (c) Working poor families can barely meet today's needs because of low-paying jobs, so they often delay health care needs until they cannot be ignored; they may have unstable housing and food situations. (d) The newly poor are unaccustomed to such uncertainty about the future; they have future-oriented attitudes, but job loss places them in need of public assistance, which they often find distressing.
- 15. Financial; long wait for initial visit; inability to get appointment outside of work hours; lack of transportation or child care; unsympathetic attitude of some health care workers; fear that the pregnancy will be confirmed; belief that prenatal care is unimportant.

- 16. Health beliefs about how to maintain health, the role of fate, illness prevention, how to restore health; modesty; female genital cutting; language differences; communication styles; who should make health care decisions; eye contact; touch; orientation to time.
- 17. Identification of and sensitivity to family beliefs that may differ from those of the nurse, explanation of recommendations made, compromise to find the best solution that will maintain health and the family's needs.

1, b; 2, c; 3, a; 4, d; 5, d; 6, a

### **Case Study**

- 1. Inadequate financial resources may have been an important reason why Sara delayed prenatal care because she has limited income of her own and may be unable to depend on her parents for money. In addition, she has no partner support and apparently feels isolated. Embarrassment and fear of her family's response, especially because she has five siblings, may also play a part. Because she did not know what to do, she may have simply done nothing.
- Potential conflicts include Sara's late entry into prenatal care, possible erratic clinic visits, and possible noncompliance with professionals' recommendations.
- Financial assistance, nutritional consultation and assistance, transportation, and other social services to help her continue her education and become selfsupporting.
- 4. Sara is more likely to be poor because she has ended her education early. She has an increased risk of having more children soon, and her children also have a greater likelihood of ending their educations early and being poor. She is also at risk for obstetric complications. Although Sara is at higher risk for these problems, they do not have to occur. Appropriate intervention may prevent or reduce these risks.

# **CHAPTER 9**

- 1. d, b, j, h, e, c, i, a, f, g
- 2. Low birth weight, preterm birth, small-for-gestationalage infants, failure to begin breastfeeding.
- 3. Increased birth weight, gestational diabetes, prolonged labor, birth trauma, asphyxia, cesarean birth, low Apgar scores, hypoglycemia, overweight children, postpartum weight retention.
- 4. Spontaneous abortion, gestational diabetes, gestational hypertension, preeclampsia, prolonged labor, cesarean birth, congenital anomalies, fetal demise, macrosomia, postpartum hemorrhage, wound complications, thromboembolic disorders, other postpartum complications

- 5. A woman may have adequate calorie intake and gain sufficient weight yet have inadequate intake of important nutrients such as protein, iron, and folic acid. This may result in maternal anemia, inadequate fetal stores, or neural tube defects.
- 6. 145 lb divided by 60 inches (squared) multiplied by 703 equals 28.3. The woman is in the overweight category.
- 7. (a) Gain, 11.5 to 16 kg (25 to 35 lb); (b) gain, 12.5 to 18 kg (28 to 40 lb); (c) gain, 7 to 11.5 kg (15 to 25 lb); (d) gain, 5 to 9 kg (11 to 20 lb).
- 8. 0.5 to 2 kg (1.1 to 4.4 lb); 0.35 to 0.5 kg (0.8 to 1 lb).
- 9. Refer to Figure 9-1, p. 124 to complete this exercise.
- 10. (a) 4; (b) 4; (c) 9.
- 11. 0; 340; 452; 330; 400.
- 12. 46; 71.
- 13. A, D, E, and K.
- 14. Lack of folic acid just before conception and during the early weeks of pregnancy can cause neural tube defects in the fetus. Sources include green leafy vegetables, legumes, orange juice, asparagus, spinach, and fortified cereals and pasta.
- 15. Legumes, nuts, dark green leafy vegetables, broccoli, dried fruit, salmon or sardines with bones, tofu.
- 16. Women may take higher doses of supplements than recommended. Excessive amounts of one vitamin or mineral may reduce absorption of others; high doses of some (e.g., vitamin A) are toxic; a false sense of security may develop that causes the woman to eat a less healthful diet.
- 17. 8 to 10; 64 to 80; limit carbonated drinks, coffee, tea, and high-sugar juice drinks.
- 18. (a) 7 to 9 oz with at least half from whole grains; (b) 3 to 3.5 cups; (c) 2 cups; (d) 3 cups; (e) 6 to 6.5 oz; (f) 6 to 8 tsp.
- 19. Yin (cold) and yang (hot) apply to foods and conditions in many cultures, influencing what the woman eats during her pregnancy. She will balance a hot condition such as pregnancy by eating cold foods, and vice versa. Foods included in one category for one culture may not be included in that category in another culture.
- 20. (a) Sour foods, fruits, noodles, spinach, mung beans. (b) Fish, excessively salty or spicy foods, alcohol, rice, unfamiliar foods. (c) Hot foods, such as rice with fish sauce, broth, salty meats, fish, chicken, eggs, and hot drinks. (d) Increase in dark green leafy vegetables increases calcium, iron, magnesium, folic acid; tofu to increase calcium and iron; broth from vinegar-soaked pork or chicken bones increases calcium; meat or poultry intake increases protein, iron, vitamin B<sub>6</sub>, and zinc.
- 21. (a) Pregnancy is considered hot, and the postpartum period is considered cold, so diet is adjusted to balance. (b) Foods include dried beans, rice, corn, tortillas, cheese, chili peppers, tomatoes, viandas, guavas, papaya, mango, and eggplant. (c) Diet is high in fiber and complex carbohydrates but also high in fat and calories (overweight is a problem).

- 22. (a) Milk, cheese, eggs, tofu, iron-fortified cereal, whole wheat bread, brown rice, tortillas, fruits and vegetables, juice, dried beans or peas, peanut butter, infant formula. (b) Income of 185% of the federal poverty level or lower; eligible throughout pregnancy and for 6 months postpartum if formula feeding or 1 year if breastfeeding; children until age 5 years if at risk for poor nutrition.
- 23. (a) Combine vegetable foods (such as grains with legumes) that have complementary amino acids within a meal or within a day, or eat small amounts of complete protein foods (e.g., cheese). (b) Calciumfortified juices or soy products such as tofu, or supplement. (c) Vitamin B<sub>12</sub>–fortified foods or supplement.
- Nausea, bloating, flatulence, diarrhea, and intestinal cramping.
- 25. Frequent small meals; reduce fatty foods; drink liquids between meals; protein snack at bedtime; carbohydrate food before getting out of bed in the morning.
- 26. Fears about gaining weight may resurface during pregnancy or the postpartum period. The nurse should watch for inadequate weight gain and should teach the woman the expected gain and expected postpartum weight loss.
- 27. She may begin pregnancy with a nutritional deficit if she has had several pregnancies, especially if they are closely spaced. Meeting nutritional and other needs of her family may take priority over her own needs.
- 28. She needs to eat enough to supply all the fetuses as well as meet her own needs. She needs 300 extra calories daily for each fetus and may need added vitamin-mineral supplementation.
- 29. (a) Obtaining substance is more important than eating well, and she may lack money for food. (b) Smoking decreases appetite; needs a vitaminmineral supplement because some nutrients may not be absorbed. (c) Deficient ability to absorb and use vitamin B<sub>12</sub>, thiamine, folic acid, and magnesium; alcohol may replace food in the diet; needs vitaminmineral supplement.
- 30. (a) Increases appetite, but women may not eat foods of good quality. (b) Alters metabolism and may lead to malnutrition. (c) Appetite suppressant; vasoconstriction reduces nutrient flow to fetus; tendency to drink more alcohol or caffeine-containing beverages. (d) Depresses appetite.
- 31. Young girls who are still growing may add weight and fat to their own bodies instead of to the fetus, resulting in a smaller infant. Maternal growth may adversely affect blood flow to the placenta and transfer of nutrients to the fetus.
- 32. Focus only on necessary changes; ask for the teenager's input; help her make changes that still keep her diet similar to that of her peers; show accepting relaxed attitude and willingness to listen.
- 33. (a) Adolescents may be deficient in iron and vitamins A and C. (b) The woman's milk may be low in

- vitamins  $B_{12}$  and D. (c) Needs calcium and vitamin D from other sources.
- 34. (a) Avoid alcohol in general; occasional single glass of alcoholic beverage may not be harmful; larger amounts may reduce milk ejection reflex and be harmful to infant. Avoid breastfeeding for 2 hours after drinking alcohol. (b) Limit intake to the equivalent of two or three cups of coffee; excess can make the infant irritable. (c) Drink 8 to 10 glasses or more according to thirst (excluding caffeinated beverages).
- 35. A 24-hour diet history helps determine the woman's usual intake, foods she likes or dislikes, and areas of deficiency.

1, c; 2, c; 3, a; 4, d; 5, c; 6, b; 7, a; 8, d; 9, d

### **Case Study**

- 1. Low hemoglobin (10.3 g/dL).
- 2. Anemia is a problem because of Maria's low hemoglobin level at her initial visit and the close spacing of her children. Inadequate calcium intake is another problem because she may be lactose intolerant. Continued excess weight gain may occur. Refer to Table 9-5, p. 129, and Box 9-1, p. 129, for food sources of iron and nondairy calcium.
- 3. The nurse should consider whether Maria adheres to hot and cold foods during childbearing. If Maria does not speak and read English, a fluent Spanishspeaking interpreter is ideal to help her understand her nutritional needs. If she reads Spanish, pamphlets in Spanish may be helpful. Maria may also need referral to the Special Supplemental Food Program for Women, Infants, and Children (WIC) program if her income is low.

# **CHAPTER 10**

- 1. h, g, d, e, c, i, b, f, a
- (a) Confirm pregnancy and its location, gestational age, whether pregnancy is multifetal; confirm fetal viability; adjunct to chorionic villus sampling; identify fetal markers that suggest major anomalies.
   (b) Confirm fetal viability, gestational age and growth; locate placenta; determine fetal presentation and anatomy; evaluate amniotic fluid volume and fetal movement; adjunct to amniocentesis and percutaneous umbilical blood sampling; evaluate umbilical cord.
- Transabdominal; elevates the uterus and displaces the gas-filled intestines if needed; discomfort in bladder area when scanned.
- 4. Accurate gestational age is needed for best maternal serum alpha-fetoprotein evaluation, to identify intrauterine growth restriction, or if there is a question about the expected date of birth. It is most accurately assessed during the first trimester by measuring the

crown-rump length. During the last half of pregnancy, gestational age is assessed by several measurements, including the biparietal diameter, femur length, and abdominal circumference. From 24 to 32 weeks of gestation, two or three serial ultrasound measures taken 2 weeks apart can better establish gestational age when compared with standard fetal growth curves.

- 5. Refer to Box 10-3 on p. 169.
- 6. Multiple-marker screening includes maternal serum alpha-fetoprotein, human chorionic gonadotropin, unconjugated estriol, and sometimes inhibin A levels. Screening increases the detection of trisomies, such as trisomy 18 and trisomy 21. Follow-up for abnormal levels may include amniocentesis with karyotyping.
- 7. 10; 12; preliminary results in 2 to 3 hours; 2 to 4 days for improved quality of test results; 7 days for tissue culture analysis; varying time of results for tests other than karyotyping.
- 8. Pregnancy loss, infection, limb reduction defects, Rh sensitization, expense, unexpected need for added tests.
- 9. (a) Refer to Box 10-4 on p. 172 to answer this question. (b) Evaluate fetal lung maturity; identify fetal hemolytic disease.
- 10. Ratio of 2:1; diabetes mellitus.
- 11. (a) Presence in the amniotic fluid confirms fetal lung maturity. (b) Determines surfactant content in amniotic fluid. All tests may be affected by the presence of blood or meconium in the fluid.
- 12. Three to 7 days for chromosome analysis, depending on the test. More rapid results may include analysis using DNA or fluorescent (fluorescent in situ hybridization [FISH]) probes, or spectral karyotyping. Time required to test for specific disorders varies.
- Pregnancy loss, fetal hemorrhage if the placenta or cord is pierced, Rh sensitization.
- 14. (a) Management of Rh disease; genetic studies; diagnosis of abnormal fetal blood clotting factors; treatment of fetal blood diseases or delivery of therapeutic drugs that cannot be delivered to the fetus in another way. (b) Bradycardia, prolonged bleeding, cord laceration, cord hematoma, thrombosis, thromboembolism, preterm labor, preterm rupture of membranes, maternal blood sensitization.
- 15. VAS identifies whether fetal heart rate (FHR) accelerations occur in response to sound stimulation; it shortens nonstress test (NST) or confirms a nonreactive NST results. VAS can be used in the intrapartum period to clarify questionable findings.
- 16. FHR; uterine contractions.
- 17. Breast self-stimulation, oxytocin infusion.
- 18. (a) Negative (reassuring)—no late decelerations persisting after the contraction ends, although the fetus was stressed by three contractions of at least 40 seconds' duration in a 10-minute period.
  - (b) Positive (abnormal)—late decelerations accompanying at least 50% of contractions, even when fewer than three contractions occur in 10 minutes.

- (c) Equivocal (suspicious)—intermittent late decelerations and significant variable decelerations (sudden decreases in the FHR that quickly return to the baseline).
- (d) Equivocal (hyperstimulation)—FHR decelerations occurring in the presence of contractions that are closer than every 2 minutes or last longer than 90 seconds.
- (e) Unsatisfactory—fewer than three contractions in 10 minutes or a tracing that cannot be interpreted.
- 19. In any order: (a) FHR activity as in the NST; (b) fetal breathing movements; (c) gross fetal movements; (d) fetal tone; (e) amniotic fluid volume.
- During fetal hypoxemia, blood is shunted away from the kidneys and lungs and toward the brain, resulting in a lower amniotic fluid volume. It may indicate chronic fetal hypoxia.

#### **Check Yourself**

1, b; 2, d; 3, a; 4, c; 5, c; 6, b

## **Developing Insight**

1. Figure 10-1, *A:* (a) 125 to 130 bpm; (b) 10 minutes; (c) seven total, four occurring with marked fetal movement (FM); (d) none; (e) 25 to 30 bpm; duration 20 to 30 seconds; (f) reactive: in this 10-minute period, there are at least two accelerations peaking at 15 bpm or more and that have a duration of at least 15 seconds.

Figure 10-1, *B*: (a) 140 to 145 bpm; (b) 10 minutes; (c) none; (d) none; (e) no accelerations to analyze; (f) the test is incomplete because less than 20 minutes have elapsed; however, if there are still no accelerations during the next 30 minutes, the test will be nonreactive; this strip could have caught the fetus in a sleep cycle.

# **Case Studies**

- 1. (a) Pregnancy-induced hypertension may reduce placental perfusion, and delivery of the baby is its only real cure. Amniocentesis is most likely being performed to assess fetal lung maturity. If the lungs are mature, induction of labor is likely. (b) Preamniocentesis care—displacement of uterus with a rolled towel under the hip; assessment of maternal blood pressure and FHRs; ultrasound location of fetus, placenta, and largest pockets of amniotic fluid. Postamniocentesis care—maternal rest with electronic fetal monitoring; caution to avoid strenuous activity for 1 or 2 days; teach to report uterine contractions, vaginal bleeding, leaking amniotic fluid, fever.
- (a) Diabetes is a disorder involving the blood vessels, and there is a possibility that the placental function is impaired because of this maternal condition.
   (b) Findings that suggest normal placental function through the NST include a normal baseline FHR, with long-term variability of at least 10 bpm and two or more FHR accelerations of at least 15 bpm for at

least 15 seconds within a 20-minute time period, with or without fetal movement. (c) The test will probably be repeated at least weekly.

### **CHAPTER 11**

# **Learning Activities**

- 1. c, d, a, g, f, e, b,
- 2. (a) Low-income women may not be able to pay for classes; they may enter prenatal care late or have no prenatal care, or they may miss opportunities even for free classes or may not have transportation to classes. (b) Some want education so that they can participate fully in all decisions related to child-bearing. (c) Some want to obtain skills to help them cope with their fears about pain and the demands of birth.
- 3. A woman must decide which type of health care professional she will use, where she will give birth, who will be with her, interventions she will use during birth, and what types of classes she will attend, if any.
- 4. (a) Nutrition, pregnancy signs, healthy lifestyle, choosing a caregiver, importance of prenatal care, reducing risk factors, effects of pregnancy on relationships. (b) Dealing with discomforts common in early pregnancy, sexuality, what to expect, value of prenatal care, avoiding hazards. (c) Body mechanics, fetal development, working during pregnancy, childbirth choices, postbirth needs of mother and infant.
- 5. (a) Warm-up exercises; (b) low-impact activities; (c) avoiding excessive heart rate elevation.
- 6. (a) Incidence, indications, advantages and risks of elective cesarean birth, options, surgical procedure, postoperative course. (b) Share experiences and feelings; clarify misconceptions, indications, care to expect, ways to participate more fully.
- 7. (a) Increases confidence, gives a chance to rehearse and practice coping techniques. (b) Enhances ability to labor efficiently and with less pain; improved use of all other pain management techniques. (c) Helps the woman respond to pain with a conditioned response of relaxation.
- 8. (a) Fear results in tension, which results in pain. Education and relaxation can reduce fear and therefore pain. (b) The husband is the coach; abdominal breathing and breath control are used; the woman avoids medications. (c) Lamaze uses mental techniques to prevent pain, including conditioned responses to contractions with breathing and relaxation techniques.
- (a) Conserves energy, decreases use of oxygen, and enhances other pain management techniques.
   (b) Stimulates large-diameter sensory nerve fibers and interferes with transmission of pain impulses to the brain via small-diameter fibers.
   (c) Increases concentration and interferes with pain impulse transmission.
   (d) Relieves strain on sacroiliac joint.

- (e) Stimulates thermoreceptors and may reduce pain sensation. (f) Increases mental concentration and interferes with pain impulses. (g) Directs thoughts away from contraction. (h) Enhances relaxation with pleasant thoughts. (i) Increases relaxation and helps pace breathing, blocks out other noise. (j) Enhances relaxation, reducing muscle tension and pressure on the abdomen.
- 10. Some labor partners take an active role, being involved in all aspects of birth. Some feel helpless and look to others to support the woman or to tell them how to be helpful. Some believe that men should be present but should not actively participate. Their presence alone offers a form of support.
- 11. (a) Alerting the mother to oncoming contraction to prepare for breathing, telling her when contraction peak has passed. (b) Turning down lights, suggesting use of music or other distractions. (c) Offering ice chips, wiping the mother's face with a cool cloth, using cold or warm packs, helping with position changes, applying sacral pressure or back rubs, giving positive feedback, coaching in learned breathing techniques.

### **Check Yourself**

1, b; 2, a; 3, c; 4, d; 5, c

# **CHAPTER 12**

- 1. h, f, b, c, e, g, d, a
- 2. (a) Contractions must be stronger in the upper uterus than in the lower uterus to propel the fetus toward the outside. (b) Woman cannot consciously cause labor to start or stop; otherwise, many infants would be born early because the woman became tired of being pregnant, or labor might be suspended when it became intense. (c) Intervals between contractions allow resumption of blood flow to the placenta to supply oxygen to the fetus and remove wastes.
- 3. The upper uterus contracts actively to push the fetus downward, whereas the lower uterus is more passive to reduce resistance to fetal passage into and through the pelvis. Any other pattern would be ineffective at pushing the fetus out.
- 4. (a) A full bladder increases pain and interferes with fetal descent. (b) A full bladder interferes with the uterine contractions that compress open vessels to control bleeding.
- 5. Any maternal condition that reduces perfusion of the placenta, such as diabetes, hypertension, or fetal anemia, which reduces oxygen-carrying capacity, can reduce tolerance for even normal labor contractions.
- 6. In late pregnancy, production of fetal lung fluid decreases and absorption into the interstitium of the lungs increases. During labor, absorption of lung fluid intensifies and compression of the head and thorax causes expulsion of additional fluid. After

- birth, the remainder is absorbed into the newborn pulmonary and lymphatic circulations.
- 7. Uterine contractions, first stage; uterine contractions and maternal pushing, second stage.
- 8. They allow molding to let the fetal head adapt to the size and shape of the maternal pelvis.
- 9. (a) Longitudinal (common) or transverse (rare); oblique lie is at some angle to a longitudinal or transverse lie; (b) flexion (common) or extension (uncommon); (c) cephalic (common), breech (approximately 3%), or shoulder (rare, less than 0.2%).
- 10. Refer to Figure 12-9 on p. 204 to complete this exercise. Frank breech is most common.
- 11. (a) Occiput; (b) chin (mentum); (c) sacrum.
- 12. They promote relaxation and ability to work with her body's efforts rather than working against the natural forces.
- 13. (a) The fetus appears to secrete oxytocin and cortisol, hormones that stimulate uterine contractions. The fetal membranes also release prostaglandins during labor. (b) Higher estrogen levels make the uterus more sensitive to substances that stimulate it to contract, whereas lower progesterone levels allow it to be stimulated more easily; estrogen also increases the number of gap junctions, connections that allow the uterus to contract in a coordinated manner. (c) Oxytocin receptors increase as labor begins, continue to increase during labor, and peak at delivery.
- 14. Braxton Hicks contractions—irregular, mild contractions intensify near term; more noticeable to parous women. Lightening—descent of fetus toward pelvic inlet increases pressure on bladder but allows easier breathing; more noticeable in nulliparas. Increased vaginal secretions—with congestion of vaginal mucosa caused by fetal pressure. Bloody show—mixture of cervical mucus and blood as the mucus plug is released; seen earlier and in greater quantity in nulliparas. Energy spurt—nesting. Weight loss—2.2 to 6.6 kg (1 to 3 lb).
- 15. Refer to Figure 12-12 on p. 209-210 to complete this exercise.
- 16. The fetal head begins descent with the sagittal suture oriented in a transverse (crosswise) or oblique orientation to the woman's pelvis. As the head descends, it rotates so that the head is oriented with the sagittal suture in an anterior-posterior orientation to the woman's pelvis. After the fetal head is born, the fetal shoulders are then transverse in the pelvis and must rotate to pass under the pubic arch and be born.
- 17. (a) Latent phase, up to 3 cm dilation; (b) active phase, 4 to 7 cm; (c) transition phase,: 8 to 10 cm.
- 18. First stage, latent phase, nullipara (7.3 to 8.6 hours); multipara (4.1 to 5.3 hours). First stage, active phase, nullipara (7.7 to 13.3 hours if no epidural; 10.2 hours with epidural); multipara (5.7 to 7.5 hours with no epidural; 7.4 hours with epidural). First stage transition, nullipara (3.6 hours) and multipara (varying length).

- 19. In any order: (a) uterus has spherical shape; (b) uterus rises upward in abdomen; (c) cord descends further from vagina; (d) gush of blood.
- 20. Firm uterine contraction compresses bleeding vessels at the placental site to prevent hemorrhage.
- 21. Refer to Table 12-1 on p. 211 to complete this question.

# Labeling

- 1. Refer to Figure 12-1 on p. 197.
- 2. Refer to Figure 12-5 on p. 202.
- The suboccipitobregmatic diameter, with the fetal head fully flexed, is most favorable for vaginal birth. It measures approximately 9.5 cm.
- 3. Refer to Figure 12-11 on p. 205.

#### **Check Yourself**

1, b; 2, d; 3, c; 4, b; 5, b; 6, c; 7, a; 8, a; 9, d

# **Developing Insight**

- 2. (a) Cervical dilation is 4 cm; effacement is 75%. (b) Presentation is cephalic; membranes are ruptured, and the fluid is normal. The woman is beginning the active phase of first-stage labor.
- 3. The nurse would feel the fetal brow, possibly the bridge of the nose, and the anterior fontanel (diamond shaped, with four suture lines leading into it). The fetal head is likely to flex into a vertex presentation or extend into a face presentation.

### **CHAPTER 13**

- 1. d, e, c, a, b
- 2. (a) Condition of the mother and fetus; (b) nearness to birth.
- 3. Heart rate at term with a lower limit of 110 beats per minute (bpm), upper limit of 160 bpm; regular rhythm; presence of accelerations; absence of decelerations. These signs would also be reassuring if the fetus were monitored electronically. (See Chapter 14 for more information about the electronically monitored fetus.)
- 4. Vaginal examination should not be routinely performed (a) if the woman is bleeding actively, because the examination may increase bleeding; bloody show is not a contraindication to vaginal examination; (b) if fetal gestation is 36 weeks or less because of stimulation of preterm labor or preterm membrane rupture (see Chapter 27).
- 5. Time of rupture; whether rupture was spontaneous or artificial; quantity of fluid; fetal heart rate (FHR) for at least 1 minute; color of fluid (clear, possibly with bits of vernix, is normal; green indicates fetal meconium passage; yellow or cloudy suggests infection); odor (foul or strong odor suggests infection).
- 6. To prevent supine hypotension from aortocaval compression by the heavy uterus.

- (a) Uterus is easily indented; like the tip of the nose.
   (b) Can be indented, but with more difficulty; like the chin.
   (c) Little indentation is possible; woody feel; like the forehead.
- 8. In any order: (a) durations longer than 90 to 120 seconds; (b) intervals shorter than 30 seconds; (c) incomplete uterine relaxation between contractions. If tetanic or hypertonic, contractions are too long or too frequent, or if too little uterine relaxation exists, fetal oxygenation may be reduced.
- Dental anesthesia is related to many of the local anesthetic agents used in regional and local anesthetics such as epidurals.
- 10. (a) Blood pressure, 140/90 mm Hg or higher; (b) temperature, 38° C (100.4° F) or higher.
- 11. Use soft, indirect lighting. Keep the temperature comfortable with a fan or damp cool washcloths. Have the woman wear socks for cold feet. Keep the woman reasonably clean by changing her underpad as often as needed. Offer ice chips or wet washcloth to wet her lips. Remind her to empty her bladder at least every 2 hours. Encourage her to change positions frequently, assuming the position of comfort (except the supine position). Offer a shower, whirlpool, or other water therapy.

# Labeling

1. Refer to Procedure 13-1 on pp. 230-231 to complete this exercise. Problem a—the nurse would feel a firm but irregular mass that moves with the fetal trunk in the fundus; a smooth, convex surface would be felt on the mother's right, and multiple nodular masses ("small parts") would be felt on her left side rather than her right; a hard, rounded mass would be felt in the suprapubic area, and the nurse would not be able to displace it upward; the cephalic prominence (the fetal forehead in this case) would be felt on the mother's left side. Problem b—the nurse would feel a hard round mass in the fundus that could be moved without moving the fetal trunk; a smooth convex surface would be felt on the far left side of the uterus, and nodular masses would be felt on the right side; a softer mass would be felt in her suprapubic area, and it could be easily displaced upward; the fourth maneuver is omitted if the fetus is in a breech presentation.

The illustration shows the fetus in a left occiput anterior (LOA) position rather than ROA, as stated in labeling problem a. Problem b is a reversal of locations for head and buttocks, with the fetal head being in the fundus and fetal buttocks presenting at the cervix.

#### **Check Yourself**

1, b; 2, d; 3, a; 4, c; 5, d; 6, b; 7, d; 8, a; 9, b; 10, d

## **Case Study**

 Regular contractions that have increased in duration, intensity, and frequency suggest true labor. Irregular

- contractions and those that do not intensify suggest false labor. In addition, discomfort is usually felt in her back or sweeping around to her lower abdomen. Erin should be instructed to come to the birth center if she thinks that her membranes may have ruptured, even if she is not having contractions.
- 2. Priorities are (a) to assess the FHR and, if membranes have ruptured, the color, odor, and character of the amniotic fluid; (b) to assess Erin's vital signs; and (c) to determine the nearness to birth by evaluating contractions and cervical dilation.
- 3. Either a pH or fern test or both are the two tests that are often used to evaluate whether the membranes have ruptured. Commercial tests to test for membrane rupture may be used at the birth center.
- 4. Active phase of first-stage labor.
- 5. The FHR is normal for a term fetus, and it is reassuring that the FHR accelerates.
- Except for the greenish color, the amniotic fluid is normal. The amniotic fluid is green because the fetus passed meconium before birth. Fetal problems may or may not exist.
- 7. Cephalic; right occiput posterior (ROP).
- 8. Assuming any of several upright positions and leaning forward during contractions; hands and knees; firm sacral pressure.
- 9. Delayed pushing may be encouraged until Erin has a more intense urge to push. When Erin pushes, she should avoid prolonged breath-holding. She can be taught to take a deep breath and exhale it and then take another deep breath and push for 4 to 6 seconds at a time while exhaling. A final deep breath at the end of the contraction helps her relax.
- 10. The exact time to position Erin for birth will depend on how fast she has labored thus far. In general, a woman having her first baby is positioned for the birth when the fetal head crowns and remains visible between contractions.
- 11. The 1-minute Apgar score will be 9, with 1 point deducted for the baby's bluish hands and feet.
- 12. (a) Suction to remove excess secretions as needed; position infant flat or on one side with the head flat or slightly elevated. (b) Dry the baby quickly, including the head; place in a prewarmed radiant warmer or in skin to skin contact with a parent, which can be used to position the baby's head favorably; use a cap on the baby's dry head to reduce heat loss from that area when not in the radiant warmer.
- 13. The first 1 to 4 hours after the placenta delivers is the fourth stage of labor.
- 14. Firmness, height, and position of the uterine fundus, vital signs, amount of lochia, and observing and intervening for a full bladder help prevent hemorrhage caused by the bladder's interference with uterine contraction.
- 15. Cold packs to the perineal area; analgesics; a warm blanket to limit the common postbirth chill.

### **CHAPTER 14**

## **Learning Activities**

- 1. e, c, b, d, g, f, a
- 2. In any order: (a) adequate maternal blood volume and flow to the placenta; (b) adequate oxygen saturation in the maternal blood; (c) adequate exchange of oxygen and carbon dioxide in the placenta; (d) open circulatory path between the placenta and fetus through umbilical cord vessels; (e) normal fetal circulatory and oxygen-carrying functions.
- 3. (a) Sympathetic stimulation increases the heart rate and strengthens the heart contractions to increase cardiac output by releasing epinephrine and norepinephrine. (b) Baroreceptors sense blood pressure increases in the carotid arch and major arteries to slow the heart and reduce the blood pressure, thus reducing cardiac output. (c) Chemoreceptors in the medulla oblongata, aortic arch, and carotid bodies sense changes in oxygen, carbon dioxide, and pH to increase the heart rate if hypoxia, hypercapnia, and acidosis, respectively, are not prolonged. (d) Adrenal glands secrete epinephrine and norepinephrine in response to stress and release aldosterone to cause retention of sodium and water, thus increasing the blood volume. (e) The fetal cerebral cortex causes the fetal heart rate (FHR) to increase during fetal movement and decrease during fetal sleep; the hypothalamus coordinates the branches of the autonomic nervous system. The medulla oblongata maintains balance between forces that speed and slow the FHR.
- 4. Refer to text, pp. 254-256, to complete this exercise.
- 5. Refer to text, pp. 256-257 and 259, to complete this exercise.
- 6. The pressures from a solid intrauterine pressure catheter are slightly higher than those of the fluid-filled catheter. A fluid-filled catheter is sensitive to the height of the catheter tip in relation to the transducer.
- 7. If the fetus is at term: (a) lower limit of 110 and upper limit of 160 beats per minute (bpm); (b) rate less than 110 bpm that persists for at least 10 minutes; rate of 100 to 110 bpm may be normal in the term fetus; (c) rate greater than 160 bpm that persists for at least 10 minutes.
- 8. Maternal—narcotics or other sedatives; recent alcohol or drug ingestion; acidemia or hypoxemia. Fetal—tachycardia; prematurity; decreased central nervous system oxygenation; abnormalities of the central nervous system or heart; anomalies that may affect FHR; fetal sleep.
- 9. Variability reflects normal function of the autonomic nervous system, which helps the fetus adapt to the stress of labor. Minimal variability might be normal in prematurity or fetal sleep or after maternal narcotic or sedative administration because these conditions do not reflect reduced nervous system oxygenation. Fetal sleep would be temporary, and variability should reappear when the fetus awakens, usually in approximately 40 minutes at term. Narcotic effects would last longer but would still be temporary.

- 10. Refer to text, pp. 263-265, and Table 14-1, p. 268 to complete this exercise.
- 11. In any order: (a) fetal scalp stimulation; (b) vibroacoustic stimulation; (c) fetal scalp blood sampling.
- 12. (a) Check blood pressure to identify hypotension or hypertension, contractions to identify uterine hyperactivity, and recent maternal medications to identify sedative effects; perform vaginal examination to identify prolapsed cord; initiate internal monitoring to provide more accuracy. (b) Change position to reduce aortocaval compression; discontinue oxytocin or administer tocolytics to reduce uterine activity; increase nonadditive intravenous (IV) fluid to correct hypovolemia or vasodilation. (c) Administer 100% oxygen at 8 to 10 L/min through a snug face mask. (d) Reposition or perform amnioinfusion to reduce umbilical cord compression.
- 13. Add fluid to create a cushion around the umbilical cord. Its use to dilute thick meconium in amniotic fluid has not been found beneficial. Warm and sterile isotonic fluid is infused into the uterine cavity. Nursing care is to keep the woman dry as fluid leaks continuously from her vagina. Overdistention of the uterus may be relieved by releasing some of the fluid.

# Labeling

Refer to Figure 14-4 on p. 260.

#### **Check Yourself**

1, c; 2, b; 3, a; 4, d; 5, b; 6, c; 7, d; 8, a; 9, d

## **Developing Insight**

- 3. (a) FHR baseline is about 160 bpm; variability is 0 bpm (absent). The first, second, and fourth decelerations are variable, and the third is a late deceleration. Contraction frequency is every 2 to 4 minutes, with a duration of 40 to 50 seconds. Nursing interventions include repositioning to reduce cord compression, discontinuing oxytocin if infusing, increasing the rate of a nonadditive IV fluid, and giving oxygen by face mask. The birth attendant should be notified promptly.
  - (b) FHR baseline is 150 to 170 bpm, with variability averaging 15 to 20 bpm. There are no periodic changes. Contractions are approximately every 2 to 2½ minutes, with a duration of 40 to 60 seconds. Contraction intensity in this 10-minute strip ranges from 40 to 75 mm Hg, and the uterine resting tone is high at 25 mm Hg. Nursing actions include checking the fluid-filled catheter for factors that might artificially raise the uterine resting tone. If the uterine resting tone is truly elevated, measures to identify and correct its cause (e.g., possible placental abruption) should be taken. The birth attendant should be notified
  - (c) FHR baseline averages 170 bpm, with almost no variability. Late decelerations are seen with the first, second, fifth, and sixth contractions. Contractions

are every 2 to 4 minutes, duration is approximately 40 to 50 seconds, and uterine resting tone is 10 to 15 mm Hg. Intensity averages 40 to 60 mm Hg. Nursing actions are to evaluate the gestation to identify prematurity as a factor in reduced variability, recognize that reduced or absent variability occurs with tachycardia, and assess the mother for signs of infection (e.g., elevated temperature and pulse, foul-smelling amniotic fluid). Maternal blood pressure identifies hypotension or hypertension that could contribute to reduced placental blood flow. The woman should be positioned to avoid aortocaval compression.

## **CHAPTER 15**

- 1. h, g, d, a, f, i, c, j, e, b
- 2. Pain threshold is the minimum stimulus that a person perceives as painful; it is relatively constant under different conditions. Pain tolerance is the maximum amount of pain that a person is willing to endure; it may change with the circumstances. Factors influencing pain tolerance during labor include intensity of labor, readiness of the cervix to dilate with the force of contractions, fetal position, pelvic size and shape, maternal fatigue and hunger, or interventions of caregivers (a positive or negative influence).
- 3. Excess maternal pain can result in fear and anxiety, which stimulate the mother's sympathetic nervous system to release substances that simultaneously cause vasoconstriction and pooling of blood in the mother's vascular system, plus a higher uterine muscle tone with reduction of effective contractions. The net effect is that blood flow to and from the placenta falls and labor contractions are less effective, thus prolonging labor.
- 4. The fetal occiput is pushed against the woman's sacral promontory with each contraction, causing intense back pain. In addition, the fetus must usually rotate into the occiput anterior position to be born, so labor is often longer.
- 5. (a) The cleansing breath releases tension, provides oxygen, clears the mind to focus on relaxing, signals the labor partner of contraction's beginning or end; may be taken in any way comfortable. (b) Slow-paced breathing enhances relaxation and allows the woman to concentrate on relaxation rather than number of breaths; she may use nose, mouth, or combination breathing. (c) Modified-paced breathing uses shallow but rapid breathing, and may be combined with slow-paced breathing. (d) Focus on pattern of breathing interferes with pain impulse transmission; some may make a special sound ("hee" and "hoo"); the woman may vary number of breaths before blowing.
- 6. Blowing prevents glottis closure and breath-holding.
- 7. Rapid deep breathing results in loss of carbon dioxide, eventually resulting in respiratory alkalosis.

- The woman feels dizzy or lightheaded, with numbness and tingling of fingers and lips; tetany, stiffness of the face and lips, or carpopedal spasm may occur. Breathing into a paper bag or cupped hands causes rebreathing of carbon dioxide and correction of alkalosis
- 8. Traditional closed-glottis pushing may result in impaired blood flow to the uterus, is fatiguing for the woman, and has not proven to significantly shorten second stage. Open-glottis pushing improves maternalfetal oxygenation and is more physiologic, but the second stage may be longer.
- 9. The test dose is given to identify inadvertent dural or intravascular puncture before injection of the full dose of the anesthetic drug. Evidence of these problems includes rapid and intense motor and sensory block (subdural or subarachnoid injection) or numbness of the tongue and lips, lightheadedness, dizziness, and tinnitus (intravascular injection).
- 10. Refer to text pp. 287-290 to answer the question about the causes for each adverse reaction. To prevent or correct each cause, the nurse or birth attendant must do the following. (a) Prehydrate the woman with a minimum of 500 to 1000 mL of intravenous (IV) solution. Ephedrine in 5- to 10-mg increments may be needed. (b) Check the bladder for distention, and catheterize as needed. (c) Coach the woman to push if she does not have an urge to push. (d) Observe for excess anesthesia, one-sided block, a too-high block, or loss of anesthesia after its initiation. Report if he or she questions the intactness of the epidural. (e) Observe the maternal temperature every 2 hours after membranes rupture and report a temperature of 38° C (100.4° F) or higher. Although slight temperature elevations are common with epidurals, observe for signs of infection, such as foul- or strong-smelling amniotic fluid or fluid that is cloudy or yellow.
- 11. The subarachnoid block (SAB) punctures the dura and arachnoid membranes, entering the space that contains cerebrospinal fluid (CSF). Appearance of a few drops of CSF confirms the correct location for injection of the anesthetic drug for this block.
- 12. These drugs have combined opioid agonist-antagonist effects and should not be given to a woman who has had a recent dose of a pure opioid agonist (may reverse effectiveness of first drug) or to a woman who is addicted to opiates such as heroin (may precipitate acute withdrawal). These drugs also have a ceiling effect and are unlikely to provide sufficient analgesia for the entire labor.
- 13. The duration of action for naloxone is shorter than for most of the opioids it reverses. Respiratory depression could recur until effects of the opioid drug have abated.
- 14. Consult text, pp. 287-296, and Table 15-2, pp. 299-300, to complete this exercise.
- 15. Bed rest with oral or IV hydration; blood patch.

1, b; 2, a; 3, c; 4, a; 5, b; 6, d; 7, c

# **Case Study**

- 1. The nurse must be careful to avoid assumptions (e.g., the pregnancy was unplanned), that Alice did not have prenatal care, that she and her husband cannot learn nonpharmacologic pain management methods, or that she would want an epidural right away. Think of other assumptions that nurses should avoid. Consider assumptions nurses might have about teenage parents being married. Look up the most recent statistics for married parents of any age.
- 2. Initial interventions are to tell Alice and her husband that her labor pattern is normal right now and show them data that indicate that mother and fetus are doing well. The nurse should speak calmly and in a soothing voice, conveying to Alice and her husband that they can have confidence in their caregivers and that Alice is capable of giving birth.
- 3. The nurse should teach Alice simple breathing and relaxation techniques between contractions. Say something such as, "I'm going to teach you how to breathe so that you can cope with labor better," in a positive manner to convey the expectation that the techniques will work, rather than doing the teaching in a tentative manner. Give liberal positive feedback when Alice uses the techniques taught, and give her husband positive feedback for his coaching.
- 4. It would be better for Alice to delay taking medication until labor is in the active phase. Administration of analgesics or epidural block analgesia too early can slow labor progress. However, this must be balanced against the adverse effects of excessive pain and anxiety and the woman's need for pharmacologic pain relief
- 5. At this point, Alice could probably receive an opioid analgesic or epidural block.
- 6. The nurse must prehydrate Alice with a minimum of 500 to 1000 mL of IV solution, check her blood pressure frequently to detect hypotension, and observe the fetal heart rate (FHR) for signs of reduced placental perfusion that can occur with maternal hypotension. The nurse must also observe for bladder distention related to loss of sensation and high volumes of IV fluids. Alice may need coaching to push during the second stage if she cannot feel the urge. In addition, the nurse must be alert for signs of catheter migration or maternal fever or infection. The nurse should explain every intervention and its rationale simply.
- 7. The nurse must continue to observe for bladder distention during first- and second-stage labor, which can result in poor uterine contraction and postpartum hemorrhage. Return of sensation must be documented. The nurse must assist Alice to the bathroom at first in case she still has reduced sensation or hypotension that could result in a fall. If catheterization is needed at any time during labor, the nurse should first explain the reasons and procedures simply.

# **CHAPTER 16**

- 1. h, a, e, f, d, g, b, c
- Prolapse of the umbilical cord, infection, and placental abruption.
- 3. Refer to pp. 305-306 to complete this exercise.
- 4. In any order: (a) have the woman lie flat for 15 to 20 minutes to reduce leakage. (b) observe the fetal heart rate (FHR) for changes that may occur with uterine contractions. (c) assess for excessive contractions that can reduce fetal oxygen supply (see also Chapters 12 and 14).
- 5. (a) Assess the FHR every 15 minutes during firststage labor and every 5 minutes during second-stage labor. Problems may be indicated by tachycardia (>160 beats/min [bpm]), bradycardia (<110 bpm), late decelerations, and reduced FHR variability. (b) Assess uterine activity for contractions that are too frequent or too long or a uterus that does not relax for at least 30 to 60 seconds between contractions. Blood pressure and pulse identify changes from the baseline; temperature assessment identifies infection that may occur with ruptured membranes. Intake and output, assessment for headache, blurred vision, behavioral changes, increased blood pressure and respirations, decreased pulse, rales, wheezing, and coughing identify possible water intoxication. Postpartum hemorrhage may occur if an overstimulated uterus cannot contract effectively after birth.
- 6. In addition to identifying the true cause of the nonreassuring assessments, interventions may include stopping the oxytocin infusion, increasing the rate of the nonadditive infusion, positioning to avoid aortocaval compression, and giving oxygen by face mask. Internal monitoring may be initiated if not already in place. The physician may also order a tocolytic drug if uterine hyperactivity is the problem.
- 7. (a) A nonstress test evaluates placental function and apparent fetal health to avoid stressing a fetus that may already be compromised. (b) The epidural block or sedative provides pain relief for this uncomfortable procedure, although maternal discomfort would also provide a sign of problems that may indicate that the version procedure should be stopped. (c) Ultrasound guides the version and helps monitor the FHR. (d) A tocolytic drug relaxes the uterus to make the version easier to perform. (e) Administering Rh immune globulin destroys fetal Rh-positive red blood cells (RBCs) that might stimulate anti-Rh antibodies in the Rhnegative woman. These may enter the mother's bloodstream because of tiny placental disruptions during the version. (f) FHR monitoring evaluates how the fetus is tolerating the version and when the fetal condition returns to baseline afterward. (g) Uterine activity monitoring identifies persistent contractions that may herald the onset of labor following the version.
- 8. (a) Add a catheter to the delivery table to empty the mother's bladder (if she is not already catheterized),

making more room for the instrument-assisted birth. In the postpartum period, observe for trauma, usually lacerations (bright red bleeding with a firm fundus) or hematoma (excessive pain, edema, discoloration). Cold packs to the perineal area limit bruising and edema. (b) Observe for reddening, mild bruising, or small lacerations where forceps were applied. A chignon is typical if a vacuum extractor is used. Explain that these minor problems usually resolve quickly. Facial asymmetry, usually seen when the infant is crying, suggests nerve damage that resolves more slowly. (c) Conditions that may make a cesarean birth preferable to speed delivery or reduce trauma, such as severe fetal compromise, acute maternal conditions, high fetal station, and conflict between fetal and pelvic sizes. See also

- 9. Refer to p. 314 and Chapter 17, pp. 339-340 to complete this exercise.
- 10. Refer to pp. 314-315 and Chapter 17, p. 337, Procedure 17-2, p. 337, to complete this exercise.
- 11. The infant may be born preterm if a cesarean birth is scheduled. Transient tachypnea may occur, caused by delayed absorption of lung fluid or persistent pulmonary hypertension. Injury can occur, such as laceration or bruising.
- 12. (a) NPO status reduces the risk for aspiration of gastric contents if a general anesthetic becomes necessary. (b) Wedge under hip (or tilting the table) avoids aortocaval compression by the heavy uterus. (c) These tests identify reserve to tolerate blood loss, risk for poor blood clotting to control hemorrhage, and blood type for possible transfusion, and they prepare blood to be ready immediately if the need for transfusion arises. (d) Reduces risk for postpartum infection. (e) Keeps bladder out of the way of a uterine incision.

# Labeling

- 1. Refer to Figure 16-7 on p. 319 to complete this exercise
- 2. Refer to Figure 16-8 on p. 319 to complete this exercise

### **Check Yourself**

1, b; 2, d; 3, a; 4, c; 5, d; 6, a; 7, c; 8, b; 9, c; 10, d

# **Case Study**

1. Post-term gestation is the probable reason for induction, although Linda is only 1 week past her estimated date of delivery. Other possible reasons might include thinning and increased dilation of the cervix that suggest that labor is near, previous large babies and the size of Linda's pelvis, characteristics of previous labors such as length. Gestational diabetes may be another factor because of Linda's large babies in the past (see Chapter 26 in text).

- 2. Tests for fetal lung maturity, such as the lecithin-to-sphingomyelin (L/S) ratio, and for the presence of phosphatidylglycerol (PG) and phosphatidylinositol (PI); other tests may be performed if there is any question about the actual gestation of the fetus. See Chapter 10 for discussion of these antepartum tests.
- 3. Facility guidelines should be followed. Set up as a secondary infusion, regulated by a pump; start and increase the rate slowly; and add to the primary infusion line at the lowest possible port. This technique ensures that the oxytocin can be stopped quickly if the need arises. The pump controls the infusion precisely. See also "Drug Guide: Oxytocin," p. 309. Observe the FHR and uterine activity for nonreassuring signs or uterine hyperstimulation.
- 4. Before the amniotomy, obtain baseline information about the FHR. Place absorbent underpads under Linda's hips. After the amniotomy, assess the FHR for at least 1 minute and report nonreassuring signs or significant changes from baseline; observe and chart the quantity, color, clarity, and odor of the amniotic fluid.
- No change in the oxytocin is needed at this time, although amniotomy may increase contractions enough to allow a dosage reduction.
- 6. The oxytocin infusion should be stopped because some contractions have only a 20-second resting interval, although the FHR on the monitor is within its previous range. This could exhaust the fetal oxygen reserve and lead to distress. In addition, labor is now well established and dilation is progressing, so stimulation does not appear to be warranted.
- 7. Actual care depends on how quickly the surgery must take place. Provide emotional support to reduce anxiety. Keep the partners together as much as possible. Provide preoperative teaching, abbreviated as necessary for the actual situation. Perform preoperative procedures such as indwelling catheter and clipping or shaving to remove abdominal hair. Explain who will be present at birth and their responsibilities. Explain recovery room care. Pad bony prominences. Secure legs with a safety strap. Tilt the table or place a wedge under one hip to avoid aortocaval compression. Apply the grounding pad and other monitors. Clean the incision line, and apply a sterile dressing.
- 8. Take vital signs (including continuous pulse oximetry) every 15 minutes for 1 to 2 hours. Observe the uterus for firmness and position, lochia, urine output, IV infusion, abdominal dressing, and pain relief needs. Observe for return of motion and sensation (for regional block anesthesia) or level of consciousness (for general anesthesia or if sedative drugs were given).

# **CHAPTER 17**

## **Learning Activities**

- 1. c, a, f, b, h, g, d, e
- 2. (a) Stretched uterine muscle fibers contract and gradually regain their former size and contour. (b) The number of uterine muscle cells remains the same, but each cell decreases in size through catabolism. (c) The outer area of endometrium (decidua) is expelled with the placenta. Remaining decidua separates into two layers: the superficial layer is shed in lochia and the basal layer regenerates new endothelium.
- 3. (a) Lochia rubra contains blood, mucus, and bits of decidua, is red or red-brown, and has a duration of approximately 3 days. (b) Lochia serosa contains serous exudate, erythrocytes, leukocytes, and cervical mucus; is pinkish or brown-tinged; its duration is from approximately the third to tenth day. (c) Lochia alba contains leukocytes, decidual cells, epithelial cells, fat, cervical mucus, and bacteria; is white, yellow, or cream-colored; may end by day 14 or last until the end of the third to sixth week.
- 4. (a) Breastfeeding stimulates release of oxytocin from the pituitary gland, which tends to intensify afterpains but also maintains better uterine contraction; this facilitates involution. (b) Lactation suppresses ovulation and estrogen secretion, causing more vaginal dryness than nonlactating mothers have. This may cause painful sexual intercourse unless lubrication is added.
- Bradycardia is normal. Blood volume and cardiac output increase as blood from the uteroplacental unit returns to the central circulation and as excess extracellular fluid enters the vascular compartment for excretion. Because stroke volume increases, pulse decreases.
- Leukocytes increase up to 30,000/mm³, with an average of 14,000 to 16,000/mm³. If this high leukocyte level occurred in a woman who was not pregnant or postpartum, infection would be suspected.
- 7. Pregnant and postpartum women have higher fibrinogen levels, which increase their ability to form clots. Factors that lyse clots are not increased, however. Women with varicose veins, history of thrombophlebitis, or prior cesarean birth have additional risks above the baseline risk.
- 8. A full bladder moves the uterus out of its normal position. This interferes with the ability of the uterus to contract firmly to occlude open vessels at the placental site, allowing them to bleed excessively.
- Increased bladder capacity and decreased bladder tone, along with rapid diuresis, may cause urinary retention. Stasis of urine increases the risk of bacterial growth.
- 10. Women who are breastfeeding may not resume menses for 12 weeks to 18 months, depending on the length and frequency of breastfeeding. Contraception should be used by lactating women by

- 6 months after giving birth or earlier. Many women who formula-feed will begin menses between 6 and 12 weeks postpartum.
- (a, b) Estrogen and progesterone prepare the breasts for lactation and prevent lactation during pregnancy.
   (c) Prolactin initiates milk production in the alveoli after the placenta is expelled.
   (d) Oxytocin causes milk ejection from the alveoli into the lactiferous ducts.
- 12. Tell the mother to wear a well-fitting bra or sports bra 24 hours a day. Ice applications and analgesics reduce discomfort. She should avoid actions that stimulate milk production, such as spraying with warm water during showers and pumping or massaging the breasts.
- 13. Refer to Procedure 17-1, p. 336 to complete this exercise.
- 14. Refer to text, pp. 335-338, to check your answers for this exercise.
- 15. The answer to this exercise should be in your own words and should fit the women you care for in your clinical setting.
- 16. Increase activity progressively, drink adequate fluids (at least eight glasses of water daily), and add dietary fiber (found in fruits and vegetables, whole grain cereals, bread, and pasta) to prevent constipation. Prunes are a natural laxative.
- 17. Fever; localized area of redness, swelling, or pain in the breasts that is unrelieved by support or analgesics; persistent abdominal tenderness or feelings of pelvic fullness or pelvic pressure; persistent perineal pain; frequency, urgency, or burning when urinating; change in lochia character (increased amount, return to red color, passage of clots, or foul odor); localized tenderness, redness, edema, or warmth of the legs; an abdominal incision with redness, edema, separation of edges, or foul drainage.
- 18. (a) If epidural narcotics were used, check the pulse oximeter or apnea monitor; auscultate breath sounds for retained secretions; assist the mother to turn, cough, and deep-breathe; use an incentive spirometer. (b) Assess for return of peristalsis by auscultating bowel sounds; observe for abdominal distention and passage of flatus; observe surgical dressing for intactness and drainage; observe incision line after dressing removal for signs of infection (REEDA [redness, ecchymosis, edema, drainage, approximation]); palpate fundus gently. (c) Monitor IV for rate of flow and site condition; observe urine for amount, color, and clarity.

### **Check Yourself**

1, a; 2, b; 3, c; 4, d; 5, a; 6, b; 7, c; 8, a; 9, c; 10, d

#### **Case Study**

1. Nita's fundus is not well contracted and is positioned to the right of the umbilicus, probably because of a full bladder. Her multifetal birth and multiparity increase the risk of postpartum hemorrhage.

- 2. Massage the uterus to cause it to contract firmly and control bleeding. The next intervention should be to assist Nita to empty her bladder or catheterize her (with an order) if she is unable to void. Otherwise, the uterus will relax again.
- You should immediately teach Nita how to assess her uterus for firmness and the effect of a full bladder, her multiparity, and her multifetal birth on uterine contraction.
- 4. No interventions are needed. Bradycardia and a slight elevation in temperature are common at this time.
- The nurse should reassure Nita that the afterpains are normal, are typically short term, and that analgesics can ease them.
- 6. Two factors increase afterpains in Nita's case, multiparity and uterine overdistention with two fetuses.
- 7. Prescribed analysesics given for postpartum discomfort will not harm the infant if taken for a short time. Lying in a prone position with a small pillow or folded blanket under the abdomen often helps.
- 8. Teach Nita to increase her ambulation gradually, drink additional fluids (at least eight glasses of water daily), and increase dietary fiber. Prunes are a natural laxative, and she can consult her birth attendant for recommended laxatives if natural remedies do not work.
- 9. Rho(D) immune globulin is given to the Rh-negative mother if her infant is Rh-positive and if she has not previously built up anti-Rh antibodies. Rubella vaccine is given to the nonimmune postpartum woman to prevent the mother from getting rubella during another pregnancy, which could cause injury to a fetus. The postpartum period is a good time to give the vaccine because it is highly unlikely that she will get pregnant soon, and she is then protected from the disease. Tdap is recommended for all adults who have close contact with infants to prevent their contracting pertussis and giving it to infants.
- 10. Nita should be cautioned to avoid another pregnancy for at least 4 weeks because a fetus may be harmed by the live virus in rubella vaccine.
- 11. Nita's fundus is slightly higher than usual, but this is explained by her delivery of twins.
- 12. Lochia flow should be rubra or changing to serosa, scant, and free of foul odor or clots.
- 13. Slight reddening is typical of normal healing at this early stage. Close approximation of the edges and lack of drainage confirm that healing seems to be taking place normally. Proper perineal cleansing and pad application should be reinforced. The nurse should also review signs and symptoms of infection to report.

# **CHAPTER 18**

## **Learning Activities**

- 1. e, d, a, b, f, c
- 2. (a) Bonding describes the initial attraction felt by parents toward their newborn infant. It is a oneway process, from parent to infant. (b) Attachment

- describes a long-term, two-way process that binds parent and infant with mutual affection. Attachment is facilitated by positive feedback from the infant and by mutually satisfying experiences.
- 3. Maternal touch progression is from fingertipping to palm touch to enfolding the infant and bringing him or her close to the mother's body.
- 4. The mother progresses from calling the infant "it" to referring to the infant as "he" or "she" to using the infant's given name.
- 5. Refer to text, pp. 353-354, to complete this exercise.
- 6. Postpartum blues describes a mild temporary depression that affects 60% to 80% of U.S. women. It begins in the first week and lasts no longer than 2 weeks. The woman has fatigue, insomnia, tearfulness, mood instability, irritability, and anxiety but is able to care for her baby. The primary nursing care is to provide empathy and support and let the woman and her family know that the condition is normal and self-limiting. They should be instructed to call the health care provider if depression is severe or prolonged, or the mother is unable to cope with her daily life.
- 7. The nurse should involve the father in infant care teaching and decisions. Fathers may not know what to expect from newborns and benefit from information about growth and development. A review of any prenatal teaching is also helpful.
- 8. During the mother's pregnancy, toddlers may not understand that a new baby is coming. Jealousy may be shown by negative or hostile behaviors. Sleep problems and regression may also occur. Parents need to show their continued love to help the toddler understand that he or she will not be displaced by the new baby. Changes in routines should be postponed until after adjustments are complete.
- 9. The nurse should help the parents acknowledge and talk about their feelings to help them cope with their disappointment and facilitate their attachment with the child.
- 10. The nurse provides opportunities for frequent contact with each infant to help parents interact with each twin individually rather than interacting with them as a "package." It is essential to point out unique qualities and characteristics of each infant individually.
- 11. Signs of overstimulation of the infant include looking away, splaying the fingers, arching the back, and fussiness. These are clues that the infant needs some quiet time.

### **Check Yourself**

1, a; 2, b; 3, c; 4, d; 5, a; 6, c

# **CHAPTER 19**

- 1. f, d, e, b, g, c, a
- 2. (a) Decreased blood oxygen and pH and increased blood carbon dioxide stimulate the respiratory center

in the medulla. Cutting the umbilical cord vessels may end the flow of a substance from the placenta that inhibits respirations. (b) Fetal chest compression during vaginal birth forces a small amount of lung fluid from the chest and draws air into the lungs when the pressure is released. (c) The sudden change in environmental temperature at birth stimulates skin sensors, which then stimulate the brain's respiratory center. (d) Sensory stimuli to breathe include drying, holding, sounds, smells, and light.

- Residual air in the lungs allows the alveoli to remain partly expanded after exhalation. This reduces the work necessary to expand the alveoli with each breath
- 4. Refer to text, pp. 370-371, to complete this exercise.
- 5. a, 4; b, 2; c, 8; d, 6; e, 1; f, 3; g, 7; h, 5
- Thin skin; blood vessels near the surface; little insulating subcutaneous white fat; heat readily transferred from internal organs to skin; greater ratio of surface area to body mass.
- 7. Evaporation occurs when wet surfaces are exposed to air and the surfaces dry. Conduction occurs when the infant has direct contact with a cool surface or object. Convection refers to heat loss to air currents near the infant. Radiation refers to heat loss when the infant is near, but not touching, a cold surface. All methods except evaporation can also be sources of heat gain, such as contact with warm blankets or exposure to warmed air currents or heat from a radiant warmer.
- 8. Brown fat is metabolized to generate heat, which is transferred to the blood vessels running through it and then circulated to the rest of the body. Infants who may have inadequate brown fat include preterm infants who may not have accumulated brown fat and those with intrauterine growth restriction whose stores were depleted.
- 9. Heat production requires oxygen for metabolism, which can exceed the infant's capacity to supply the oxygen. Cold stress decreases the production of surfactant, which can cause respiratory difficulty. Glucose use is accelerated when the metabolic rate rises to produce heat, possibly depleting these stores and resulting in hypoglycemia. Metabolism of glucose and brown fat without adequate oxygen causes increased production of acids. These acids may cause jaundice because they interfere with transport of bilirubin to the liver, where it can be conjugated and excreted. Metabolic acidosis could also occur.
- 10. Values for all three are higher in the newborn than in the older infant or adult. The fetus needs these higher levels to supply adequate oxygen to the tissues because the partial pressure of oxygen in fetal blood is lower than in the adult.
- 11. Newborns may have a problem with bleeding because they have a temporary lack of vitamin K, which is necessary for clotting. One injection of vitamin K given shortly after birth provides the newborn with vitamin K until the intestines are able to make it.

- 12. Refer to p. 376 to complete this exercise.
- 13. Glucose lower than 40 to 45 mg/dL.
- 14. Preterm, late preterm, or small-for-gestational-age infants are at risk because adequate glycogen and possibly fat may not have accumulated. Post-term infants may have used up their stores of glycogen before birth as a result of deteriorating placental function. Large-for-gestational-age infants may produce excessive insulin that quickly consumes their glucose, especially if the mother is diabetic. In addition, stress or hypothermia may consume all available glucose.
- 15. (a) Newborns have more erythrocytes for their size, and these break down faster than adult erythrocytes, producing a larger amount of bilirubin. (b) The liver is immature and does not immediately produce enough uridine diphosphophate glucuronyl transferase to conjugate bilirubin as quickly as it is produced. (c) Lack of normal intestinal flora prevents the reduction of conjugated bilirubin to urobilinogen and stercobilin for excretion. Large amounts of betaglucuronidase in the intestines convert conjugated bilirubin back into the unconjugated form. (d) Early and frequent feedings help establish normal intestinal flora and speeds passage of meconium. (e) Birth trauma may cause added hemolysis of erythrocytes, adding to the bilirubin load. (f) The metabolism of brown fat for heat production and asphyxia, which results in anaerobic metabolism, both produce fatty acids. The fatty acids bind more readily to albumin than bilirubin, resulting in more unconjugated and unbound bilirubin in the circulation. Cold stress can be prevented and the time of the first feeding and frequency of feedings can be altered by nursing interventions.
- 16. Nonphysiologic or pathologic jaundice may occur in the first 24 hours of life. It rises more rapidly and to higher levels than expected or stays elevated longer than expected.
- 17. (a) Inadequate intake of colostrum or formula causes retention of meconium, which is high in bilirubin. High levels of beta-glucuronidase in the intestine deconjugate bilirubin in the meconium, adding to the load on the liver. Poor intake reduces the lactating mother's milk supply, worsening the problem. Nursing measures and teaching to stimulate the infant to feed better and, in the breastfeeding mother, increase milk production are appropriate treatment. (b) True breast milk jaundice is characterized by rising bilirubin levels later than the first 3 to 5 days after birth that usually peak at 5 to 10 mg/dL. Jaundice can last several months. Treatment may include frequent feedings, phototherapy, formula supplementation, and possibly discontinuing breastfeeding for 1 to 3 days.
- 18. (a) Water is 78% of a newborn's body. (b) Extracellular water in newborns is 44% of the body.
- 19. (a) A newborn's kidneys are not well equipped to handle a large load of fluid, which may cause fluid

- overload. (b) Newborns have half the adult's ability to concentrate urine and thus cannot conserve fluid efficiently.
- 20. A 2-day-old infant needs 60 to 100 mL/kg/day, or 27 to 45 mL/lb/day. If the infant weighs 3402 g (7.5 lb), the infant would need 203 to 340 mL/day.
- 21. Leukocytes respond slowly to the site of infection and are inefficient in destroying invading organisms. The ability to localize infection is decreased and the usual inflammatory response may not be present. Fever is often not present because of the immature hypothalamus.
- 22. (a) IgG is received from the mother to provide passive antibodies to bacteria, bacterial toxins, and viruses to which the mother has immunity. The infant increases production of his or her own IgG after 6 months of age. (b) IgM is produced by the infant to protect against gram-negative bacteria. (c) IgA is produced by the infant and is received in colostrum and breast milk. It helps protect against infections of the respiratory and gastrointestinal systems.
- 23. (a) Newborns during the first period of reactivity are wide awake and active. Respirations may be as high as 80 breaths/min, and the heart rate may be as high as 180 beats/min. Respiratory assessments show nasal flaring, crackles, retractions, and increased mucous secretions. This is an ideal time to facilitate parent-infant acquaintance because both are highly interested in each other. (b) After the sleep period following the first period of reactivity, infants are alert, interested in feeding, and often pass meconium. The pulse and respiratory rates may increase, and some infants may gag or regurgitate. Mucus secretions increase. The nurse should explain these behaviors to the parents.
- 24. Refer to text, p. 381, to complete this exercise.

1, d; 2, a; 3, b; 4, d; 5, a; 6, c; 7, d; 8, b; 9, d; 10, c

# **CHAPTER 20**

# **Learning Activities**

- 1. c, f, h, a, g, e, d, b
- 2. (a) Respiratory problems; (b) thermoregulation; (c) obvious anomalies.
- 3. Refer to text, pp. 387-388, to complete this exercise.
- 4. (a) Associated with other anomalies; assess infant carefully. (b) Single palmar crease that often occurs in infants who have chromosomal abnormalities such as Down syndrome but may be normal. (c) Suggests that one leg is shorter than the other; often associated with developmental hip dysplasia. (d) May indicate spina bifida occulta, or failure of one or more vertebrae to close fully. (e) Associated with chromosomal disorders. (f) Indicates facial nerve injury during birth resulting in paralysis.
- 5. Refer to text pp. 390-391 to complete this exercise.

- 6. Refer to text, pp. 383-386, and Procedure 20-1, p. 384 to complete this exercise.
- 7. Taking a rectal temperature on newborns may irritate the mucosa or perforate the rectum, which turns at a right angle 3 cm (1.2 inches) from the anal sphincter.
- 8. In any order: (a) tachypnea (sustained); (b) retractions that continue after the first hour; (c) nasal flaring after the first hour; (d) cyanosis involving the lips, tongue, and trunk (central cyanosis); (e) grunting; (f) seesaw respirations; (g) asymmetry of chest expansion.
- 9. Jitteriness, poor muscle tone, sweating, respiratory signs (e.g., dyspnea, apnea, cyanosis, tachypnea, grunting), low temperature, poor suck, high-pitched cry, lethargy, seizures, eventually coma; some show no signs of hypoglycemia.
- 10. (a) Labia majora darker than surrounding skin and completely covering the clitoris and labia minora; white mucous discharge or pseudomenstruation; hymenal or vaginal tags; urinary meatus and vagina present. (b) Pendulous scrotum that is darker than surrounding skin and covered with rugae; testes palpable in the scrotal sac; meatus centered at the tip of the glans penis; prepuce covering the glans and adherent to it.
- 11. (a) Suggests polycythemia; may cause higher bilirubin levels as the excessive erythrocytes break down, so observe for more severe jaundice and explain need for observation to parents. (b) Indicates meconium passage in utero; observe infant for associated respiratory difficulties resulting from aspirated meconium. (c) Erythema toxicum; differentiate from infection; teach parents that rash is self-limiting. (d) Mongolian spots; more common in dark-skinned infants; most disappear during early years; teach parents who are unfamiliar with these. (e) Nevus flammeus (port wine stain); permanent; large or obvious ones can later be removed by laser surgery. (f) Nevus vasculosus (strawberry hemangioma); grows larger for 6 months, then gradually disappears. (g) Café-au-lait spots; six or more spots or spots larger than 0.5 cm are associated with neurofibromatosis and should be reported to the physician.
- 12. Petechiae or bruising on the face may be present when the infant had a nuchal cord at birth.

### **Matching**

1, \*b; 2, d (females); 3, c, g (sclera), \*abnormal if present before 24 hours; 4, i; 5, \*h; 6, a; 7, \*j; 8, \*f; 9, \*d (males); 10, g; 11, a; 12, c (\*suggests infant is preterm if excessive); 13, b; 14, d (females); 15, \*j; 16, \*k; 17, \*e; 18, \*g; 19, \*d (males); 20, c (\*suggests that infant is preterm if excessive).

#### **Check Yourself**

1, c; 2, d; 3, a; 4, d; 5, a; 6, d; 7, b; 8, b; 9, c; 10, d

#### **Case Study**

- 1. Total maturity score is 43.
- 2. The infant's maturity rating is between 40 and 42 weeks (41 weeks).
- 3. Tremors will stop when the hands are held firmly in a flexed position. Seizures continue when the extremities are held and may be accompanied by abnormal mouth or eye movements.
- 4. Follow hospital protocol for low blood glucose levels. The nurse will probably feed the infant and recheck the glucose level 30 to 60 minutes after the feeding. The blood glucose level may continue to be checked before feedings, according to hospital policy, until the results are normal.

#### **CHAPTER 21**

# **Learning Activities**

- 1. Mouth; nose (only if needed). The infant might gasp when the nose is suctioned, drawing any secretions that are in the mouth into the airway.
- 2. The head makes up a large part of the newborn's body and thus is a large surface for heat loss. Damp hair presents a continuing source for evaporative heat loss.
- 3. Assess for and correct sources of heat loss, such as wet clothing, drafts, or exposed skin. Place the infant skin to skin with the mother or wrap the flexed infant snugly in warm blankets. Apply a hat and a shirt, and use another shirt with the sleeves over the legs. A radiant warmer, regulated by a skin probe, may be needed for very low temperatures. Have the mother breastfeed or feed the infant formula if it is near feeding time. Teach parents about maintaining the infant's temperature, particularly if their actions have contributed to the low temperature.
- 4. (a) Conduction; (b) conduction; (c) radiation; (d) evaporation; (e) convection; (f) conduction.
- 5. Refer to text discussion of glucose, pp. 419-420, to formulate your parent teaching.
- 6. Infants who do not eat well will be slower in passing stools in which bilirubin is eliminated. When feces remain in the intestines, an enzyme (beta-glucuronidase) that was important during fetal life may change the bilirubin back to a form (unconjugated) that cannot be eliminated in the stools. The bilirubin may be absorbed back into the bloodstream and the liver will have added work in changing it back to a form in which it can be excreted.
- 7. (a) Hold the baby upright against your shoulder or in a sitting position on your lap, with the head and chest supported while you pat the back. (b) The baby will have at least one or two wet diapers per day on the first day or two, increasing to at least six wet diapers by the fourth day. Notify the physician if there are no wet diapers in 12 hours. (c) The first stools are called meconium (tarry, greenish-black, and sticky), followed by transitional stools, followed by milk stools. The stools of breastfed babies are mustard

- yellow, soft, and seedy and have a sweet-sour smell. Stools of formula-fed babies are pale yellow to light brown and formed. The baby is not constipated unless the stools are dry and hard like marbles. A water ring around the stool in the diaper indicates diarrhea and should be reported to the physician.
- 8. Bleeding, urination, and infection.
- 9. Notify the physician if there is no urinary output within 6 to 8 hours, bleeding more than a few drops with first diaper changes, or displacement of the Plastibell. Apply pressure if any bleeding occurs. Report signs of infection, such as redness, edema, tenderness, and discharge (a yellow exudate that dries is normal).
- 10. Signs of infection include redness or edema at the cord base and purulent drainage. Keep the cord area dry by folding the diaper below the area. Check with the health care provider regarding tub bathing before the cord has detached and the area is fully healed. Care generally includes cleaning the cord with water if necessary and allowing it to dry naturally.
- 11. Identification is carried out by matching the electronic device or imprinted numbers on the adult's wristband with those on the infant's identification bands or device. The numbers should be matched every time the infant is reunited with the parent. The nurse should visually match the numbers or have the parent or support person read the imprinted numbers from his or her band.
- 12. Visitors who go from one room to another, visitors who ask many questions regarding hospital routines and floor plan (e.g., about location of exits), anyone carrying an infant in the hallway or taking a crib to areas where it should not be taken, anyone carrying a bag or package large enough to hide an infant
- 13. (a) Low temperature; (b) lethargy; (c) poor feeding; (d) periods of apnea without obvious cause; (e) any unexplained change in behavior; (f) drainage from the eyes, cord, or circumcision.
- 14. (a) Vitamin K, which is necessary for normal blood coagulation, is given because the infant's gastrointestinal tract is sterile at birth and temporarily lacks the microorganisms that will make this vitamin. (b) Erythromycin ointment is required by state law to prevent gonorrhea acquired in the mother's birth canal. (c) Hepatitis B immunization is given to promote the infant's manufacture of antibodies against this viral infection of the liver.
- 15. Mothers who are positive for hepatitis B (carriers) may transmit the organism to their infant at birth. The first dose of a series of three doses of vaccine is given within 12 hours of birth to infants of mothers who are hepatitis carriers. These infants also receive hepatitis B immune globulin within 12 hours to provide passive antibody protection until the infant manufactures his or her own active antibodies to the virus.

## **Check Yourself**

1, c; 2, b; 3, a; 4, d; 5, b; 6, a; 7, d; 8, a; 9, b; 10, c

### **CHAPTER 22**

- 1. b, e, a, c, d
- 2. (a) The breastfed infant needs 308 to 363 calories/day (cal/day) if calculated using kilograms (3.628 kg × 85 cal/kg = 308 cal/day; 3.628 kg × 100 cal/kg = 362.8 cal/day). If calculated using pounds, the breastfed infant needs 312 to 360 cal/day (8 lb × 39 cal/lb = 312 cal/day; 8 lb × 45 cal/lb = 360 cal/day) The same infant, if formula-fed, needs 363 to 399 cal/day if calculated using kilograms (3.628 kg × 100 cal/kg = 362.8 cal/day; 3.628 kg × 110 cal/kg = 399 cal/day). If calculated using pounds, the formula-fed infant needs 360 to 400 cal/day (8 lb × 45 cal/lb = 360 cal/day; 8 lb × 50 cal/lb = 400 cal/day). (b) The infant needs a range of 15.4 to 18.2 oz of breast milk/day or 18 to 20 oz of formula/day.
- 3. (a) Colostrum is produced during lactogenesis I. It is a thick yellow substance that is rich in immunoglobulins, especially IgA. It has laxative effects and is high in protein, some vitamins, and minerals. It is lower in carbohydrates, fat, lactose, and some vitamins than mature milk.
  - (b) Transitional milk is produced during lactogenesis II. It is lower in immunoglobulins and proteins but higher in lactose, fat, and calories than colostrum. The vitamin content is similar to that of mature milk. (c) Mature milk replaces transitional milk during lactogenesis III. It is bluish and provides 20 cal/oz. Immunoglobulins are provided in mature milk throughout lactation.
- 4. Refer to text, pp. 437-438, to complete this exercise.
- 5. Bifidus factor promotes the growth of *Lactobacillus bifidus*, which increases acidity in the gastrointestinal tract. Leukocytes (macrophages) secrete lysozyme, which acts against gram-positive and enteric bacteria. Lactoferrin inhibits the growth of iron-dependent bacteria. Immunoglobulins, particularly IgA, help protect against gastrointestinal infections.
- 6. (a) Prolactin stimulates the breasts to produce milk. It is enhanced by suckling and removal of milk from the breasts. It is inhibited by estrogen, progesterone, and human chorionic somatomammotropin during pregnancy and by inadequate removal of milk after nursing begins.
  - (b) Oxytocin causes the milk ejection reflex. It is enhanced by comfort, thinking about the infant, and the stimulation of suckling. It is inhibited by discomfort or inadequate suckling.
- 7. Rolling flat nipples stimulates them to become more erect. Pumping breasts for a few minutes before nursing or using a breast shield draws inverted nipples out so that the infant can grasp them. The use of breast shells in late pregnancy or between feedings to help draw nipples is controversial. Stretching or other manipulation of the nipples is unnecessary and should be avoided during pregnancy because it may cause uterine contraction.

- 8. (a) Feel like a cheek; (b) slightly firmer than a cheek; (c) hard, shiny, tender, taut tissue.
- 9. (a) The mother cups the breast in her palm with her thumb on top and fingers underneath and behind the areola. (b) In the scissors or V position, the mother places her index and middle fingers above and beneath the areola to guide her nipple to the infant
- 10. The mother can bring the infant into a more horizontal position and nearer to her body. She should not indent the breast tissue, because this could interfere with milk flow or change the position of the nipple in the infant's mouth and lead to sore nipples.
- 11. (a) Nutritive suckling is evidenced by smooth continuous movements, with occasional pauses to rest. Swallowing may follow each suck or after two or three sucks. (b) Non-nutritive sucking produces fluttery or choppy motions without the sound of swallowing. (c) Infant swallowing has a soft "ka" or "ah" sound.
- 12. (a) For breastfeeding, burp when non-nutritive suckling begins and change to the other breast. For formula feeding, burp after approximately 0.5 ounce of formula in the early days and then midway in the feeding when the infant's intake increases.
  - (b) Break suction before removing the infant from the breast by inserting a finger between the infant's gums or indenting the breast tissue near the infant's mouth.
- 13. The infant's cheeks will show dimpling, and he or she will make smacking or clicking sounds if more of the areola should be in the mouth. The infant's lips should be 2.5 to 3.8 cm (1 to 1½ inches) from the base of the nipple if there is enough of the areola in the mouth.
- 14. Frequent breastfeeding enhances milk production and stimulates peristalsis, which increases the number of stools and thus helps the body excrete bilirubin.
- 15. (a) Early and frequent nursing (every 2 to 3 hours) for adequate lengths of time during the day and night helps prevent engorgement. Avoiding formula or water supplements causes the infant to eat more often than if formula is used.
  - (b) Treatment includes feeding every 1½ to 2 hours; cold applications between feedings; heat application shortly before feeding; massage to speed milk release; softening the areola by using a pump or expressing milk to begin flow or pressing gently on the areola to move swelling back. Give medication for discomfort; advise the mother to wear a well-fitting (but not tight) bra 24 hours a day.
- 16. Serious infections such as untreated tuberculosis, HIV infection, galactosemia, and maternal chemotherapy. Maternal substance abuse is usually also a contraindication to breastfeeding although some women taking methadone or buprenorphine may be allowed to breastfeed. Mothers with infectious conditions or who take medications unsafe for the infant also should not breastfeed.

- 17. (a) Glass or rigid polypropylene plastic containers with tight caps. (b) Milk can be stored in the refrigerator for 72 hours or in the freezer of a refrigerator for 1 month; it can be kept in a deep freeze at -17° C (0° F) for 6 to 12 months. (c) Do not microwave. Thaw in the refrigerator or by holding under running water.
- 18. The American Academy of Pediatrics and American Dietetics Association recommend breast milk only for infants during the first 6 months. Although solid foods are added at approximately 6 months, the recommendation is for breastfeeding to continue for at least 1 year. However, the decision of how long to breastfeed is up to the mother.
- 19. (a) Open the bottle and add a cap for single-serving containers. For multiserving cans, wash the top of the can and the can opener just before opening and shake the can. Pour into washed bottles and cap. Do not dilute. Refrigerate an open can and discard any remaining milk after 48 hours.
  - (b) Dilute the concentrated liquid with an equal part of water. Do not overdilute or underdilute. Fill clean bottles with diluted formula as in ready to feed.
  - (c) Dilute formula in a clean bottle exactly as directed, usually one scoop for each 2 oz of water. Mix well. As in concentrated liquid formula, do not overdilute or underdilute. Cover opened cans of powder and use within 4 weeks of opening.
- 20. (a) Feed the infant every 3 to 4 hours, following the infant's hunger cues instead of a rigid schedule. (b) Do not microwave formula, because it might have hot spots that would burn the infant. Heat by placing bottle in warm water. (c) Do not prop the bottle. Propping can cause aspiration of formula and increases the incidence of ear infections and dental caries (when the primary teeth erupt). (d) Discard all remaining formula after 1 hour of use.

1, c; 2, b; 3, a; 4, d; 5, a; 6, d; 7, b; 8, a; 9, c; 10, d

# **Case Study**

- 1. A good initial action would be to help Margaret calm her fussy baby so that the infant will be more likely to nurse. This action accomplishes two goals: (1) it helps Margaret learn the skill of comforting her infant;, and (2) it increases the likelihood that the infant will nurse well when positioned properly at the breast.
- 2. After the infant is calmer, suggest positions that Margaret might use to begin nursing. Support her arm in the chosen position with pillows or blankets. Explain the basics of helping her infant latch on to the breast—stimulating the infant's mouth until it opens wide, then drawing the infant close; inserting the nipple and areola well back into the mouth; checking to see that the lips are flared on the breast tissue. Describe and have Margaret observe for typical patterns that indicate nutritive suckling: smooth rhythmic suckling, interrupted by swallowing with a soft "ka" or "ah" sound.

- 3. (a) Teach Margaret that the milk ejection reflex can take as long as 5 minutes to occur and nursing periods that are too short will provide only the foremilk, which has a lower fat content, is less satisfying, and does not promote the infant's growth. If the infant receives only the foremilk regularly, she will want to nurse often and will be less satisfied. Engorgement is also more likely. Duration is generally at least 10 to 15 minutes on each breast.
  - (b) Infants usually feed every 1.5 to 3 hours, and the mother should plan on nursing 8 to 12 times in each 24-hour period.
- 4. Wear a well-fitting bra day and night. Avoid creams, ointments, or soaps on the breasts. Wash the nipples with plain water. Wear absorbent pads in the bra if breasts are leaking, but do not allow the wet pad to have prolonged contact with the breast. Leave bra flaps down after nursing. See also "Nursing Care Plan: Engorged Breasts and Painful Nipples" and "Mothers Want to Know: Solutions to Common Breastfeeding Problems".
- 5. Refer to "Mothers Want to Know: Is My Baby Getting Enough Milk?" (see Chapter 22).

#### **CHAPTER 23**

- 1. g, d, f, e, c, b, h, a
- 2. Refer to text, pp. 462-465, to complete this exercise.
- 3. (a) The harness should be easy to fasten with shoulder straps at or just below the shoulder level; the restraint clip should be at midchest or axillary level. (b) The seat should face the rear of the vehicle until the child is 2 years old or at the highest weight or height recommended by the manufacturer. (c) The safest place is in the center of the back seat. (d) Secure the car seat with the automobile seat belt in the correct area. (e) Do not place car seat in front passenger seat, especially if the car has an air bag.
- 4. See "Parents Want to Know: Methods to Relieve Crying in Infants," p. 468.
- 5. When someone shakes a baby, hemorrhage of the brain, fractures, and spinal cord or eye injury can result. Parents should never shake an infant and should seek help if they feel angry enough to do this.
- 6. Position the infant on the back for sleep, not in a prone position. Do not place pillows or soft stuffed toys in the crib. The infant should not sleep with another person or on a soft surface.
- 7. Placing the infant on the abdomen when awake and supervised and supine at alternating ends of the crib for sleep will help prevent flattening of the head. The infant should not spend prolonged time in infant or car seats where pressure is put on the back of the head.
- 8. (a) Formula-fed infants usually pass one stool each day; breastfed infants may have one after each feeding or, when they are older, every 2 or 3 days. Stools should not be hard and dry (constipated) nor should

they be watery or leave a water ring on the diaper (diarrhea). Straining and redness in the face when passing stools are normal. (b) There should be no smoking inside the home or near the infant. Infants exposed to smoke have more respiratory infections and a higher incidence of SIDS. (c) Cut nails straight across with a clipper or blunt-ended trimmer and then smooth with an emery board. They should not be cut too short. Cutting them while the infant sleeps may be easier. (d) Discard any pacifier that is cracked, torn, sticky, or pulled away from its shield. Replace pacifiers every 1 to 2 months. Have several clean and ready to use. Never put a pacifier on a string around the neck, but clip it to clothing with a short band. Malocclusion is not a risk unless sucking continues beyond the time the secondary teeth appear.

- 9. Infants sleep 5 hours at night by age 3 to 4 months. By 1 year they sleep about 10 hours at night.. Teething and illness may cause night wakening, however.
- 10. Any of these remedies may be used—change diapers as soon as possible when wet or soiled; wash the area gently with soap and water; avoid disposable wipes with alcohol, perfume, or preservatives; expose the area to air; apply a thin layer of petrolatum or zinc oxide cream.
- 11. (a) In spitting up, a small amount of milk is lost with the burp; it is not forcefully expelled. (b) Vomiting involves a large amount of milk, vomited with force. If it continues, the parents should report it to the health care provider.
- 12. Use these facts when formulating your answer:
  - Early feeding of solids replaces milk, which is easily digested, with a food that is not taken or digested well.
  - The extrusion reflex makes feeding of solids difficult until the age of 4 to 6 months.
  - Early feeding will not help the infant sleep through the night.
- 13. (a) 3 months; (b) 1 to 3 months; (c) 1 to 4 months.
- 14. Well-baby check-ups assess growth and development, answer parent questions, identify abnormalities, allow infants to receive immunizations, and provide anticipatory parent guidance.
- 15. If signs of dyspnea occur (sustained respiratory rate > 60 breaths per minute [bpm] or < 30 bpm, retractions, cyanosis, or extreme pallor) or the infant is hard to arouse, parents should see their pediatrician or visit an emergency department. Sudden respiratory distress in a well infant may indicate aspiration, and parents should summon paramedics.
- 16. Avoid having the infant sleep in a prone position, overheating the infant, or letting the infant sleep with another person; provide a firm sleeping surface; allow no loose blankets, pillows, or stuffed toys in the infant's bed; avoid smoking during or after pregnancy.

# **Check Yourself**

1, c; 2, a; 3, b; 4, d; 5, c

#### **CHAPTER 24**

- 1. c, a, e, b, d
- (a) Development of independence from parents is interrupted; the teenage girl usually becomes more dependent on parents or a boyfriend financially and emotionally, rather than becoming more independent.
   (b) Education is often interrupted and may never be completed, but some adolescents become motivated to change and become more goal-directed.
   (c) Reliance on the welfare system is more likely because of incomplete education and limited job skills.
- 3. Pregnancy-associated hypertension, anemia, cephalopelvic disproportion, premature and low-birth-weight infants, perinatal mortality, abusive relationship, and sexually transmitted diseases (STDs).
- 4. Children of teenage mothers are more likely to have impaired intellectual functioning and poor school adjustment. In addition, they tend to repeat the cycle and become teenage parents themselves.
- 5. Adolescents are more likely to seek regular prenatal care if they go to caregivers who are in a convenient location, who have after-school appointments, and if attitudes of staff are friendly and accepting of their special needs, treating the teen as a partner in her care.
- 6. (a) Higher incidence of chromosome abnormalities such as Down syndrome. (b) Increased likelihood of underlying chronic conditions that complicate pregnancy, such as diabetes, hypertension, and myomas. (c) Higher incidence of spontaneous abortion, stillbirth, preeclampsia, gestational diabetes, placenta previa, abruptio placentae, multifetal gestation, preterm birth, low-birth-weight infants, and cesarean birth.
- 7. (a) She may have less energy to cope with the demands of an infant plus the daily activities of living. (b) She may have less peer and family support because most other women her age have teenagers or young adults, and family members may not be available.
- 8. Most substances taken by the mother cross the placenta and enter the fetal circulation. The fetus cannot metabolize the substance as quickly as the mother, so the substance lingers for a prolonged time in the fetal body.
- 9. Refer to text, Table 24-2, p. 486, to complete this exercise.
- 10. Cocaine stimulates uterine contractions. Abruptio placentae, premature rupture of the membranes, preterm labor, precipitous delivery, preeclampsia, fetal hypoxia, meconium staining, and stillbirth are more likely to occur, and the nurse should be prepared for these possibilities.
- (a) Late prenatal care, failing to keep appointments, not following recommendations, defensive or hostile behavior.
   (b) Poor grooming, inadequate weight

gain, fresh needle punctures, signs of cellulitis or thrombosed veins. (c) Depression, seizures, hepatitis, cellulitis, STDs, hypertension, suicide attempts, insomnia, panic attacks, exhaustion, heart palpitations. (d) Spontaneous abortions, premature births, abruptio placentae, stillbirths. (e) Anger or apathy toward pregnancy, especially late in the pregnancy.

- 12. (a) Profuse sweating, hypertension, tachycardia, irregular respirations, lethargic response to labor, lack of interest in interventions, dilated pupils, increased body temperature, sudden onset of severely painful contractions, anger, emotional lability and paranoia, fetal tachycardia or bradycardia, late decelerations, and fetal hyperactivity. (b) Withdrawal symptoms such as yawning, diaphoresis, rhinorrhea, restlessness, excessive tearing, nausea, vomiting, abdominal cramping.
- 13. Facial abnormalities cause parental concerns about how others will accept their child, because the defect is obvious. Genital defects cause ambiguity and anxiety about the child's identity—is the baby a boy or a girl? How should the baby be dressed? What name should be given?
- 14. Parents must grieve for the loss of the expected normal child before they can detach from this fantasy and move on to accepting the child they have.
- 15. The father, as well as the mother, must be assisted to deal with the shock and sadness, rather than all attention being focused on the mother's grief. Only when the father has help to cope with his emotions can he support his partner and explain the loss to the couple's family and friends.
- 16. (a) Multiple injury sites, especially of the abdomen, face, arms, buttocks, and breasts, late entry into prenatal care and missed appointments, STDs, postpartum depression, low maternal weight gain, anemia, more likely to abuse substances. (b) Spontaneous abortion, prematurity, abruptio placentae, premature rupture of membranes, fetal death, and low birth weight.
- 17. (a) Tension building, when threats and angry behaviors escalate; increased use of alcohol and drugs; the woman tries to avoid or placate her abuser. (b) Battering, with hitting, burning, beating, or raping the woman. The woman often simply endures the abuse. (c) Honeymoon or calm phase, when the abuser is overly solicitous and tries to make up with his partner. He often insists on having intercourse to prove that she forgives him. The woman wants to believe that he will never abuse her again.
- 18. Any questioning should be done when the woman is alone to avoid repercussions to her later from her abuser. Tell the woman that all women are asked the same questions. Include inquires about being hit, slapped, forced to have sex, or otherwise hurt by someone within the last year; whether it has happened during the pregnancy; and whether she is afraid of anyone. Other questions will follow, depending on the woman's answers.

#### **Check Yourself**

1, c; 2, c; 3, d; 4, a; 5, b; 6, c; 7, a; 8, b; 9, d; 10, a; 11, d

#### **CHAPTER 25**

- 1. e, d, c, h, f, b, g, a
- 2. Termination of a pregnancy without action taken by the woman or any other person. *Miscarriage* is a term generally used by laypeople but is becoming more common in usage by professionals.
- 3. Refer to text, pp. 504-507, to complete this exercise.
- 4. (a) Fibrinogen level decreased; (b) platelets decreased; (c) prothrombin time prolonged; (d) activated partial thromboplastin time prolonged; (e) D-dimer positive, confirming fibrin split products.
- 5. Refer to text, p. 507, to formulate your explanation. If desired, incorporate personal experiences of early pregnancy loss into your explanation.
- 6. Abrupt onset of shoulder pain may occur with a ruptured ectopic pregnancy because blood accumulated in the abdomen irritates the phrenic nerve. Refer to Box 25-1, p. 508, to list risk factors.
- 7. Explain the side effects, such as nausea and vomiting. Teach the woman to refrain from drinking alcohol, ingesting vitamins with folic acid, or having sexual intercourse until human chorionic gonadotropin (hCG) is not detectable in the serum (usually 2 to 4 weeks). Keeping follow-up appointments should also be emphasized.
- 8. Elevated hCG level; vaginal bleeding that varies in amount and color; uterine enlargement more than expected for the gestation; undetectable fetal heart activity or ultrasound pattern with characteristic vesicles; excessive nausea and vomiting; early onset of preeclampsia. Hydatidiform mole is another name for gestational trophoblastic disease.
- 9. Most tissue in gestational trophoblastic disease is benign, but choriocarcinoma is a possibility. Before the abnormal tissue is evacuated, the woman will be evaluated for metastatic disease. The serum hCG level will be evaluated every 1 to 2 weeks until normal levels are attained and then repeated every 1 to 2 months for 1 year. Pregnancy must be avoided during this period.
- 10. Foods high in iron should be emphasized to aid in restoring hemoglobin levels and in the body's defenses against infection. These include liver, red meat, spinach, egg yolks, carrots, and raisins. Foods high in vitamin C may help iron to be used more effectively. Use the information in Chapter 9 to formulate your explanation.
- 11. Refer to text, pp. 512-516, nursing process, 516-518, to complete this chart and question 12.
- 12. The woman and family should be taught to assess the vaginal discharge, fetal movement counts, and uterine activity. She should be given guidelines for what to report. Curtailment of sexual intercourse and return physician visits should be discussed as well.

- Developing a plan of care suitable for the individual family improves the likelihood of safe home management and that emergency care will be started immediately if the need arises.
- 13. Cocaine is a vasoconstrictor, including constriction of the uterine endometrial arteries, which may lead to premature placental separation.
- 14. Much or all of the blood may be trapped by the placenta, which may remain attached at the edges.
- 15. (a) Tachycardia, diminished peripheral pulses, normal or slightly decreased blood pressure, tachypnea, pallor and coolness of the skin and mucous membranes. (b) Falling blood pressure, pallor, skin that is cold and clammy, urine output less than 30 mL/hr, restlessness, agitation, decreased mentation
- 16. In any order—lateral positioning with the head flat to increase cardiac return and enhance circulation to the placenta and vital organs; limited maternal movement to reduce demand for oxygen; providing explanations, reassurance, and emotional support to reduce anxiety that would increase maternal demand for oxygen.
- 17. (a) Reduced blood flow causes a reduced glomerular filtration rate, which causes a rise in blood urea nitrogen (BUN), creatinine, and uric acid levels. Glomerular damage caused by reduced perfusion allows protein to leak across the glomerular membrane, resulting in interstitial fluid accumulation, hypovolemia, and increased blood viscosity and hematocrit level (hemoconcentration). Angiotensin II and aldosterone are secreted in response to hypovolemia, further increasing the blood pressure. (b) Reduced perfusion decreases liver function. Hepatic edema and subcapsular hemorrhage may occur. Serum may have elevated liver enzyme levels. (c) Vasoconstriction leads to pressure-induced rupture of small capillaries, resulting in small cerebral hemorrhages. Symptoms such as headache and visual disturbances may result. (d) Reduced oncotic pressure can result in pulmonary edema. (e) Reduced perfusion can cause infarctions or abruptio placentae. The risk of disseminated intravascular coagulopathy is also higher. The fetus may have growth restriction and persistent hypoxemia, resulting in fetal acidosis, mental retardation, or death.
- 18. Hypertension (systolic blood pressure ≥ 140 mm Hg or diastolic blood pressure ≥ 90 mm Hg) and proteinuria. Edema may occur. Expected edema of pregnancy is usually mild and remains in the feet and legs. If edema accompanies other signs of preeclampsia it may be preceded by sudden weight gain and may be above the waist.
- 19. Epigastric pain occurs with hepatic capsule distention, which often heralds an imminent seizure.
- 20. Central nervous system depression, possibly resulting in diminished or absent deep tendon reflexes, respiratory depression, and hypotension. Reduced urinary output can cause magnesium to accumulate to unsafe levels. Toxicity is more likely if serum level is greater than 8 mg/dL.

- 21. Calcium gluconate.
- 22. Chronic hypertension is present before pregnancy or before 20 weeks of gestation, may occur with hypertension of pregnancy.
- 23. (a) The woman must have Rh-negative blood because she will not make anti-Rh antibodies if she is Rh-positive. (b) The newborn must have Rh-positive blood because Rh-negative blood cannot induce the development of anti-Rh antibodies in the Rh-negative mother. (c) Indirect Coombs' test should be negative, indicating that the woman has not made anti-Rh antibodies (become sensitized) to Rh-positive blood during the pregnancy. (d) The direct Coombs' test identifies maternal antibodies in the newborn's blood and should be negative.
- 24. ABO incompatibility can occur if a type O mother has a fetus that is type A, B, or AB, because these blood types contain an antigen that is not present on type O erythrocytes. Many type O people have developed high levels of antibodies to blood types A, B, or AB, and the antibodies can cross the placenta and damage fetal erythrocytes that are one of these types. The effects are usually less severe than Rh incompatibility.

1, b; 2, d; 3, a; 4, d; 5, c; 6, b; 7, d; 8, b; 9, a; 10, d; 11, c

# **Case Study**

- 1. The main objective of the nurse's assessment is to identify why Patricia had a sudden excessive weight gain. Preeclampsia is a likely suspect, but the nurse must assess for other possible causes, such as a substantially increased food intake or sudden decrease in activity. Excessive salt intake is another possibility.
- The staff must determine whether Patricia's weight gain is the result of preeclampsia and take steps to treat it.
- 3. The nurse should assess for other signs and symptoms because preeclampsia is a serious complication of pregnancy: hypertension and elevated urine protein, often accompanied by severe edema; epigastric pain; visual disturbances such as spots or blurring; severe and unrelenting headache; dyspnea.
- 4. A dipstick test for proteinuria would be performed to identify excessive levels of protein in the urine. Reduced kidney perfusion causes glomerular damage, causing loss of protein in the urine. Testing for glucose and ketones or other tests might be performed, although these do not directly relate to preeclampsia.
- 5. The nurse needs to know Patricia's past pattern of weight gain and previous vital signs to evaluate today's information more accurately.
- 6. The nurse should ask Patricia whether her rings are tighter than usual (finger edema), whether she sees spots in front of her eyes or has blurring of vision or whether she has had severe headaches (cerebral edema), whether she has upper abdominal pain or nausea (distended liver capsule), and whether she has difficulty in breathing (pulmonary edema).

- 7. Refer to Table 25-2, p. 523, to complete this question.
- 8. Patricia's preeclampsia is mild, and the fetal signs are favorable. Because the fetus is at 34 weeks of gestation, delay of birth would be good unless Patricia's preeclampsia worsens. In that case, poor placental perfusion is likely to cause the fetus more problems, including possible fetal demise, than preterm delivery.
- 9. Teaching involves activity restrictions, including how to achieve them, assessment of fetal activity, maternal blood pressure, weight, and urine protein level. The woman and family must be taught what signs and symptoms to report and when to return for fetal surveillance studies and frequent prenatal visits. List reasons that you and classmates identify for including family or significant others in Patricia's teaching.

# **CHAPTER 26**

- 1. c, e, b, f, d, a
- 2. In any order: (a) polydipsia (excess thirst as the body attempts to dilute glucose load with fluid drawn from intracellular space); (b) polyuria (excess urine output as the body uses osmotic diuresis to excrete excess glucose); (c) polyphagia (excess appetite as the body attempts to metabolize food to provide glucose for normal cell metabolism); (d) weight loss (cell starvation despite large food intake).
- 3. (a) Early pregnancy—little change in maternal metabolic rate and energy need; increasing insulin release in response to serum glucose, often leading to hypoglycemia; nausea and vomiting increase likelihood of hypoglycemia; glucose and insulin availability favors fat storage to prepare for fetal energy use during second trimester. (b) Late pregnancy—rise in placental hormone levels (estrogen, progesterone, human placental lactogen) creates insulin resistance, allowing abundant glucose supply to be available to fetus. The same hormones can create hyperglycemia in the mother if her pancreas cannot respond with increased insulin to metabolize increased glucose.
- 4. Hypoglycemia and hyperglycemia are associated with more spontaneous abortions, congenital malformations, hypertension, urinary tract infections, and greater tendency toward ketoacidosis. Fetal complications can include hydramnios, premature rupture of the membranes, intrauterine growth restriction, and abnormal fetal size. Neonatal effects include hypoglycemia, hypocalcemia, hyperbilirubinemia, and respiratory distress syndrome.
- 5. With no vascular impairment, hyperglycemia can lead to macrosomia if the mother's glucose level remains high or poorly controlled. Vascular impairment limits glucose and oxygen transport to the fetus and can result in intrauterine growth restriction.
- (a) First trimester—insulin needs decrease because of reduced maternal food intake and uptake of glucose by embryo/fetus.
   (b) Second and third

- trimesters—needs increase because of maternal insulin resistance and greater food intake. (c) Labor—needs usually decrease because of exertion and reduced food intake. (d) Postpartum—needs decrease because of loss of hormones that caused insulin resistance from the placenta.
- 7. If her glucose challenge test (GCT, a screening test) result is 140 mg/dL or higher, she needs the diagnostic 3-hour OGTT (oral GTT) to determine whether she has gestational diabetes mellitus. GCT levels of 130 or 135 mg/dL may be used to indicate the need for the diagnostic OGTT test.
- 8. Releasing tissue after needle insertion; injection over 2 to 4 seconds; quick needle withdrawal.
- 9. These sugars raise blood glucose levels quickly to high levels (hyperglycemia) and alter glucose control for many hours. Correct hypoglycemia with three or four glucose tablets, ½ cup fruit juice or regular soft drink, crackers, or 1 tablespoon sugar or honey. Refer to p. 545.
- Rales, dyspnea on exertion, cough, hemoptysis.
   Progressive edema and tachypnea are added signs.
- 11. Class III because she has marked symptoms of cardiac decompensation with less than ordinary activity.
- 12. Anticoagulants of choice include enoxaparin or heparin because these drugs do not cross the placenta.
- 13. Each labor contraction causes up to 500 mL of blood to be shifted from the uterus and placenta to the central circulation. Approximately 500 mL of blood returns to the central circulation when the placenta delivers. The added blood volume increases the heart's workload and can result in congestive heart failure if the heart does not have normal function.
- 14. Her excessive weight gain may be caused by any of several factors or a combination of factors, such as excess food, fluid retention from cardiac decompensation with edema, excess salt intake, or preeclampsia (see also Chapter 25). You must therefore assess her diet and assess for other signs and symptoms of cardiac decompensation and preeclampsia, such as hypertension, proteinuria, edema, dyspnea, and hyperactive reflexes.
- 15. Folic acid is needed for DNA synthesis, a prerequisite for cell duplication and thegrowth of the fetus and placenta. Folic acid deficiency is associated with a higher incidence of neural tube defects. Obtaining the required pregnancy amount of folic acid by diet alone is difficult, and folic acid is often destroyed by cooking.
- Prematurity and intrauterine growth restriction increase fetal morbidity and mortality.
- 17. Temporary cessation of bone marrow function, jaundice, severe pain in joints and major organs; proneness to pyelonephritis, bone infection, and heart disease.
- 18. Increased spontaneous abortion and fetal death in the first trimester. After the first trimester, prognosis is good for a live birth if there is no active disease. The neonate is vulnerable to permanent congenital heart block that requires a pacemaker.

- 19. Many anticonvulsants are associated with significant fetal abnormalities and coagulation abnormalities but without the drugs, seizures are more likely to occur. Generalized seizures may cause fetal hypoxia, acidosis, and death but these are not the only type of seizure that a woman may have.
- 20. (a) Early (acute) stage—flulike symptoms for a few weeks, followed by seroconversion a few weeks or months later. (b) Middle (asymptomatic) period—low-level viral replication and loss of CD4 cells. (c) Transitional period—symptomatic disease. (d) Late (crisis) period—symptomatic disease
- 21. Use the information in the text, pp. 561-562, to complete this table.
- 22. AIDS is said to occur when the immune system no longer protects the person and opportunistic infections occur. This occurs during stages 3 and 4 of HIV infection.
- 23. Zidovudine (recommended for pregnant women) in a multidrug regimen. Other drug classes in therapy may include nucleotide analogues, nucleoside analogues, reverse transcriptase inhibitors, and protease inhibitors.
- 24. Support grieving and retention of client control; promote wellness (nutrition, rest, activity, avoidance of crowds and poor sanitary conditions, skin care); teach that breastfeeding is contraindicated; reinforce medication information; give support related to anxiety about infant's possible HIV-positive status.
- 25. Use the information in the text, pp. 556, 568-561, to complete this table.

1, b; 2, b; 3, a; 4, d; 5, a; 6, c; 7, d; 8, a; 9, b; 10, d; 11, c; 12, d

# **Case Study**

- 1. During early pregnancy, fetal demand for glucose, coupled with maternal nausea and vomiting, tends to cause maternal hypoglycaemia. Debra is near the beginning of the second trimester, so increasing resistance to insulin in her cells and more rapid breakdown of insulin occur to make more glucose available to her fetus.
- 2. Debra will probably need increasing amounts of insulin as her pregnancy progresses. In addition, the goal is to keep her blood glucose level as near to normal as possible, so she will need to test her blood glucose as many as four to six times each day and may take more frequent insulin doses (regular and intermediate-acting). Her diet should have 30 kcal/kg/day distributed among three meals and two or more snacks.
- 3. Routine assessments at each prenatal visit include vital signs and fetal heart rate, assessment of her blood glucose levels (including daily logs), and urinalysis for protein, glucose, and ketones. Glycosylated hypoglycemia testing is performed as needed.

- 4. Tests needed as pregnancy progresses are designed to evaluate placental function and fetal health and maturity. These may include multiple marker screening, ultrasound, kick counts, nonstress or contraction stress test, biophysical profile, amniotic fluid index, and amniocentesis to evaluate fetal lung maturity.
- Possible fetal effects include congenital defects, large or small fetal size, and persistent fetal hypoxia. If her diabetic control of glucose is good, fetal effects may be minimal.
- 6. Labor may be induced or cesarean delivery performed if the fetus shows signs of decreased placental perfusion with hypoxia. While in labor, Debra will have hourly blood glucose level evaluations to determine her need for IV infusion of regular insulin or glucose. Tight glucose control during labor minimizes newborn hypoglycemia.
- 7. The neonatal nurse should anticipate possible newborn hypoglycemia if the newborn was exposed to high maternal blood glucose in utero, with high fetal insulin secretion to metabolize the glucose. After birth, the glucose supply is cut off while the pancreas continues to secrete large quantities of insulin temporarily. This is most likely to occur if Debra's blood glucose levels were often high.
- 8. The newborn will need frequent blood glucose monitoring for the first few hours after birth. Care for newborn hypoglycemia, hyperbilirubinemia, or respiratory distress syndrome may be required. See Chapter 30 for more information about caring for the infant of a diabetic mother.

# **CHAPTER 27**

- 1. c, g, d, e, a, f, b
- 2. Uterine contractions must be (a) coordinated, (b) strong enough, and (c) numerous enough to propel the fetus through the woman's pelvis.
- 3. Use Table 27-1, p. 569, in the text to complete this question.
- 4. Hypotonic dysfunction may cause anxiety because the woman expects to be progressing faster; hypertonic dysfunction is stressful because of the near-constant discomfort without significant progress. The stress response, associated with anxiety and fear, causes the secretion of catecholamines and consumption of glucose, which interfere with normal uterine contraction. Nursing measures include therapeutic communication, pain relief, promotion of relaxation and rest, and positioning.
- 5. All nursing actions center on helping the woman make each push most effective. Examples include laboring down or delayed pushing, pushing with every other contraction, use of upright positions to push, explaining the expected sensations, coaching her if she cannot feel the urge to push, and reassuring her that there is not an absolute deadline for delivery.

- 6. Upright positions add the force of gravity to maternal pushes.
- 7. (a) Help the woman understand that her tissues can distend to accommodate the fetus; apply warm compresses to the perineum. (b) Coach her about when to push and stop pushing if she cannot feel contractions well. Help her understand that effective pain management by any method, including nonpharmacologic measures, promotes the progress of labor. (c) Teach the woman to push only when she feels the urge or with every other contraction; administer fluids as ordered; offer reassurance.
- 8. Upright positions favor fetal descent (gravity) and, with that descent, fetal head rotation. Effective positions for pushing may include squatting, semisitting, side-lying, pushing on the toilet, and/or lunging.
- In any order: (a) uterine overdistention with hypotonic dysfunction; (b) abnormal fetal presentation(s);
   (c) fetal hypoxia; (d) postpartum hemorrhage caused by uterine overdistention.
- 10. (a) Dilation at least 1.2 cm/hr, descent at least 1.0 cm/hr.(b) Dilation at least 1.5 cm/hr, descent at least 2.0 cm/hr.
- 11. (a) Promotion of comfort, conservation of energy, emotional support, position changes that favor normal progress, and assessments for infection. (b) Observation for signs of intrauterine infection and for compromised fetal oxygenation.
- 12. (a) Place her in a side-lying position, administer oxygen, maintain blood volume with nonoxytocin IV fluids, stop oxytocin if in use, administer terbutaline or other tocolytic drug that may be ordered. (b) Help the woman focus on nonpharmacologic pain control methods if analgesia is not possible or has not yet taken effect; remain with the woman.
- 13. Urinary incontinence, increased vaginal discharge, loss of the mucous plug.
- 14. See the text, pp. 577-579, to complete this exercise.
- 15. Maternal and fetal tachycardia, decreased blood pressure, wide pulse pressure, dysrhythmias, myocardial ischemia, chest pain, pulmonary edema, hyperglycemia and hypokalemia, headache, tremors, and restlessness.
- 16. (a) Block the action of prostaglandins, which stimulate uterine contractions; an example is indomethacin (Indocin). (b) Block the action of calcium, which is necessary for muscle contraction; an example is nifedipine (Adalat, Procardia).
- 17. (a) Observe maternal blood pressure, pulse, and respirations and fetal heart rate to identify tachycardia or hypotension; assess lung sounds; assess for the presence of dyspnea or chest pain to identify pulmonary edema or myocardial ischemia; obtain ordered glucose and potassium levels. (b) Observe for urine output of at least 30 mL/hr, presence of deep tendon reflexes, and respirations of at least 12 breaths/min; assess heart and lung sounds; observe bowel sounds and assess for constipation; have calcium gluconate available. (c) Observe for nausea, vomiting, heartburn, skin rash, and prolonged bleeding; observe for signs of infection other than fever; check fundal

- height; have woman do kick counts to identify fetal movements. (d) Teach about flushing of the skin and headache; observe maternal pulse rate (report if over 120 bpm), fetal heart rate, and maternal blood pressure; warn of postural hypotension, and teach woman to assume a sitting or standing position slowly after lying down. (e) Assess lung sounds; teach woman to report chest pain or heaviness or any difficulty in breathing.
- 18. (a) Occult prolapsed cord cannot be seen or felt on vaginal examination but is suspected based on fetal heart rate. (b) The cord may slip into the vagina, where it can be felt as a pulsating mass during vaginal examination. (c) Complete prolapsed cord slips outside the vagina, where it is visible.
- 19. Relieve pressure on the cord by any of several measures, including positioning the woman so that her hips are higher than her head and pushing the fetal presenting part upward; increase oxygen delivery to the placenta. Handling the cord may induce arterial spasm in the cord vessels.
- 20. In any order: (a) complete rupture—direct communication between the uterine and peritoneal cavities; (b) incomplete rupture—rupture into the peritoneum or broad ligament but not into the peritoneal cavity.; (c) dehiscence—partial separation of a previous uterine scar.
- 21. Pushing on an uncontracted uterus to expel clots after birth may result in uterine inversion. Massage the uterus until it is firm before expelling clots with fundal pressure. Support the lower uterus with one hand just above the symphysis. See also Procedure 17-1, p. 336.
- 22. Amniotic fluid is rich in thromboplastin, initiating uncontrolled clotting that consumes normal clotting factors.
- 23. Evaluation and stabilization of maternal injuries; following basic resuscitation rules; arresting hemorrhage; avoiding prolonged supine positioning; evaluating injuries to mother and fetus; expecting large fluid resuscitation needs; providing Rh immune globulin if a fetal to maternal hemorrhage is suspected in the Rho(D)-negative woman.

1, c; 2, b; 3, d; 4, a; 5, c; 6, a; 7, d; 8, b; 9, d; 10, b; 11, c; 12, d; 13, a

# Case Study 1

- The nurse must do the following: attempt to verify whether Ann's membranes have ruptured, but without performing a vaginal examination; determine when they ruptured; assess maternal vital signs and fetal heart rate, looking specifically for signs of infection; assess for contractions that may indicate preterm labor and preterm premature rupture of membranes.
- 2. Fluid draining from the vagina; positive pH (7.5) and fern tests; fluid with a strong odor; fetal tachycardia; occasional contraction.

- 3. The vaginal fluid drainage and the positive pH and fern test results suggest that Ann's membranes have ruptured. Infection is suggested by the strong fluid odor and fetal tachycardia. Contractions suggest possible preterm labor.
- 4. A vaginal examination is not advised at this time because the vaginal discharge is typical of amniotic fluid (meaning that the membranes are truly ruptured); there already appears to be an infection, Ann's gestation is preterm, and she is already having contractions. Little information is likely to be gained from the examination, and an examination might introduce more microorganisms into the uterus and maycould increase contractions. The physician may perform a speculum or vaginal examination or specifically order one.

# Case Study 2

- 1. A side-lying position with the head of the bed low increases placental blood flow and reduces pressure of the fetal presenting part on the cervix. Bed rest may reduce uterine activity.
- 2. Urinary tract infection is associated with preterm labor and reduces the effectiveness of measures to stop preterm labor. Antibiotics may be ordered after collection of sterile urine for tests.
- 3. Urine output of at least 30 mL/hr, presence of deep tendon reflexes, and respiratory rate of at least 12 breaths/min suggest that the magnesium is within safe limits. Serum magnesium levels will also be ordered (see Chapter 25 for additional information).
- 4. Maintain even spacing of the drug; expect side effects such as palpitations, tremors, restlessness, weakness, or headache. Report heart rate greater than 110 bpm, chest pain, or dyspnea.

# **CHAPTER 28**

- 1. e, b, h, f, c, d, g, a
- 2. (a) Early postpartum hemorrhage occurs within 24 hours of birth; late hemorrhage occurs after 24 hours or up to 6 to 12 weeks after birth. (b) Hemorrhage may be defined as loss of more than 500 mL of blood after vaginal birth, loss of more than 1000 mL of blood after cesarean birth, decrease in hematocrit of 10% or more since admission, need for blood transfusion, or continued bleeding after usual treatment.
- 3. Uterine atony is the most common cause. It occurs when the muscle fibers of the uterus do not contract firmly to compress bleeding endometrial vessels at the placental site.
- 4. The uterus is difficult to locate and, when found, it is soft rather than firm and higher than the expected level in the abdomen. It may become firm with massage but may fail to remain firm. Lochia and clots are excessive.
- 5. Support the lower uterus with one hand while using the other hand to massage the fundus gently but

- firmly until it contracts. Press down on the fundus toward the vagina *after the uterus is firm* to express clots that have accumulated in the uterine cavity and could interfere with continued uterine contraction. Check for a distended bladder, often indicated when the uterus is displaced to one side (usually the right). Have the woman urinate or catheterize her if necessary. Maintain intravenous access. If the problem continues, notify the health care provider. The physician may order drugs such as oxytocin, methylergonovine, prostaglandin F2 alpha, dinoprostone vaginal suppository (Prostin E2), or misoprostol to maintain uterine contraction.
- 6. Excess, usually brighter red, bleeding that may be heavy or slow but steady in the presence of a firmly contracted uterus that is in the expected location suggests a laceration.
- 7. With hematoma, pain is the greatest distinction, because confined bleeding exerts pressure on sensory nerves. The uterus is firm, excluding uterine atony as the cause. Lochia is normal because the bleeding is concealed, excluding a bleeding laceration. A bulging discolored mass may be visible. Tachycardia and falling blood pressure are signs of hypovolemia that may occur with any type of hemorrhage.
- Women should be told the normal sequence, amount, and duration of lochia. They should be taught assessment and expected descent of the fundus. Guidelines should be provided for reporting deviations from normal.
- 9. They have stasis of blood in the veins of the lower extremities and have higher levels of clotting factors and suppression of factors that prevent clot formation. Injury to the vessels may occur during birth.
- 10. Refer to text, pp. 606-608, to complete this chart.
- 11. Standard unfractionated heparin: activated partial thromboplastin time (aPTT) and platelets. Low-molecular-weight heparin: —antifactor Xa and platelets; warfarin—international normalized ratio (INR).
- 12. Teach heparin injection technique to client and a family member, as appropriate. Teach client to report unusual bruising or petechiae, nosebleeds, blood in urine or stools, bleeding gums, or increased vaginal bleeding. Instruct her to use a soft toothbrush and not to go barefoot. Explain side effects of the specific anticoagulant. Caution about drug interactions and avoiding alcohol. Teach when to return for laboratory studies and their importance. Teach client to use contraception and avoid large amounts of foods high in vitamin K if taking warfarin. She should not go barefoot and should not use a blade razor.
- 13. Signs and symptoms vary according to the degree of pulmonary blood flow obstruction, but include dyspnea, chest pain, tachycardia, tachypnea, rales, cough, hemoptysis, abdominal pain, low grade fever, and decreased oxygen saturation and partial pressure of oxygen. Atelectasis and pleural effusion may be seen on x-ray films.

- 14. Puerperal infection is an infection associated with childbirth in which the woman has a fever of 38° C (100.4° F) or higher after the first 24 hours, occurring on at least 2 days during the first 10 days following birth.
- 15. All the parts of the female reproductive tract are connected to each other and to the peritoneal cavity. The area is richly supplied with blood vessels and lymphatics, providing a well-nourished, dark, warm environment that favors bacterial growth.
- 16. Amniotic fluid, blood, and lochia make the normally acidic vagina more alkaline, fostering the growth of organisms. The necrotic endometrial lining and lochia promote growth of anaerobic organisms. Small areas of trauma allow microorganisms to enter the tissues. However, granulocytes in the endometrium and lochia help prevent infection.
- Fever, lochia with a foul odor, chills, malaise, anorexia, abdominal pain, cramping, uterine tenderness, malaise, tachycardia, subinvolution.
- 18. Edema, warmth, redness, pain, separation of edges, seropurulent drainage.
- Apricot, plum, prune, and cranberry juices help acidify urine, which makes the urine less friendly to microorganisms.
- Engorgement causes stasis of milk, which promotes growth of infecting microorganisms, possibly leading to abscess.
- 21. Postpartum depression symptoms are more intense and persistent (lasting at least 2 weeks) than those of postpartum blues, which is temporary and mild. Postpartum depression lasts at least 2 weeks. Symptoms of postpartum depression include changes in appetite, weight, sleep, and psychomotor activity, decreased energy, feelings of worthlessness or guilt, difficulty thinking, concentrating, or making decisions, or recurrent thoughts of death or suicide, plans or attempts.
- 22. Demonstrate caring; help the woman express her feelings and identify stressors; discuss methods to relieve stress, such as relaxation techniques; model ways to respond to the infant; teach the family what to expect and how to help the mother; refer to physician for psychotherapy and medications; and refer to support groups.

1, c; 2, a; 3, b; 4, d; 5, b; 6, a; 7, c; 8, d; 9, a; 10, c

# **Case Study**

- 1. The medication could be taking longer than usual to exert its analgesic properties, it could be outdated, Jen's pain tolerance at this time could be very low, or other birth trauma may have occurred. In addition, although Jen's fundal height is appropriate, she may need to urinate because it has been 1½ hours since birth and her bladder may be fuller than it seems.
- 2. The nurse needs more information about the pain—location, intensity on a 1 to 10 scale (comparing its

- present level with the level before she took the analgesic), character, and if anything worsens or improves it. In addition, the nurse must look at Jen's perineal area for evidence of a hematoma.
- 3. If Jen still has not voided, the nurse should carefully assess her bladder and place her on the bedpan to void. However, Jen's symptoms suggest a concealed hemorrhage with early hypovolemia—unrelieved pain and a rising pulse in the presence of a firm fundus and normal lochia. Unrelieved pain is not typical of a full bladder, although it may worsen the pain of a hematoma. Therefore, Jen should not ambulate to the bathroom because of the higher risk of fainting. If she does not void promptly, it would be appropriate to catheterize her (assuming there is an order) to determine whether emptying her bladder relieves the pain and to determine her urine output, which is an indicator of fluid volume status. The physician or nurse-midwife should be notified promptly of all assessments and interventions.

### **CHAPTER 29**

- 1. b, d, c, e, a
- 2. a, pt; b, t or pm; c, pm; d, pm; e, pt; f, pm; g, pt; h, pm; i, t or pm; j, pm; k, pt or pm; l, t or pm; m, pt; n, pm; o, pt; p, t or pm; q, pt; r, t or pm.
- 3. (a) Born between 34 % and 36 % weeks of gestation; (b) born before the 38th week of gestation begins; (c) birth weight, 2500 g (5 lb, 8 oz) or less; (d) birth weight, 1500 g (3 lb, 5 oz) or less; (e) birth weight, 1000 g (2 lb, 3 oz) or less; (f) birth weight and growth less than expected for duration of gestation.
- Respiratory disorders, inadequate thermoregulation, hypoglycemia, hyperbilirubinemia, feeding difficulties, acidosis, infection, neurodevelopmental disorders, rehospitalization after discharge.
- (a) Periodic breathing is lack of breathing for 5 to 10 seconds without changes in heart rate or color, followed by rapid respirations for 10 to 15 seconds.
   (b) Apneic spells last 20 seconds or less if accompanied with cyanosis, pallor, hypotonia, or bradycardia.
- 6. The prone position is associated with an increased incidence of sudden infant death syndrome (SIDS). However, for the preterm infant, the prone position reduces energy used for respirations, increases oxygenation, enhances respiratory control, and improves mechanics and volume. Preterm infants should be moved to the prone position as soon as they can tolerate it.
- 7. (a) Thin skin with little insulating fat; (b) accumulation of less heat-producing brown fat; (c) poor flexion to reduce exposed body surfaces; (d) large head and proportionally more body surface area than full-term infant; (e) immature temperature control center in the brain.
- 8. Radiant warmers, incubators, warmed oxygen, measures to reduce air currents, placement in a polyethylene bag or wrap at birth for infants less

- than 29 weeks of gestation, transparent plastic blanket over the radiant warmer bed, keeping portholes of incubators closed as much as possible, keeping doors near warmers closed and minimizing nearby traffic, hats and heated blankets when out of the incubator or radiant warmer, kangaroo care, padding surfaces with warmed blankets when procedures are performed.
- 9. Greater water loss through the thin permeable skin; nonflexed positioning and large surface area that increases insensible losses; drying effects of outside heat sources; rapid respiratory rate and use of oxygen; poor ability of kidneys to concentrate or dilute urine; poor ability of kidneys to regulate electrolytes.
- 10. Calculating intake and output—weighing diapers to determine the difference between the dry weight and wet weight; collecting urine with gauze placed at the perineum to check specific gravity; weighing the unclothed infant daily or two or three times daily on the same scale at the same time of day; observation of signs of dehydration or overhydration.
- 11. (a) Dehydration—urine output < 1 mL/kg/hr; increased urine specific gravity; excessive weight loss; dry skin or mucous membranes; sunken fontanel; poor tissue turgor; increased blood sodium, protein, and hematocrit levels; hypotension. (b) Overhydration—urine output > 3 mL/kg/hr with decreased specific gravity; edema; too-rapid weight gain; bulging fontanel; decreased blood sodium, protein, and hematocrit; moist lung sounds; dyspnea.
- 12. Use adhesive products that cause the least injury to skin. Remove slowly while wetting with water, saline, mineral oil, petrolatum, or silicone-based removers; avoid disinfectants that are traumatic and rinse with sterile water or saline; apply emollients to lessen skin fissures and water loss from the skin; position the infant to avoid pressure and change positions frequently; use humidity in incubators to decrease drying the skin.
- 13. Maternal infection, incomplete passive antibody transfer from the mother, immature immune response, invasive therapeutic procedures that damage delicate skin, exposure to organisms in the hospital.
- 14. Use a pain scale to assess pain level (gestational age and behavior state, changes in heart rate, oxygen saturation, brow bulge, eye squeeze, and nasolabial furrow); use containment (facilitated tucking); provide rest periods before, during, and after procedures; use pacifiers, kangaroo care, breastfeeding, sucrose, nonnutritive sucking, soft talking, and ordered medication. Provide rest before and after painful situations.
- 15. Poor suck, swallow, and breathing coordination; rapid respirations; immature gag reflex; high expenditure of energy for sucking.
- 16. Check residual before beginning feedings, mea-

- sure abdominal circumference to identify distention, test stools for reducing substance and occult blood, observe for vomiting, diarrhea, or bowel loops.
- 17. Association of the comfort of fullness with sucking and oral stimulation; preparation for nipple feeding; decreases behavior changes during feedings; brings infant to an alert state.
- 18. Breast milk has immunologic benefits, is more easily digested, provides enzymes, hormones, and growth factors, helps prevent infections and necrotizing enterocolitis, causes less stress because the baby can better regulate respirations and suckling, the mother's body keeps the baby warm.
- 19. Grunting on expiration, tachypnea, tachycardia, nasal flaring, retractions, cyanosis, rales or decreased breath sounds, acidosis with hypoxemia; chest x-ray films show ground glass appearance or atelectasis.
- 20. Any of these signs should be reported: increased abdominal girth caused by distention (rather than growth), increased or bile-stained gastric residuals or emesis, decreased or absent bowel sounds, bowel loops seen through the abdominal wall, abdominal tenderness, signs of infection, blood in the stools.
- 21. (a) Placental deterioration with chronic hypoxia, malnutrition, oligohydramnios, cord compression, meconium passage into the amniotic fluid, asphyxia at birth, higher perinatal mortality. (b) Continued placental function, with continued growth that increases the risk for birth injury or cesarean birth.
- 22. (a) Poor glycogen stores at birth; (b) little insulating subcutaneous fat.

1, b; 2, c; 3, a; 4, d; 5, b; 6, a; 7, d; 8, c; 9, a; 10, c

## **Case Study**

1. Point out how Kaylee has begun to gain weight. Emphasize the benefits of the mother's breast milk for a preterm infant, even if some must be given by gavage. Encourage the parents to hold and stroke Kaylee to the limits of her tolerance, and point out when she responds positively to them. Both the mother and father can use kangaroo care if they wish. Show them signs of overstimulation and explain what this means and how to respond. Involve the parents in her care. Gradually have the parents take over more of her care as you observe unobtrusively. Place her name on the incubator to personalize it. Note her individual responses to care, such as likes and dislikes or amusing habits. Provide visual stimulation (as tolerated) as you would for other newborns. Give parents the phone number to the nursery, and encourage them to call at any time. If available, refer them to a parental support group.

### **CHAPTER 30**

## **Learning Activities**

- 1. f,d,g,h,b,c,e
- 2. In primary apnea, the infant may respond to stimulation and oxygen when respirations cease. In secondary apnea, the infant does not respond to stimulation and loses consciousness. Secondary apnea is more ominous because stimulation is not enough to reverse it, blood oxygen levels decrease further, and resuscitation must be started immediately to prevent permanent brain damage or death.
- 3. Refer to text, pp. 653 and 655-656 to complete this question.
- 4. Bilirubin is the waste product of excess erythrocyte breakdown. Jaundice is the staining of the skin and sclerae by bilirubin. Bilirubin encephalopathy is an acute condition caused by bilirubin in the brain and may lead to kernicterus. Kernicterus is the chronic and permanent result of toxicity from bilirubin.
- 5. Bilirubin encephalopathy may occur at lower bilirubin levels in the preterm infant than in the term infant
- 6. Refer to text, pp. 657-660, and "Nursing Care Plan: The Infant with Jaundice" p. 659 to formulate your explanation.
- 7. Exchange transfusion replaces the infant's blood that has high levels of maternal antibodies, unconjugated bilirubin, and sensitized erythrocytes with blood that has normal levels of these components. The blood that replaces the infant's blood is not sensitive to the circulating antibodies from the mother that have destroyed the infant's own erythrocytes.
- 8. b, g, c, e, d, a, f
- Immune system immaturity, with a slower reaction to invading organisms; poor localization of infection that allows more extensive spread of infection; less effective blood-brain barrier.
- 10. Early-onset sepsis is related to prolonged rupture of membranes, prolonged labor, or chorioamnionitis, infants have signs within 24 hours of life, and the infection progresses more rapidly. Mortality and morbidity rates are high. Pneumonia and meningitis are common manifestations. Late-onset sepsis develops 8 to 90 days after birth in healthy term infants or after 72 hours of life for very-low-birth-weight infants. It is more localized and may involve the central nervous system, often with serious long-term effects.
- 11. Signs of infection are often more subtle in infants than in older children. Signs include temperature instability, respiratory problems, and changes in feeding habits or behavior. (See "Critical to Remember: Signs of Sepsis in the Newborn.") Early identification is important because shock can develop quickly.
- 12. Culture of specimens from blood, urine, skin lesions, and cerebral spinal fluid (identifies invading organism); complete blood count (identifies typical changes—decreased neutrophils, increased ratio of

- immature neutrophils [bands] to total neutrophils, and decreased platelets); immunoglobulin M (IgM) levels (identifies infection acquired in utero); C-reactive protein level (shows an inflammatory process); chest radiography (rules out respiratory distress syndrome); blood glucose levels (unstable, high or low).
- 13. If the diabetic woman has vascular changes, placental blood flow may be reduced, interfering with fetal growth. If the diabetic woman does not have vascular changes, she transfers large amounts of nutrients to the fetus. The fetus secretes large amounts of insulin, which acts as a growth hormone, to metabolize glucose, resulting in macrosomia.
- 14. (a) High fetal insulin levels interfere with lung maturation. (b) Maternal glucose supply ends at birth, but the infant temporarily continues a high level of insulin production. (c) Parathyroid hormone production is reduced. (d) Chronic fetal hypoxia stimulates production of more erythrocytes.
- 15. Length and head circumference are usually normal for the gestational age. The face is round, the skin is red, the body is obese, and muscle tone is poor. The infant is irritable and may have tremors when disturbed.
- Signs include jitteriness, tremors, diaphoresis, tachypnea, low temperature, poor muscle tone, and low glucose screening test levels.
- 17. When excessive erythrocytes break down, bilirubin is released more quickly than it can be eliminated by the liver.
- 18. Infants appear hungry, but suck and swallow are poorly coordinated; hyperactive, increased muscle tone; regurgitation, vomiting, and diarrhea; signs typical of hypoglycemia but with a normal blood glucose level; restlessness; and irritability, failure to gain weight, and seizures.
- 19. Decreased environmental stimulation; avoid disturbing unnecessarily; swaddling; frequent feedings; protection of the skin.
- 20. The infant has poor coordination of suck and swallow, reducing actual milk intake. At the same time, energy expenditure is high because of excess activity. Rapid respirations increase the risk of aspiration if the infant is bottle-fed.
- 21. Decrease agitation by having feedings ready when the infant awakens. Swaddle the infant before beginning to feed. Feed in an area in which distractions are limited and do not stimulate by talking or rocking during feedings. Support chin and cheeks to aid sucking; burp frequently.
- 22. Refer to text, p. 675, to complete this exercise.
- 23. Blood flow to the lungs is decreased, and unoxygenated blood is mixed with oxygenated blood in the systemic circulation.

# **Check Yourself**

1, c; 2, a; 3, d; 4, a; 5, b; 6, b; 7, a; 8, c; 9, a; 10, d

### **Case Study**

- 1. The positive Coombs' test performed on cord blood obtained at birth indicates that antibodies from the mother have attached to the infant's red blood cells. Jaundice in the first 24 hours of life is pathologic.
- 2. Monitoring of Steven's bilirubin level and skin color for increasing jaundice are essential related assessments.
- 3. The physician will probably order phototherapy at this time. The light causes bilirubin in the skin to change into a water-soluble form that can be excreted.
- 4. Nursing interventions related to phototherapy include the following:
  - Cover the infant's closed eyes with patches to prevent damage if he is under phototherapy lights. Check placement of the patches hourly.
  - Change the infant's position every 2 hours to distribute light exposure evenly over the skin surface. If a fiberoptic blanket is used, check its placement at the same intervals to ensure maximum exposure of the skin surface.
  - Check the infant's temperature every 2 to 4 hours. Place a skin probe on the infant if he is in an incubator
  - Remove the infant from the lights only as necessary, such as for feeding or other care. This will not be necessary if a phototherapy blanket is used.
  - Feed the infant every 2 to 3 hours to stimulate stool passage for excretion of bilirubin.
  - Check the level of radiance per agency policy to ensure optimum functioning.
  - Use a bilirubinometer to measure transcutaneous bilirubin levels according to agency policy.
- Side effects may include frequent loose green stools, grayish brown discoloration in infants with cholestatic jaundice, and skin rash.

# CHAPTER 31

- 1. The typical effectiveness rate reflects the way real people use a contraceptive and includes mistakes or inconsistencies of use. The theoretic effectiveness rate refers to pregnancies that occur when the method is used perfectly every time intercourse occurs.
- 2. A pregnancy rate of 15% means that 15 of every 100 women using the method are at risk for an unintended pregnancy within a year. Whether this provides enough protection for the woman depends on how important she believes it is for her to avoid pregnancy.
- 3. Although the woman is monogamous, her partner may not be at this time or in the future. Either one of them might have an STD from a previous partner who is still infectious.
- 4. Perimenopausal women may ovulate even if they have signs of menopause. Healthy women in their 40s, who do not smoke, are not obese, or have no complications precluding use may take combined

- oral contraceptives. Women older than 35 years who smoke should not use estrogen-containing contraceptives. They may use barrier or progestin-only contraceptives or sterilization safely.
- 5. Sperm may still be in the semen, and the man may be able to impregnate a woman for 3 months or more. Sperm specimens must show no sperm present to consider the man sterile.
- 6. They make the cervical mucus too thick for sperm to get to the upper genital tract; suppress the secretion of luteinizing and follicle-stimulating hormones, thereby preventing ovulation, and slow tubal motility.
- They thicken cervical mucus to prevent sperm penetration and make the endometrium unfavorable for implantation.
- 8. (a) Have a backup method readily available if doses are missed, taken late, or if the woman decides to discontinue the method. Use a backup method for a week if the first month of combined OCs are begun later than the fifth day of menses or for 2 days if the first month of progestin-only OCs are started later than the fifth day of the cycle. (b) Take at the same time of day to maintain constant blood levels, maximize effectiveness, and reduce breakthrough bleeding. (c) See "Women Want to Know What to Do if an Oral Contraceptive Dose Is Missed," p. 377. (d) Wait at least 3 weeks to use COCs because of the risk for venous thromboembolism. Women with risk factors for thrombosis should not take COCs for 6 weeks. (e) Combination pills reduce milk production, and small amounts are transferred to milk; another contraceptive method is preferable; progestin-only contraception may be used during lactation. (f) Interactions may alter the effectiveness of each medication; inform the health care provider of all medications.
- 9. An annual blood pressure check is essential when taking oral contraceptives. A pelvic examination, Pap smear, or breast examination are not needed for OC use. Women should follow the same guidelines as for women not using OCs. Evaluate for side effects or adverse reactions at the time of any examination.
- 10. The patch should be applied to clean, dry, healthy skin and worn continuously for 1 week, when it is replaced with a new patch placed at a different site. After 3 weeks, the woman omits the patch for 1 week. The vaginal ring is inserted into the vagina and left in place for 3 weeks and then removed for 1 week. During the patch- or ring-free week, menses will occur
- 11. The usual method is to take one or two tablets that have a high dose of progestin within 120 hours of unprotected intercourse (Plan B One Step, Next Choice, Next Choice One Dose). Ulisprisal acetate (Ella) is another type of EC. High doses of combined oral contraceptives may also be taken. Insertion of the copper T 380A IUD within 5 days is another option.

- 12. Check for the strings weekly for the first 4 weeks and then monthly after the menstrual period and if there is cramping or unexpected bleeding, which may indicate expulsion. See the health care provider if the strings are longer or shorter than before. Report signs of infection or pregnancy. Return annually for a Pap smear and check for anemia.
- 13. Avoidance of systemic hormones and some protection from STDs.
- 14. The spermicide increases protection by adding a chemical barrier to the mechanical barrier of the condom and lubricates the condom to reduce tearing.
- 15. Avoid douching for at least 6 hours after intercourse to avoid washing the protection away.
- Natural membrane condoms allow passage of viruses and do not provide protection from STDs. Latex condoms provide better protection against STDs.
- 17. It is less effective (typical pregnancy rate of 21%).
- 18. She should have it checked annually, after a weight gain or loss of 10 pounds or more, and after each pregnancy.
- 19. Any error in predicting ovulation or safe times for intercourse can result in pregnancy.
- 20. Complete this table as you read the text in this chapter.

1, b; 2, d; 3, a; 4, c; 5, b; 6, a; 7, c; 8, d; 9, b; 10, b

### **CHAPTER 32**

# **Learning Activities**

- 1. c, e, d, f, a, g, b
- 2. Abnormal hormone stimulation, acute or chronic illness, infections of the genital tract, anatomic abnormalities, exposure to toxins, therapeutic treatments for cancer or other illness, excessive alcohol intake, drug ingestion, elevated scrotal temperature, antibodies produced by the man or the woman that alter structure, function, or motion of sperm.
- Disorders of the central or autonomic nervous system, spinal cord disorders, peripheral vascular disease, drugs.
- Diabetes, neurologic disorders, surgery that affects sympathetic nerve function, drugs (therapeutic or illicit), some spinal cord injuries, anatomic abnormalities, excessive alcohol intake, psychological factors.
- 5. Obstruction, inflammation, or infection in the genital tract.
- Cranial tumors, stress, obesity, anorexia, systemic disease, ovarian or endocrine abnormalities, advancing age.
- Cancer chemotherapy, excessive alcohol intake, cigarette smoking.
- 8. Infections, endometriosis or surgery that causes adhesions, congenital anomalies.

- Polyps or cervical damage from surgical procedures, hormonal imbalances, cervical damage secondary to infection or other factors.
- 10. Chromosome abnormalities, cervical or uterine abnormalities, hormone imbalances that disrupt implantation and establishment of the placenta, diabetes, immunologic rejection of the embryo, lupus erythematosus, environmental toxins, infections.
- 11. Refer to text, pp. 707-709 and Table 32-1, p. 703 to complete this exercise.
- 12. (a) The risk for multifetal pregnancies increases because multiple ova may be released and thus fertilized. (b) Ovarian hyperstimulation syndrome can cause exudation of fluid into the woman's peritoneal and pleural cavities.
- 13. Low sperm count, genetic defect carried by the male, woman's desire for a biologic child without having a male partner, avoiding cervical and immunologic incompatibilities.
- 14. A personal and family health history is taken; questions are asked about social habits and personality. Other tests include a physical examination and laboratory studies, including those for common genetic defects. Donor sperm is frozen and held for 6 months before use, and the donor is retested for human immunodeficiency virus (HIV) during this time.
- 15. Refer to text, pp. 710-711, to complete this question.

#### **Check Yourself**

1, b; 2, d; 3, a; 4, c; 5, b

# **CHAPTER 33**

- 1. b, c, d, a
- 2. Women's Health Initiative was a 15-year national study to address best prevention and treatment for three major diseases that affect women as they age: cardiovascular disease, breast cancer, and osteoporosis. This information was used in formulating women's health objectives for *Healthy People 2020*.
- 3. People who use complementary or alternative therapies often do not consider these to be drugs, although many have active ingredients. They may not mention the fact that they use these therapies, even though some may interfere with medically prescribed treatment.
- Overweight, BMI 25 to 29.9; obesity, BMI 30 to 39.9. Problems associated with overweight and obesity—diabetes, hypertension, coronary artery disease.
- 5. Monthly by all women older than 20 years; 1 week after the menstrual period begins or on a specific day of the month if the woman is not menstruating.
- 6. American Cancer Society—annually for women 40 years and older; American College of Obstetricians and Gynecologists—every 1 to 2 years for

- women age 40 to 49 years; annually after 50 years. Earlier or more frequent screenings may be recommended for women at high risk for breast cancer.
- 7. Monthly for women older than 18 years and by those younger than 18 years if sexually active.
- 8. Schedule the examination between menstrual periods. Do not douche or have sexual intercourse for at least 48 hours before the examination. Do not use vaginal medications, sprays, or deodorants.
- 9. FOBT is an annual screening test for colorectal cancer beginning at age 50 years. Preparation for the test includes avoidance of vitamin C, aspirin, nonsteroidal antiinflammatory drugs (NSAIDs), red meat, raw fruits and vegetables, and horseradish. A specimen should be collected from three consecutive stools, and the slides should be returned within 4 to 6 days as directed.
- 10. Colonoscopy may be recommended annually for those with a family history of colon cancer, but otherwise every 10 years after age 50.

1, c; 2, b; 3, a; 4, d; 5, a

# **Developing Insight**

3. a. 35.8 BMI, obese; b. 25.7 BMI, overweight; c. 19.4 BMI, normal.

### **CHAPTER 34**

- 1. g, a, b, f, d, c, e
- 2. (a) Thickening or multiple smooth, well-delineated nodules; tenderness and pain noticeable during the latter half of the menstrual cycle but less during pregnancy; aspiration of clear fluid normal and often not repeated; definitive studies such as mammography and ultrasound imaging, fine-needle aspiration (FNA), or surgical biopsy rule out malignancy; avoiding caffeine and other stimulants and limiting salt intake may help. (b) Firm, hard, freely movable nodules that may or may not be tender and do not change during the menstrual cycle; observation with possible biopsy or excision followed by pathologic analysis. (c) Firm irregular mass with enlarged axillary nodes and nipple retraction and discharge; surgical biopsy; no treatment if ductal ectasia is confirmed. (d) Serous or serosanguineous discharge from the nipple; excision of mass and duct with analysis of discharge to rule out malignancy.
- Surgical therapy removes part or all of the breast plus lymph node analysis to determine cancer's spread. Adjuvant therapy may include radiation and chemotherapy, including hormonal therapy and immunotherapy. Breast reconstruction assists in the psychological recovery.
- 4. Fatigue, weakness, angina or pain at rest, dyspnea, sometimes paroxysmal nocturnal dyspnea, dizziness,

- faintness, lightheadedness, upper abdominal pain, heartburn, loss of appetite, nausea, vomiting, sweating, pain in the upper body other than the chest (arm, neck, back, jaw, throat, teeth).
- Cigarette smoking, hypertension, dyslipidemia, diabetes, excessive body weight, sedentary lifestyle, poor nutrition, postmenopausal, family history.
- 6. Fat should make up a maximum of 30% of daily calories and saturated fat a maximum of 10% of daily calories; cholesterol less than 200 mg/day. Fish (especially fatty fish), two servings/week; high fruit and vegetable intake, low-fat dairy products, and limiting salt and alcohol intake are recommended on a daily basis.
- 7. At least 30 minutes of moderate daily physical exercise can control weight, control blood pressure, and improve the lipid profile and glucose levels.
- 8. (a) Absence of first menses within 2 years of breast development, usually between ages 10 and 16 years. Causes—Turner's syndrome (single X chromosome), chemotherapy or radiation therapy, low body weight, chronic stress, hypothyroidism, central nervous system diseases, drug use, anatomic abnormalities of the uterus, vagina, or hymen, congenital enzyme abnormalities. (b) Cessation of menses for at least 6 months in a woman who has established menstruation. Causes—pregnancy, systemic diseases such as diabetes, tuberculosis, hormonal imbalances, low weight, stress, systemic illness, poor nutrition, oral contraceptives, antidepressants, tumors of the ovary, pituitary, or adrenal gland.
- 9. Pregnancy complications, anatomic lesions (benign or malignant), drug-induced bleeding (breakthrough bleeding), systemic disorders such as diabetes, uterine myomas, hypothyroidism, failure to ovulate.
- 10. Urge the woman to seek medical help. Help the woman record bleeding episodes and associated symptoms. Teach about needed lifestyle changes, such as adequate diet and stress reduction. Provide information about diagnostic procedures that may be recommended.
- 11. (a) Mild analgesics and reassurance about the cause of the discomfort. (b) Oral contraceptives and prostaglandin-inhibiting drugs such as nonsteroidal antiinflammatory drugs (NSAIDs); rest or application of warmth. (c) Oral contraceptives, medroxy-progesterone, danazol, or a gonadotropin-releasing hormone agonist to suppress endometrial tissue growth, hysterectomy with bilateral salpingo-oophorectomy, lysis of adhesions and laser vaporization of the lesions.
- 12. Urge the woman to have a thorough examination to diagnose her problem properly. Teach dietary changes, exercises, stress management, and techniques to promote sleep and rest (refer to "Women Want to Know: How to Relieve Symptoms of Premenstrual Syndrome," p. 739, to complete the exercise).
- 13. Refer to text, pp. 740-741, to complete this exercise.

- 14. (a) Inhibits progesterone; can be used through the ninth week of gestation. (b) Interferes with DNA synthesis. (c) Causes uterine contractions; can be used up to second trimester; may be used in conjunction with other medications used to medically terminate pregnancy.
- 15. Postmenopausal bleeding suggests endometrial cancer.
- 16. Estrogen alone would cause endometrial hyperplasia if the woman has her uterus.
- 17. Refer to text, pp. 742-743.
- 18. Phytoestrogens are found in products made of soybeans, such as tofu, soy cheese, soy milk, and soy flour. Other botanic preparations include black cohosh, chasteberry, and dong quai (see text for precautions and interactions). Water-soluble lubricants, Kegel exercises, adequate water intake, and front-to-back cleansing or wiping of the vaginal area reduce infections and discomforts of the vagina and bladder.
- 19. Initially, no signs or symptoms are present. When they appear, they include loss of height, back pain, the so-called dowager's hump, disappearance of the waistline, and abdominal protrusion. Fractures of the hip, vertebrae, and wrist are the most common osteoporosis-associated breaks.
- 20. Estrogen replacement to limit loss (based on evaluation of her risk level); calcium replacement with vitamin D; exercise (ideally muscle strengthening and high impact); medications such as calcitonin,

- alendronate, risedronate, raloxifene, and zoledronic acid.
- 21. She may be taught how to perform the Kegel exercise while urinating, but the nurse should emphasize that it is not ordinarily performed while urinating. She should be taught to exhale and keep the mouth open to avoid bearing down. She should contract the pelvic muscles as if stopping the flow of urine during urination. Each contraction should be held for at least 3 seconds, building to at least 10 seconds each. Variations in frequency can occur, ranging from 24 to 45 times each day, with a relaxation period of 10 seconds between each pelvic muscle contraction.
- 22. Periodic pelvic examinations, Pap tests, ultrasonography, and tests for tumor markers; diagnostic procedures such as endometrial biopsy and colposcopy. See text, pp. 748-749, and Box 34-7 to complete this question.
- 23. Refer to text, pp. 749-752, to complete this exercise.
- 24. Bacteria, often *Chlamydia trachomatis* and *Neisseria gonorrhoeae*, ascend through the cervix into the upper reproductive tract and pelvic cavity. Here the organisms cause a chronic inflammatory response that causes scarring of the fallopian tubes and adhesions near the tubes. Infertility is a common result.

1. d; 2, b; 3, c; 4, a; 5, d; 6, d; 7, c

This page intentionally left blank

UPLOADED BY [STORMRG]