Chapter - Six

File System

Outline

- Introduction
- File system concepts and definition
- File attributes
- File access methods
- File operation, organization
- Directories
- File allocation
- File permission

Introduction

- Secondary storage is the non-volatile repository for (both user and system) data and programs.
- As (integral or separate) part of an operating system, the file system manages this information on secondary storage.
- Uses of secondary storage include:
 - storing various forms of programs (source, object, and executable) and
 - temporary storage of virtual memory pages (paging device or swap space).

Introduction...

- Generally there are three essential requirements for long term information storage:
 - 1. It must be possible to store a very large amount of information.
 - 2. The information must survive the termination of the process using it.
 - 3. Multiple processes must be able to access the information concurrently.
- The solution to all these problems is to store information on disks and other external media in units called Files.

File systems

- A file system provides a mapping between the logical and physical views of a file, through a set of services and an interface.
- Simply put, the file system hides all the devicespecific aspects of file manipulation from users.
- The basic services of a file system include:
 - keeping track of files (knowing location),
 - I/O support, especially the transmission mechanism to and from main memory,
 - management of secondary storage,
 - sharing of I/O devices,
 - providing protection mechanisms for information held on the system.

File concept

- Files are managed by operating system.
- How they are structured, named, accessed, used, protected, and implemented are major topics in operating system.
- As a whole that part of the operating system dealing with files known as file system.
- A file is a named collection of related information, usually as a sequence of bytes, with two views:
 - Logical (programmer's) view, as the users see it.
 - Physical (operating system) view, as it actually resides on secondary storage.

File concept...

- What is the difference between a file and a data structure in memory? Basically,
 - files are intended to be non-volatile; hence in principle, they are long lasting,
 - files are intended to be moved around (i.e., copied from one place to another),
 - accessed by different programs and users, and so on.

File Attributes

- Name only information kept in human-readable form
- Type needed for systems that support different types
- Location pointer to file location on device
- Size current file size
- Protection controls who can do reading, writing, executing
- Time, date, and user identification data for protection, security, and usage monitoring
- Information about files are kept in the directory structure, which is maintained on the disk

File attributes

- Each file is associated with a collection of information, known as attributes:
 - NAME, owner, creator
 - type (e.g., source, data, binary)
 - location (e.g., I-node or disk address)
 - organization (e.g., sequential, indexed, random)
 - access permissions
 - time and date (creation, modification, and last accessed)
 - Size
 - variety of other (e.g., maintenance) information.

File access methods

- The information stored in a file can be accessed in a variety of methods:
 - Sequential: in order, one record after another.
 - Direct (random): in any order, skipping the previous records.
 - Keyed: in any order, but with particular value(s); e.g., hash table or dictionary.
 - TLB lookup is one example of a keyed search.

File Operations

- Create
- Write
- Read
- file seek reposition within file
- Delete
- Truncate
- Open(F_i) search the directory structure on disk for entry F_i, and move the content of entry to memory
- Close (F_i) move the content of entry F_i in memory to directory structure on disk

Addressing levels

- There are three basic mapping levels (abstractions) from a logical to physical view of a file (contents):
- File relative:
 - <filename, offset> form is used at the higher levels, where the file system is viewed as a collection of files.
- Volume (partition) relative:
 - device-independent part of a file system use
 - <sector, offset> (e.g., a partition is viewed as an array of sectors.)
- Drive relative:
 - at the lowest level, <cylinder, head, sector> (also known as <track, platter, sector>) is used.

File Types – Name, Extension

file type	usual extension	function	
executable	exe, com, bin or none	read to run machine- language program	
object	obj, o	compiled, machine language, not linked	
source code	c, cc, java, pas, asm, a	source code in various languages	
batch	bat, sh	commands to the command interpreter	
text	txt, doc	textual data, documents	
word processor	wp, tex, rrf, doc	various word-processor formats	
library	lib, a, so, dll, mpeg, mov, rm	libraries of routines for programmers	
print or view	arc, zip, tar	ASCII or binary file in a format for printing or viewing	
archive	arc, zip, tar	related files grouped into one file, sometimes com- pressed, for archiving or storage	
multimedia	mpeg, mov, rm	binary file containing audio or A/V information	

File Organization

- One of the key elements of a file system is the way the files are organized.
- File organization is the "logical structuring" as well as the access method(s) of files.
- Common file organization schemes are:
 - Sequential
 - Indexed-sequential
 - Indexed
 - Direct (or hashed)

Access Methods

• Sequential Access

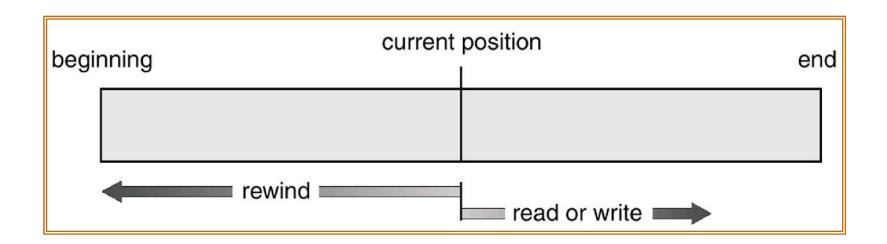
read next write next reset no read after last write (rewrite)

• Direct Access

read n write n position to n read next write next rewrite n

n = relative block number

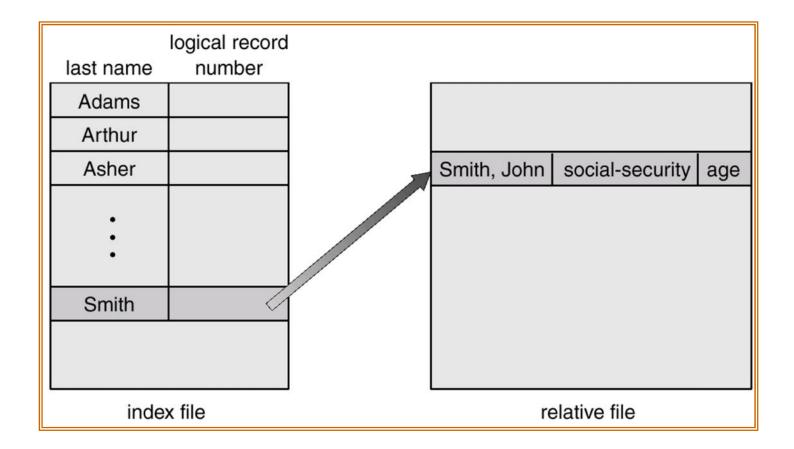
Sequential-access File



Simulation of Sequential Access on a Direct-access File

sequential access	implementation for direct access	
reset	cp = 0;	
read next	$\begin{array}{l} read \ cp;\\ cp \ = \ cp+1; \end{array}$	
write next	write cp; cp = cp+1;	

Example of Index and Relative Files

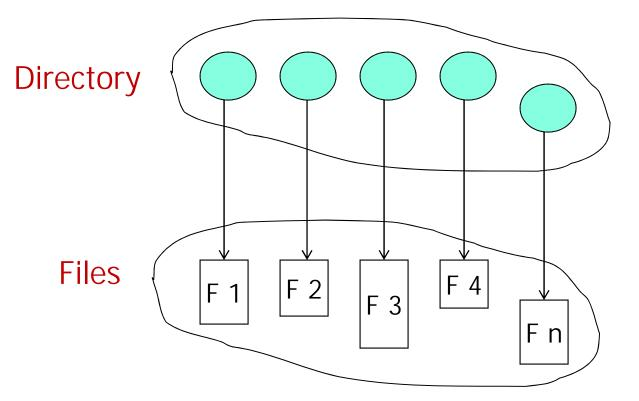


Directories

- A directory is a symbol table, which can be searched for information about the files.
- Also, it is the fundamental way of organizing files.
- Usually, a directory is itself a file.
- A typical directory entry contains information (attributes) about a file. Directory entries are added as files are created, and are removed when files are deleted.
- Common directory structures are:
 - Single-level (flat): shared by all users.
 - Two-level: one level for each user.
 - Tree: arbitrary (sub)-tree for each user.

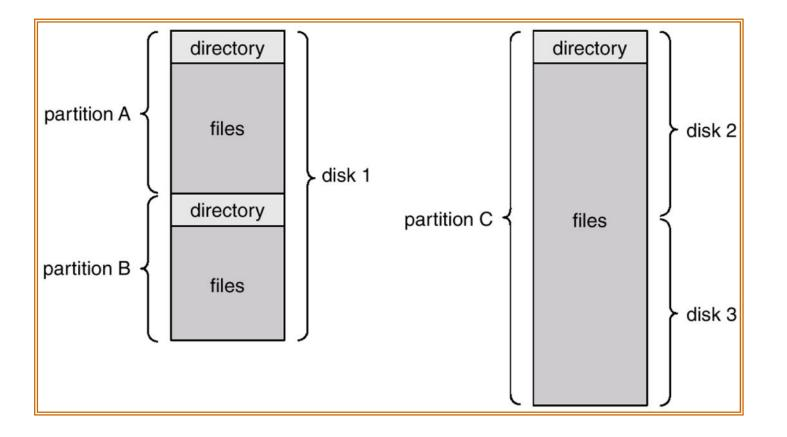
Directory Structure

 A collection of nodes containing information about all files



Both the directory structure and the files reside on disk

A Typical File-system Organization



Information in a Device Directory

- Name
- Type
- Address
- Current length
- Maximum length
- Date last accessed (for archival)
- Date last updated (for dump)
- Owner ID
- Protection information (discuss later)

Operations Performed on Directory

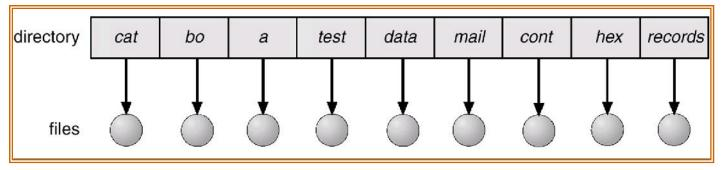
- Search for a file
- Create a file
- Delete a file
- List a directory
- Rename a file
- Traverse the file system

Organize the Directory (Logically) to Obtain

- Efficiency locating a file quickly
- Naming convenient to users
 - Two users can have same name for different files
 - The same file can have several different names
- Grouping logical grouping of files by properties, (e.g., all Java programs, all games, ...)

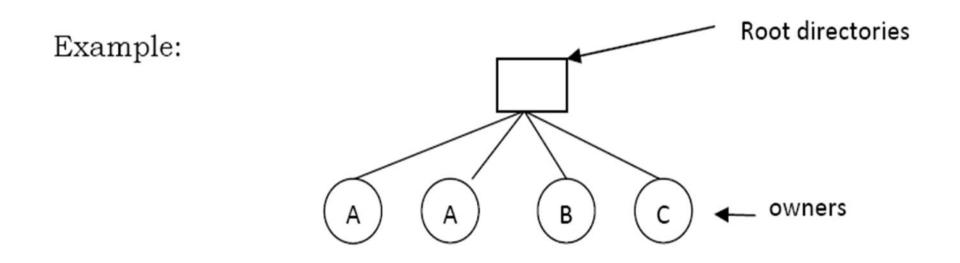
Single-Level Directory

- A single directory for all users
- Shared by all users.
- One directory containing all the files (root directory).



Naming problem

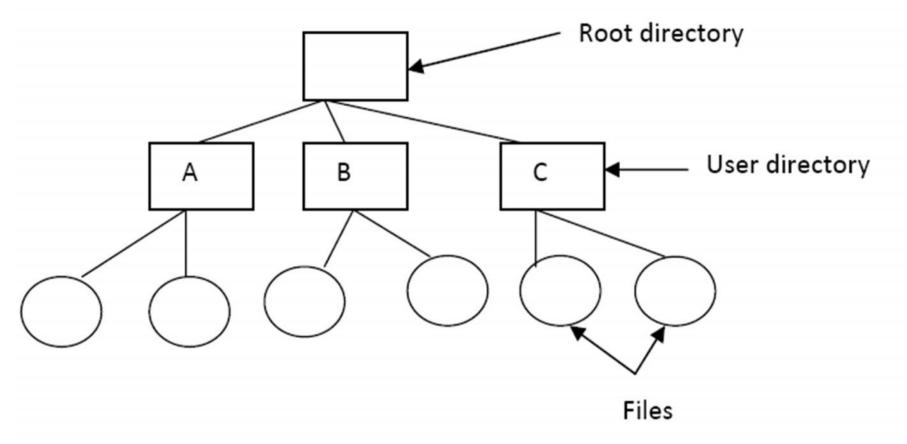
Grouping problem



- \succ Here the directory contains four files.
- ➤ Disadvantage:
 - Different users may accidentally use the same names for their files.
 - Example: User A creates file name mailbox. Latter user B creates file name mailbox. Then B's file will overwrite A's file.

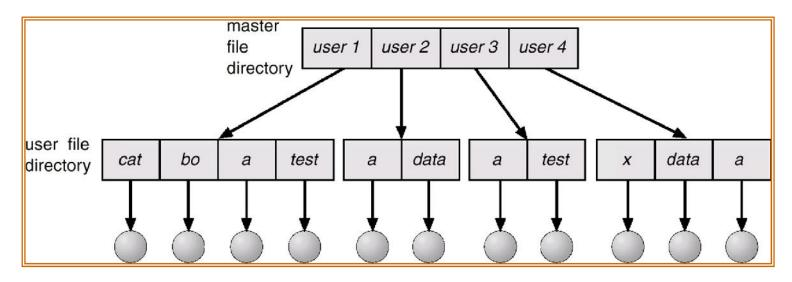
Two-level directory system

- To overcome the above problem, just give each user a private directory.
- One level for each user.



Two-Level Directory...

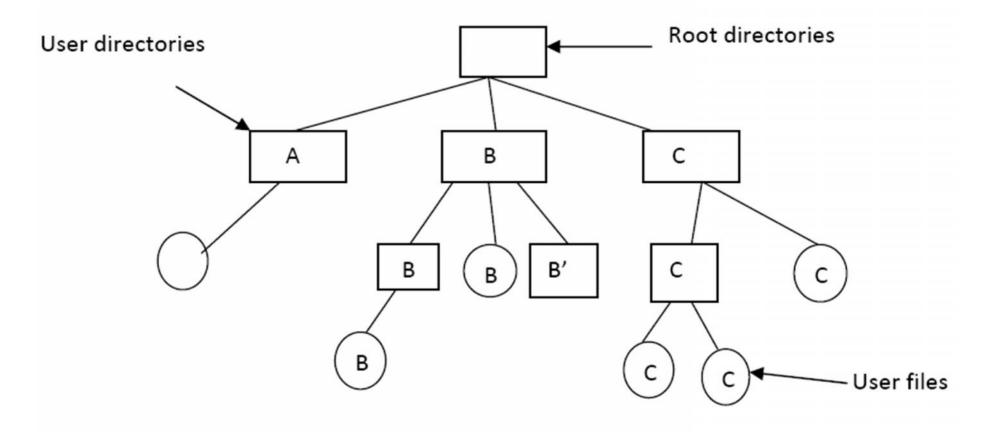
• Separate directory for each user



- Path name
- Can have the same file name for different user
- Efficient searching
- No grouping capability

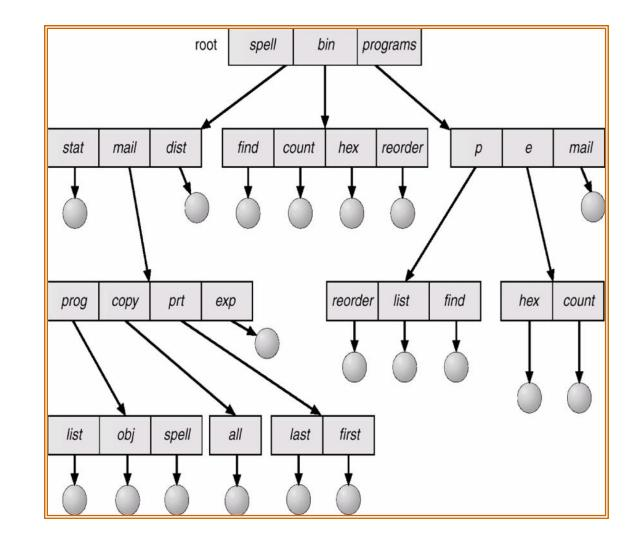
Tree (Hierarchical directory system)

- Arbitrary (sub)-tree for each user.
- It is used for large number of files.
- Each user can have as many directories as possible.



Tree-Structured Directories...

- Efficient searching
- Grouping Capability
- Current directory (working directory)
 - cd
 /spell/mail/pro
 g
 - type list



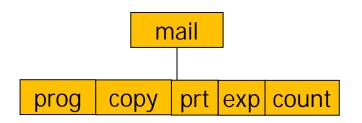
Tree-Structured Directories (Cont)

- Absolute or relative path name
- Creating a new file is done in current directory
- Delete a file

rm <file-name>

- Creating a new subdirectory is done in current directory mkdir <dir-name>
 - Example: if in current directory /mail

mkdir count



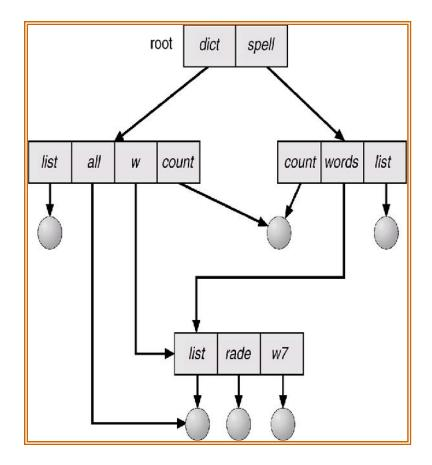
Deleting "mail" \Rightarrow deleting the entire subtree rooted by "mail"

Acyclic-Graph Directories

- Have shared subdirectories and files
- Two different names (aliasing)
- If dict deletes list ⇒ dangling pointer

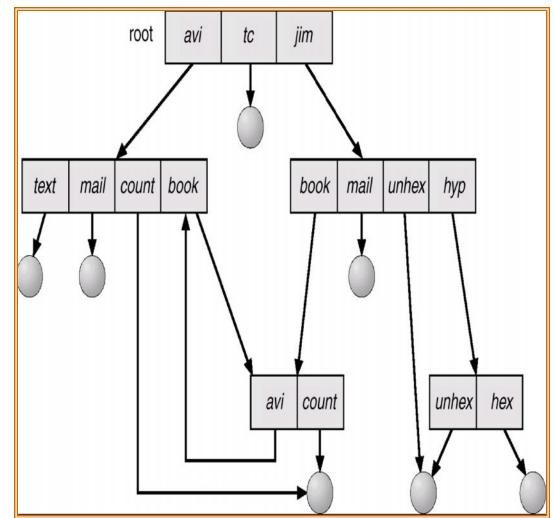
Solutions:

- Backpointers, so we can delete all pointers
 Variable size records a problem
- Backpointers using a daisy chain organization
- Entry-hold-count solution



General Graph Directory

- How do we guarantee no cycles?
 - Allow only links to file not subdirectories
 - Garbage collection
 - Every time a new link is added use a cycle detection algorithm to determine whether it is OK



Directory operation

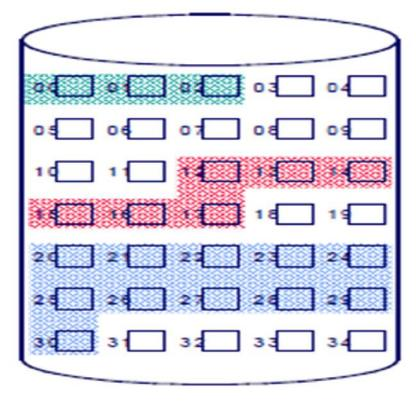
- Create- a directory is created.
- Delete- a directory is deleted.
- Opendir- directories can be read.
- Closedir- directory can be closed.
- Readdir- this call returns the next entry in an open directory.

File allocation

- The file system allocates disk space, when a file is created.
- With many files residing on the same disk, the main problem is how to allocate space for them.
- File allocation scheme has impact on the efficient use of disk space and file access time.
- Common file allocation techniques are:
 - Contiguous
 - Chained (linked)
 - Indexed
- All these techniques allocate disk space on a per block (smallest addressable disk units) basis.

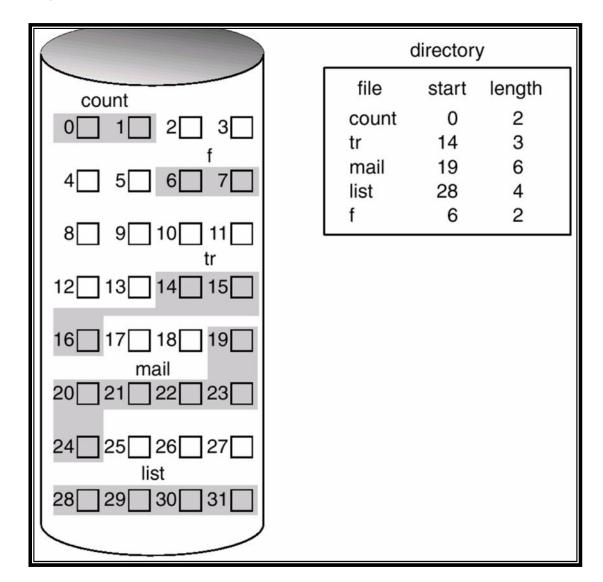
Contiguous allocation

- Allocate disk space like paged, segmented memory.
- Keep a free list of unused disk space.
- Advantages
 - Easy access, both sequential and random
 - Simple
 - Few seeks
- Disadvantages
 - External fragmentation
 - May not known the file size in advance



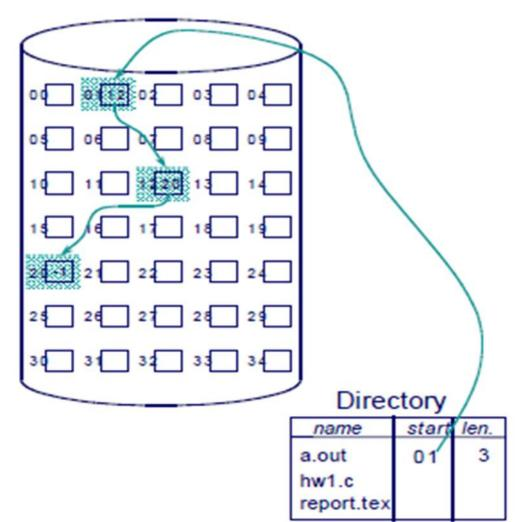
Directory				
name	start	len.		
a.out	00	3		
hw1.c	12	6		
report.tex	20	11		

Contiguous Allocation of Disk Space



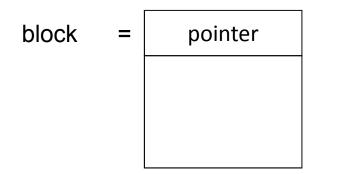
Chained (linked) allocation

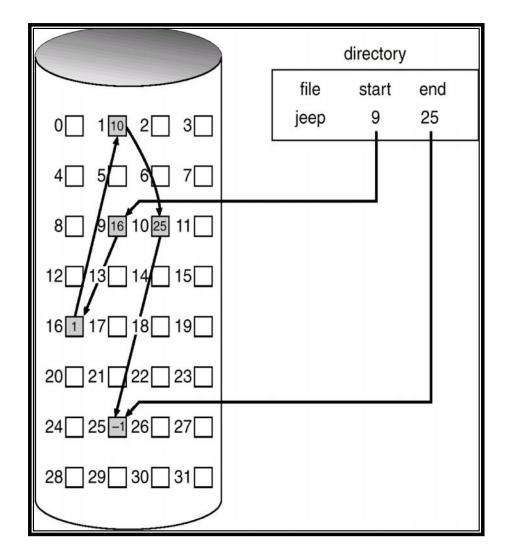
- Space allocation is similar to page frame allocation.
- Mark allocated blocks as in-use.
- Advantages:
 - no external fragmentation
 - files can grow easily
- Disadvantages
 - Lots of seeking
 - Random access difficult
- Example
 - MSDOS (FAT) file system



Linked Allocation...

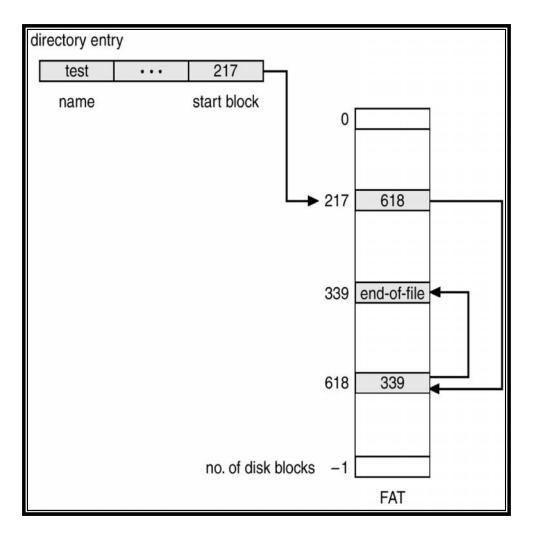
- Each file is a linked list of disk blocks:
- blocks may be scattered anywhere on the disk.





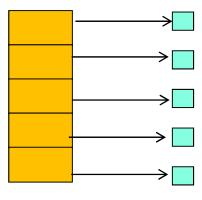
File-Allocation Table

 File-allocation table (FAT) – disk-space allocation used by MS-DOS and OS/2.



Indexed Allocation

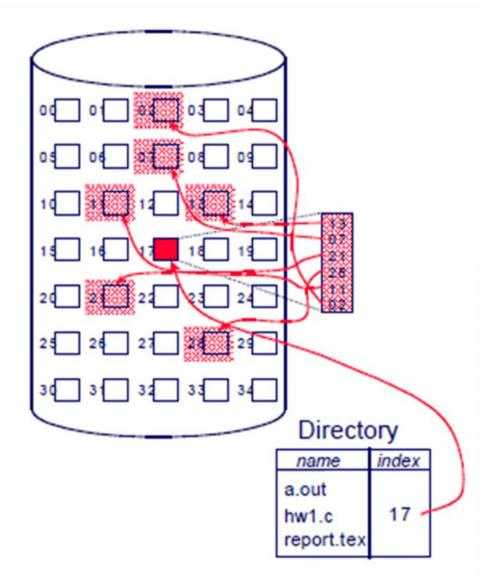
- Brings all pointers together into the index block.
- Logical view.



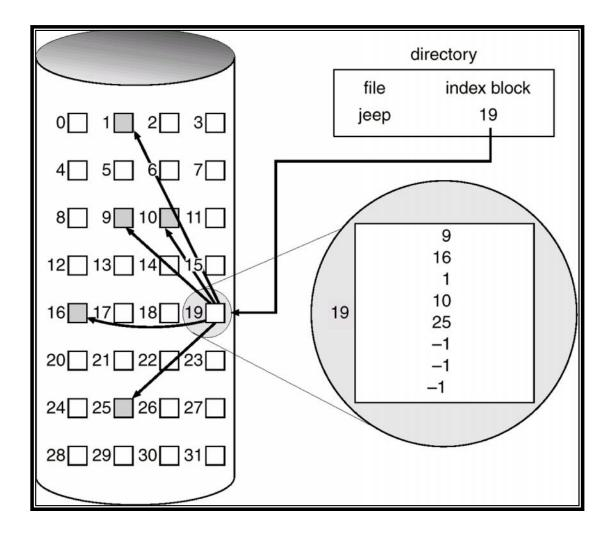
index table

Indexed allocation...

- Allocate an array of pointers during file creation.
- Fill the array as new disk blocks are assigned.
- Advantages
 - Small internal fragmentation
 - Easy sequential and direct access
- Disadvantages
 - Lots of seeks if the file is big
 - Maximum file size is limited to the size of the block
- Example
 - Unix file system



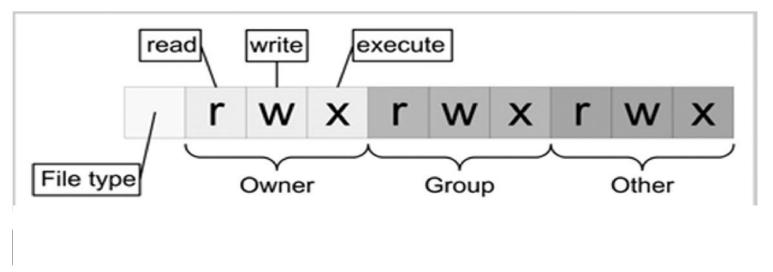
Example of Indexed Allocation



File Permissions

- Read, write, and execute privileges
- In Windows:
 - Change permission on the Security tab on a file's Properties dialog box
 - Allow indicates grant;
 - Deny indicates revoke
 - In UNIX/Linux
 - Three permission settings:
 - owner; group to which owner belongs; all other users
 - Each setting consist of rwx
 - r for reading, w for writing, and x for executing
 - CHMOD command used to change file permissions

File Permissions



- One can easily view the permissions for a file by invoking a long format listing using the command Is -I.
- For instance, if the user Abe creates an executable file named test, the output of the command Is -I test would look like this:

rwxrwxr-x Abe student Sep 26 12:25 test.

Access Permissions

- This listing indicates that the file is readable, writable, and executable by the user who owns the file (user Abe)
- as well as the group owning the file (which is a group named student).
- The file is also readable and executable, but not writable by other users.

rwxrwxr-x Abe student Sep 26 12:25 test.

Access Permission of File/Directory

- The ownership of the file or directory can be changed using the command
 - chown <owner> <file/directory name>
- The group of the file or directory can be changed using the command
 - chgrp <group> <file/directory name>
- The permissions of the file can be changed using chmod command
 - chmod -R ### <filename or directory>
- -R is optional and when used with directories will traverse all the sub-directories of the target directory changing ALL the permissions to ###.

Access Permission of File/Directory

The #'s can be:

- 0 = Nothing
- 1 = Execute
- 2 = Write
- 3 = Execute & Write (2 + 1)
- 4 = Read
- 5 = Execute & Read (4 + 1)
- 6 = Read & Write (4 + 2)
- 7 = Execute & Read & Write (4 + 2 + 1)