

Eyewitness SHARK





Shark-tooth knuckle duster from the Hawaiian Islands in the Pacific

Eyewitness SHARK

Fossil tooth of a megalodon

Written by MIRANDA MACQUITTY

Epaulette shark



Shark-shaped gold weight, from Ghana, West Africa

Swell shark

Shark-tooth necklace from New Zealand



Port Jackson shark

Pair of starry smooth-hounds



Project editor Marion Dent Art editor Jill Plank Senior editor Helen Parker Senior art editor Julia Harris Production Louise Barratt Picture research Suzanne Williams Special photography Frank Greenaway, Dave King Editorial consultant Dr Geoffrey Waller Model makers Graham High, Jeremy Hunt Special thanks Sea Life Centres (UK)

THIS EDITION

Editors Lorrie Mack, Sue Nicholson, Victoria Heywood-Dunne, Marianne Petrou Art editors Rebecca Johns, David Ball Managing editors Andrew Macintyre, Camilla Hallinan Managing art editors Jane Thomas, Martin Wilson Production editors Siu Ho, Andy Hilliard Production controllers Jenny Jacoby, Pip Tinsley Picture research Jo Haddon, Sarah Smithies DK picture library Rose Horridge, Myriam Megharbi, Kate Sheppard U.S. editorial Beth Hester, Beth Sutinis U.S. design and DTP Dirk Kaufman and Milos Orlovic U.S. production Chris Avgherinos

This Eyewitness ® Guide has been conceived by Dorling Kindersley Limited and Editions Gallimard

This edition published in the United States in 2004, 2008 by DK Publishing, 375 Hudson Street, New York, New York 10014

Copyright © 1992, © 2004, © 2008 Dorling Kindersley Limited

08 09 10 11 12 10 9 8 7 6 5 4 3 2 1 ED627 – 01/08

All rights reserved under International and Pan-American Copyright Conventions. No part of this publication may be reproduced, stored in a retrieval system, or transmitted in any form or by any means, electronic, mechanical, photocopying, recording or otherwise, without the prior written permission of the copyright owner. Published in Great Britain by Dorling Kindersley Limited.

A catalog record for this book is available from the Library of Congress.

ISBN 978-0-7566-3778-1 (Hardcover) 0-7566-0724-8 (Library Binding)

Color reproduction by Colourscan, Singapore Printed and bound by Leo Paper Products Ltd., China

Discover more at

www.dk.com

Fossil of *Ptychodus* tooth



Long spear for catching sharks, Nicobar Islands, India



Leopard shark


Ray-skincovered scabbard used by Ashanti tribe, Ghana, West Africa


Contents

What is a shark? Close relatives Inside a shark Ancient sharks Amazing grace Making sense Laying eggs Live young Teeth and diet Friend or foe? The great white shark Gentle giants Basking beauties Angel sharks Horn sharks Head like a hammer Weird and wonderful Shark artifacts Shark attack

Model of a great white

Sharks at bay In the cage and out Studying sharks Tagging sharks Shark overkill Use and abuse Save the shark! Did you know? Find out more Glossary Index







THE MIGHTY MANTA Manta rays, or devilfish, have enormous pectoral fins (wings), and measure up to 23 ft (7 m) across. This magnificent female specimen, caught off the New Jersey coast, weighed more than 2,860 lb (1,300 kg). These harmless filter feeders use the large lobes on their heads to channel plankton into their wide mouths.

Close relatives

Spines increase in size along body from tiny at snout to

larger at tip of tail

A GRACEFUL MANTA RAY SWIMMING ALONG with slow beats of its huge wings looks nothing like a sleek reef shark. Yet rays and their cousins—skates, guitarfish, and sawfish—all belong to the same group as sharks, called elasmobranchs. Members of this group have cartilaginous skeletons, which are flexible like rubber, and gill slits, instead of the flaplike opercula, or gill covers, found in bony fish and chimeras (pp. 6–7). All rays have winglike pectoral fins joined to their heads, and gill slits on the undersides of their bodies. Most rays live on the seabed, where they feed on shellfish, worms, and fish.

Starry ray

Spotted ray

Second dorsal fin SPOT THE DIFFERENCE Rays have a great variety of patterns on their upper sides that help to camouflage them while they rest on the seabed. The spots on the blonde ray go right to the edge of its pectoral fins, while those on the spotted ray do not. The undersides of rays are usually white.

Blonde ray

, First dorsal fin

Painted ray

Spines along back for extra protection against predators

RAY OR SKATE? Thornback ray is often sold as edible skate, but common skate actually grows to twice the thornback's size, reaching 6 ft t in (2 m) long.

STRANGE RAYS

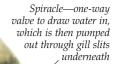
Both guitarfish (50 species) and sawfish (seven species) belong to the same group as rays. Guitarfish live mostly in warmer seas, while sawfish are also found in rivers and lakes. Sawfish look like saw sharks, but do not have their two long barbels in the middle of their "saws" and gill slits are on the undersides of their bodies, not on the sides of their heads, as in sharks. Sawfish and saw sharks use their saws for feeding and defense.



BABY RAY This one-monthold spotted baby ray will take eight years before it matures and is able to reproduce.

Sawfish

Guitarfish



Undulate ray

Pelvic fin

Pectoral fin

SWIMMING AROUND Most rays swim by using their pectoral fins. But electric rays, sawfish, and some species of guitarfish

some species of guitaffish swim in the same way as sharks do, by sculling with their tails. This spotted ray's tail is too spindly to provide much propulsion, so undulations, or waves, pass down the length of the ray's pectoral fins from front to back. As they swim along they appear to fly through the water. The up-and-down motion of the pectoral fins, or wings, is shown much better in species with enormous wings, like the manta ray. These giant rays are even able to leap clear out of the water, sometimes up to 5 ft (1.5 m).

Eye

STINGRAY

Sting

There are more than 160 different species of stingrays and they live all around the world, in both warm and cool waters. Most are armed with one, or sometimes several, venomous spines on their tails.

Typical swimming sequence of rays

Inside a shark

PACKAGED NEATLY INSIDE this spinner shark's body are all the organs that keep it alive. To breathe, sharks have gills that absorb oxygen from the water and release carbon dioxide back into it. These gases are transported to and from the gills by the blood. The heart pumps the blood around the body, delivering oxygen and nutrients, while taking away carbon dioxide and other wastes. To get energy for all their activities, including growth and repair, sharks need to eat. Food passes into the digestive system, which is like a large tube. From the mouth the food goes down the gullet into the stomach, where digestion begins, and then into the intestine where digested food is absorbed. Indigestible wastes collect in the rectum to be passed out of the body. Digested food is further processed in the large liver, which also increases the shark's buoyancy. Kidneys remove wastes from the blood and regulate blood concentration. Large muscles in the body wall keep the shark swimming, while the skeleton and skin provide support. The brain coordinates the shark's actions with signals or instructions passed back and forth along the spinal cord. Finally, sharks, like all animals, cannot live forever and must reproduce to carry on the species. Female sharks produce eggs from their ovaries and males sperm from their testes. When sperm meets egg, a new life begins.

> Segmented swimming muscles contract alternately, sending a wave motion from head to tail

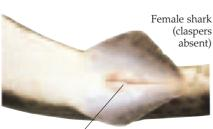
Model of a female spinner shark, showing internal anatomy

> Vent between claspers for disposing of body wastes

A R C & RIVER

INTERNATION OF TAXABLE

Clasper (male . reproductive organ) Male shark



Cloaca (opening for reproduction, and vent for waste disposal)

MALE OR FEMALE

All male sharks have a pair of claspers that are formed from the inner edge of their pelvic fins. During mating, one of the claspers is rotated forward and inserted into the female's body opening, or cloaca. Sperm is pumped down a groove in the clasper into the female, so fertilization of her eggs takes place inside her body.

DANGER BELOW Sharks have been known to attack people coming down into water, as this Australian parachutist will soon discover.



Paired kidneys regulate waste products to keep concentration of body fluids just above that of sea water, or sharks will dehydrate

Rectal gland (third kidney) passes excess salt out of the body through the vent

Scroll valve in intestine, or gut—other sharks have spiral or ring valves

Left lobe of large liver

Caudal fin .

ALL IN THE TAIL

Sharks have a backbone, or vertebral column, which extends into the upper lobe of their tail, or caudal fin. This type of caudal fin is called a heterocercal tail, as opposed to those in most bony fish, where the upper lobe does not contain an extension of the vertebral column. Cartilaginous rods and dermal filaments help to strengthen the shark's tail.

Vertebral column

> Cartilaginous rod

> > Dermal filament

BRAIN POWER

Ovary (eggs visible

pass into a tube for

within its wall).

When ripe, eggs

fertilization

Nasal

sac

Forebrain

Midbrain

Hindbrain

Brain of a

lemon shark

Some sharks have brains that are similar in weight to those of birds and mammals, when compared to their overall body weight. The nasal sac, or sensory part of the nose, is close to the front part of the brain.

> Gill arch, with gill filaments, where respiration takes place

Cartilage support of gill arch, forming a hoop around the gullet

Jaw-opening muscle pulls jaws forward so teeth protrude

Nostril

Tongue is rigid, supported by a pad of cartilage

Jaw-closing muscle

Cartilage in floor of gullet

Open gill slits (below)

Shut

gill slits

(below)

Aorta, with branchial arteries

Heart

BLOOD CIRCULATION Blood from the body collects in the first chamber of the shark's heart, then is

pumped through the second and third, while the fourth prevents blood from flowing back into the heart. The aorta and branchial

arteries circulate blood to the gills, where each branchial artery divides into tiny blood vessels in the gill filaments. As sea water passes over the gills, oxygen is picked up and carbon dioxide released.

> First dorsal fin

OPEN, SHUT

To breathe, water comes in through the shark's mouth, passes over the gills, and out the gill slits. A nurse shark pumps water across its gills, by closing its mouth and contracting the mouth and gullet walls. When the mouth opens, the gill slits shut, when the mouth closes, the gill slits open.

Cartilage at base of pectoral fin

Cartilage of pectoral girdle supports pectoral fins and protects heart

FOOD PROCESSOR

Food begins its digestion process in the shark's stomach, then passes into the intestine, where the multilayered scroll valve increases the area for absorbing digested food. A greeny-yellowy fluid, stored in the gall bladder, is released into the gut, where it helps fats be absorbed. The shark's large liver also aids digestion, processing fats, carbohydrates, and proteins.

Stomach's descending limb

Rear view of whole body of shark, showing gullet

Pelvic fin

Spleen, producing red blood cells

Pancreas, producing enzymes to help digest food in gut

Gall bladder

Pectoral fin

> Second dorsal fin

> > Anal fin

Stomach's

ascending

limb

A megalodon's tooth (actual size) Serrated edge for cutting

Actual size tooth of a great white shark (pp. 28–31)

> Flat, ridged side for crushing prey



Tooth of *Ptychodus*

WHAT BIG TEETH!

Shown above is a fossil tooth of a megalodon, or great tooth shark, compared to one from the great white shark. Megalodons reached about 52 ft (16 m) long and must have been formidable predators when they cruised the seas over two million years ago. A megalodon probably used its teeth for slashing deep into large prey, as great whites do today. The small, ridged tooth is from *Ptychodus* from 120 million years ago. These sharks probably ate shellfish, crushing them against the hard tooth ridges. They died out at the same time as the dinosaurs, about 65 million years ago.

Ancient sharks

THE FIRST SHARKS appeared in the ancient seas 400 million years ago, about 200 million years before dinosaurs roamed the Earth. At that time there were no reptiles, birds, or mammals. The remains of some of these early sharks were fossilized when they fell to the bottom of the sea and became covered with layers of sand and other sediment. Hard parts, like spines and teeth, fossilized more easily than soft parts, which often rotted away. Sometimes all that is left are impressions of the sharks

in rocks. Fossil shark teeth are common because these ancient sharks, like their

living descendants, shed many teeth in a lifetime. Sharks' rubbery skeletons, made of cartilage, did not preserve as well as the hard skeletons of bony fish. Shark fossils are often

discovered in rocks on land which, in prehistoric times, were under the sea. Scientists can tell how old fossils are from the age of the rocks in which they are found. The earliest groups of sharks became extinct, but the descendants of some groups that first appeared about 200 million years ago—like the bullheads (pp. 40–41), cat sharks, and cow sharks—are alive today.

JUST A JUVENILE

Looking much the same as its living relative—the lesser spotted dogfish (pp. 20–21)—this young shark died at least 65 million years ago. It is preserved in a piece of rock from the Lebanon in the Middle East.


Caudal fin like a mako's—upper lobe strengthened by extended vertebral column, like all sharks

Second dorsal fin would have had a short spine in front Relatively small dorsal fin, also had a spine in front

CLADOSELACHE

This model reveals what *Cladoselache*, one of the earliest known sharks, probably looked like. Almost 7 ft (2 m) long, this shark swam in the ancient seas about 360 million years ago. It had a powerful tail, like a mako shark (pp. 16–17), so it could probably swim quite fast, but the pectoral fins were broader than those of fast, modern sharks, possibly making it a less agile swimmer. *Cladoselache* could swim well enough to catch fish, some of which have even been preserved in the stomachs of fossils. Unlike many modern sharks, *Cladoselache*'s mouth was at the tip of its snout.

Small, broad-based, triangular pelvic fin in this model projects horizontally



Amazing grace



"S" FOR SWIMMING Sharks swim in a series of S-shaped curves and use a combination of fin angles to "steer" to the left or right.

SHARKS ARE GRACEFUL swimmers propelling themselves through the water by beating their tails from side to side. The pectoral fins are held out from the body and as water flows over them, lift is generated to keep the shark from sinking. Further lift is produced by the upper lobe of the tail, which tends to push the head down, so that the shark can swim on the level. Shark fins are not nearly as flexible as those of bony fish, but adjustments to the angle at which the fins are held control whether the shark goes up, down, left, or right. Pectoral fins are also used for braking. Some sharks that live on the seabed, such as horn sharks (pp. 40–41) and epaulette sharks, can use

their pectoral fins to crawl along the bottom. Unlike bony fish, sharks cannot move their pectoral fins like paddles so are unable to swim backward or hover in the water. They also lack swim bladders, which act as buoyancy aids in bony fish. However, they do have oil-rich livers (pp. 10–11) that help reduce their weight in water.

TAIL END

Undulations, or "S"-shaped, waves pass down a shark's body as it moves forward (above). The tail bends more than the rest of the body, producing a forward thrust.

STARRY SMOOTH-HOUND

The denticles on a shark's skin line up with the direction of travel, helping to reduce drag (resistance to water). These denticles may trap a film of water, helping sharks move through it more easily. CRUISING

With pectoral fins held straight out from its sides, the starry smooth-hound (right) keeps swimming at the same level. The two dorsal fins stop the shark from rolling and its tail gives a forward thrust.

One-year-old leopard shark, 15 in (38 cm) long

SEE HOW IT BENDS Leopard sharks (above) have flexible bodies, so they can turn around in small spaces. Like their close relatives, the smooth-hounds, leopard sharks spend much of their time cruising close to the bottom and also rest on the seabed.

IN FLIGHT

The large pectoral fins of the starry smooth-hound (left) are similar to an airplane's wings because they provide lift to keep the shark from sinking. When tilted, they can also act as brakes like the flaps on the wings of an airplane that are raised on landing. Submarines have horizontal fins, called hydrofoils, which lift them upward like those of a shark. Just like hydrofoils, the leading (or front) edge of a shark's pectoral fins is rounded and the trailing (or rear) edge is thin, so that water flows over them more easily. The pointed snout and tapered body are streamlined to give less resistance to water.







FULL STEAM AHEAD A great white shark (above) normally cruises at about 2 mph (3 km/h). Its bulky body hardly moves at all, while its tail beats from side to side. When closing in on a kill, the great white puts on an impressive burst of speed of up to 15 mph (25 km/h).

ON THE TURN

Great whites can bend their bodies but are not nearly as flexible as smaller sharks. They have to surprise their prey rather than outmaneuvering them.

Tails and more tails

The shape of a shark's tail suits its lifestyle. Many sharks have tail fins where the upper lobe is larger than the lower, and as the tail swings from side to side, this lobe produces lift that tends to push the head down. This is compensated by lift from the pectoral fins, which stops the shark from sinking to the bottom. In fast sharks, like the mako and great white, these two lobes are almost equal in size. Lift may also come from the base of the tail which, in the mako, has small, horizontal keels. The extra height of these more symmetrical-shaped tails gives a more powerful thrust. Slow bottomdwellers, like the nurse, have less powerful tails and their swimming motion is more eel-like, with obvious waves passing down to their tails.

> BONNETHEAD'S TAIL Bonnetheads are small hammerheads (pp. 42–43) that grow to about 5 ft (1.5 m) in length. Like all sharks, the tail's upper lobe contains an extension of the vertebral column and is usually larger than the lower lobe. The upper lobe is held at an angle so it is raised above the shark's midline (imagine a line drawn through the shark from the tip of its snout to the end of its body).

Tail of a bonnethead shark

The upper lobe of the tail (left) of a thresher shark is as long as its body. From 5–8 ft (1.5–2.5 m) in length, the tails of the three different types of thresher (pp. 58–59) are by far the longest of any shark. The tail of a thresher is used to stun its prey and also can inflict nasty injuries on anglers when the sharks are hauled on board.

THRESHER'S TAIL

Tail of a thresher shark


. Keel

GREAT WHITE'S TAIL

The upper and lower lobes of a great white's tail fin are almost equal in size. They lie high above, and low below, the shark's midline respectively. The keel helps the big shark to turn. The first dorsal fin is rigid and prevents the shark from rolling. Also a great white can jump out of the water.

Tail view of a model of a great white shark (pp. 28–29)

ANGEL GETS GOING To lift its huge body off the seabed, the angel shark beats its tail back and forth while tipping its large pectoral and pelvic fins for maximum lift. Once off the sea bed, angels propel themselves forward by sculling with their tails, but they do not undulate, or wave, their pectoral fins like rays.



MIDAIR MAKO Makos (pp. 26–27) are probably the fastest sharks in the sea, reaching speeds estimated to be 20 mph (32 km/h) for a few moments. When caught on an angler's line, they leap clear of the surface in an effort to escape (above). Their tails are the same shape as another fast fish, the tuna, and like them they have keels along the base of their tails that may give them more maneuverability and perhaps provide some lift. They are active predators, pursuing mainly fish.

Lower lobe of angel shark's tail fin (pp. 36–37) is longer than upper lobe

TAIL OF A NURSE SHARK Nurse sharks, at 10 ft (3 m) long, are rather slow swimmers and use their tails (right) for cruising close to the bottom.

SWELL SHARK'S TAIL

Smaller than nurse sharks, at just over 3 ft (1 m) long, swell sharks (right) are sluggish animals, spending the day resting on the seabed and at night swimming close to the bottom. Their tails are barely held above their midlines.

HORN SHARK'S TAIL

The lower lobe of the horn shark's tail (pp. 40–41) is more developed than the swell shark's. The tail of this 3-ft (1-m) long shark (right) is still held at a low a midl

at a low angle to its midline and it is a slow swimmer. Blue shark's nictitating eyelid

Sensory

Nostril

Making sense

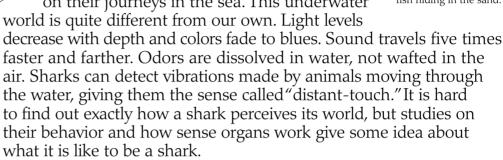
SHARKS HAVE THE SAME FIVE SENSES as peoplethey can see, hear, smell, taste, and touch. There is also a sixth sense that allows sharks to detect weak, electrical signals generated by their prey. This electro-sense may also help them to navigate on their journeys in the sea. This underwater



METAL DETECTOR Sweeping a metal detector back and forth to find buried metal objects is like the way hammerheads (pp. 42–43) hunt for fish hiding in the sand.

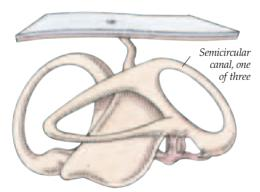
GOING TO ITS HEAD

Like us, a shark's major sense organs are on its head. Seen on this blue shark are the eye, nostril, and sensory pores, which detect weak electric signals. The eye is partly covered by a third eyelid, called a nictitating (or blinking) eyelid, which protects the eye when the shark attacks its prey or nears unfamiliar objects. As the shark swims along, water flows through the nostril beneath the tip of the snout, bringing a constant stream of odors.





FEEDING FRENZY When sharks are feeding on baits, they may become overexcited and snap wildly at their food. They may bite each other and even tear one another apart.




THE INNER EAR

Sharks do not have external ear flaps, but have ears inside their heads on each side of the brain case. Three semicircular canals placed at right angles to each other are like those found in the ears of all vertebrates. These canals help a shark work out which way it has turned in the water. Receptors in the inner ear, like those in the lateral line on the skin, pick up sounds traveling through the water. Each ear has a small duct that leads to a pore on the top of the shark's head.



Epaulette's slit-shaped pupil



Angel shark's pupil



Horn shark's pupil

DISTANT TOUCH A shark has a lateral line system running down each side of the body and onto its head. The lines are small canals with tiny pores beneath which are cells with minute hairs. Scattered over the body are similar hair cells called pit organs which, like the lateral lines, pick up vibrations.



Dogfish with closed pupil



Reef shark with vertical pupil



Ray with light-blocking screen

Lateral line

According to how much light there is, the iris in a shark's eves contracts or expands to alter the size of the pupil. A layer of cells at the back of the eve, called the tapetum, reflects light back onto the retina, where images are focused, making maximum use of any available light. This helps sharks to see in dim light. Cats also have a tapetum, which is why their eves reflect lights shone at them. On bright sunny days a shark can shield its tapetum with a laver of pigment. Like humans, a shark's retina has two types of cells-rods work in dim light and are sensitive to light changes; cones resolve details and probably allow sharks to see in color.

ALL KINDS OF EYES

Starry smooth-hound showing lateral line



EYES ON STALKS

Hammerheads' eyes are on the end of their head projections, giving them a good view as they swing their heads back and forth. The nostrils are widely spaced on the front of the head, helping them detect where an odor is coming from. The head projections contain sensors that detect electrical signals from potential prey nearby.

COMPASS SENSE

Some sharks migrate hundreds of miles and they seem to know where they

are going, in what to us is a featureless ocean. Scientists think sharks have compass sense to guide them. In a real compass, a magnetic needle swings around to align itself to the Earth's magnetic field. The Earth's magnetic field

(above) is created by its molten iron core, which acts like a giant magnet. Sharks seem able to swim in one direction by sensing changes in their own electric fields in relation to the Earth's magnetic field. Corrections have to be made for speed and direction of ocean currents, which may sweep the shark off course. Sharks may also be able to navigate by detecting magnetic patterns on the seabed.

Earth's magnetic field

Compass

Nurse shark

NICE NOSE Water is taken in through the epaulette's big nostrils and passed to a nasal sac

Sharks can detect

very weak odors-as

little as one drop of

million times.

Imaginary

North-

south

axis

magnet





SPOTTY NOSE

The spots in front of the nostrils on this sand tiger's snout are sensory pores, called ampullae of Lorenzini. Full of jelly, the deep pores connect at their base to nerves. The pores detect the weak electric signals produced by their prey's muscles and bodily processes. Sometimes sharks are confused by electric signals given off by metal, so they will bite shark cages (pp. 52–53).

Barbel

FEELERS AND TASTE BUMPS The pair of feelers, or barbels, on the nurse shark's nose (right) means it can feel prey such as shrimp hiding in the sand. Many of the sharks that live on the seabed have barbels that they use to probe the sand for food. Barbels may also play a role in taste. Sharks have taste buds on bumps in their mouths and gullets (left). They spit out anything if they do not like the taste.

Nostril

where odors are smelt. fish extract diluted a thousand

Snout of an epaulette shark

19



MERMAIDS Mermaids are mythical sea creatures with a woman's body and a fish's tail. Since ancient times, sailors have made up stories about mermaids. The empty egg cases of dogfish and rays that wash up on the seashore are called mermaids' purses.

CATCH ME IFYOU CAN This male white tip reef shark is pursuing a female in the hope that she will mate with him. He may be attracted by her smell.

Laying eggs

 $F_{\text{INDING A MATE,}}$ for some sharks, means a long swim because males and females live in different parts of the ocean. When they meet, the male chases the female, biting her to encourage her to mate. He inserts one of his claspers into her cloaca, or body opening. Sea water already drawn into a sac in the male's body is then squirted into a groove in his clasper (pp. 10–11) to flush sperm into her cloaca. In this way, the sperm fertilizes the female's eggs inside her body, unlike bony fish, where fertilization occurs outside the body with sperm and eggs being shed into the water. Fertilization may not happen immediately because some female sharks can store sperm until they are ready to reproduce. In most sharks, fertilized eggs develop in the female's uterus, or egg tubes, and she gives birth to baby sharks, called pups (pp. 22–23). In other sharks, the fertilized eggs are encased in a leathery shell and deposited by the female on the seabed. Once the eggs are laid,



the female swims away, leaving them to develop and hatch on their own. These sharks are oviparous, which means their young hatch from an egg laid outside the mother—just like birds or bony fish.



SPIRAL EGG A horn shark wedges its spiral-shaped egg case into rocks to stop predators from eating it.



CAT'S EGG The cat shark's egg case is firmly anchored onto anything growing on the seabed. Shark eggs are large and well protected and so stand a better chance of survival, compared to the masses of small eggs laid by bony fish.

LOVE BITES When a male white tip reef shark gets close to a female (right), he bites her to arouse her interest in him. He will also grab her pectoral fin in his jaws to keep her close to him during mating. Very little is known of the mating habits of other large sharks.

THICK SKINS

Some female sharks, like this blue shark, have much thicker skins than males, so preventing serious injury during courtship. Most love bites are only skin deep and heal in a few weeks.







MATING SHARKS

People rarely see sharks mating in the wild, or even in aquariums. From a few observations, it seems that larger sharks mate side to side. White tip reef sharks (left) mate side to side and may pivot on their heads. The male of smaller sharks, such as dogfish (or cat sharks), is more flexible and wraps himself around the female when mating.

DOGFISH EGGS

Baby dogfish, or embryos, lie safely inside their egg cases. Every year lesser spotted female dogfish, or small spotted cat sharks, lay about 20 eggs in seaweed. At first the egg cases are soft, but soon they harden in the sea water. The tendrils at the corners of the egg capsules anchor them onto seaweed to prevent them from being swept away by currents. In the cool seas around the UK, embryos take about nine months to develop before they hatch. During this time each embryo gets its nourishment from its large yolk sac.

Dogfish embryo

> Pair of 10-day-old dogfish

Cream-colored underside

Yolk sac Pair of dogfish egg cases

Tendril

JUVENILE DOGFISH

These young dogfish are only 10 days' old. Although they are only 4 in (10 cm) long, they look like small versions of their parents. Shark pups are generally much larger and more developed than fry of bony fish. Soon after hatching, the young dogfish start to feed on small creatures like shrimp. It will be 10 years before they reach maturity and start to breed. When fully grown, dogfish are around 3 ft (1 m) long.

ONE-MONTH-OLD SWELL SHARK EMBRYO 1 Swell sharks live on the eastern side of the Pacific Ocean in shallow coastal waters. They are called swell sharks because when threatened they wedge themselves into a rocky crevice by gulping in mouthfuls of water. If taken out of the water, a swell shark can still swell up by taking in air. The female lays two eggs at a time, depositing them among clumps of seaweed. Each egg is protected by a leathery case. One month after it was laid, the fertilized egg has developed into a tiny embryo. A large egg sac is full of yolk that nourishes the growing embryo.

 $2^{\mathrm{EMBRYO}\,\mathrm{AT\,THREE\,MONTHS\,OF\,AGE}}$ The embryo has grown much larger and it already has eyes and a tail. The yolk sac is connected to the embryo's belly by a cord, while oxygen in the surrounding sea water passes through the leathery egg case so that the embryo is able to breathe.

$\mathbf{2}$ SEVEN-MONTH-OLD EMBRYO

 ${\mathfrak Z}$ By now the embryo looks much more like a baby shark. It has a complete set of fins and is able to wriggle about inside the egg case. The two rows of spines on the baby's back will help give it a grip on the egg case as it pushes its way out. The baby shark, or pup, will hatch as

soon as it has used up the rest of the yolk sac.

Two-month-old swell shark pup

Coloring consists of light and dark brown bands,


with dark spot on

shark's top side

4After 10 months, the young swell shark—at 6 in (15 cm) long—has hatched from the egg case. This is a most vulnerable moment in its young life, as there are many predators around. The juvenile's mottled color pattern makes it hard to see where it is hiding on the seabed. It can also wedge itself into its hiding place by swelling up.

Live young

THE MAJORITY OF SHARKS give birth to live young instead of laying eggs. Most are ovoviviparous, producing large yolky eggs that are kept inside the mother's uterus. The developing pup, or embryo, is fed by the yolk sac attached to its belly. When this is used up, the pup is fully developed and ready to be born. In some shark species, the first pups that develop eat eggs and also embryos in their mother's uterus. In sand tiger (pp. 24–25) and mako sharks, only one of the young cannibals survives in each side of the paired uteri, having eaten all its unborn brothers and sisters. A more complex pregnancy occurs in a few viviparous sharks, such as lemon (pp. 54–55), blue, and bull, as well as hammerhead (pp. 42–43) sharks, in which nourishment from the mother's blood passes through the placenta to the embryo via the umbilical cord. This is also how human babies develop, as well as other placental mammals, such as dogs and elephants.



MOTHER AND BABY Human babies need to be looked after for many years, but shark pups are not so lucky. They must fend for themselves as soon as they are born.

1





HAMMERHEAD PUPS Hammerhead sharks give birth to live young that are little replicas of their parents. In one litter, up to 40 pups may be born, with their head projections bent back. In the uterus, each pup is connected to its mother by an umbilical cord.



BABY AFRICAN ELEPHANT A baby elephant takes 22 months to develop inside its mother's womb, which is the longest gestation period of any mammal. This is not surprising since a baby elephant weighs more than 220 lb (100 kg) at birth. Some sharks have a nine-month gestation period, just like humans, although the spiny dogfish matches the elephant in taking 18 to 24 months to be born.



SPINY BABIES DO NOT HURT THEIR MOTHERS Pushing a baby out of the birth canal is hard for any mother. At least the spines of hedgedog babies do not poke out through their skin until after they are born. The sharp spines on the dorsal fins of baby spiny dogfish have


protective coverings.

BIGEYE THRESHER PUPS

As bigeye thresher pups develop inside the uterus, they feed on bundles of unfertilized eggs. The pups have long tails—just like their parents.



(4) The lemon shark pup, one of up to 17 pups, is still attached to its mother by the umbilical cord. She is nearly 10 ft (3 m) long, but her pups are only 24 in (60 cm) long. (5) The pup will rest for a while on the seabed, then swims away, breaking the umbilical cord. (6) Now the pup faces life on its own. It must seek the cover of mangrove roots and hide from predators, such as larger sharks and barracudas. For many years it will stay in a small nursery area in the shallows of the lagoon, near where it was born. Then it will make exploratory trips out of the lagoon to the coral reefs and will gradually spend more time further out to sea.



Gill rakers

EPAULETTE EATING Epaulette sharks live on coral reefs in the southwest Pacific Ocean around Australia and Papua New Guinea. They grow to about 3 ft (1m) long and can crawl along the bottom using their pectoral fins. These sharks search among the shallows and tidepools for small fish, crabs, shrimp, and other small creatures to eat.

MOUTH WIDE OPEN Basking sharks swim along with their mouths open

to catch shrimp and other small creatures, called plankton, that drift in the sea. The food is trapped on rows of bristles called gill rakers as the water flows through the mouth and out through the gill slits. The gill rakers are shed each year during the winter months when there is little food around. A new set of rakers grows in the spring and then the basking sharks can start to feed again.

SMILE PLEASE

Swell sharks (top right) from the eastern Pacific Ocean have big mouths for their 3-ft (1-m) length. Armed with rows of tiny teeth, these sharks eat bony fish that they ambush at night while the fish rest on the seabed. Only the Port Jackson's rows of small front teeth (bottom right) are visible when its mouth is open. At the back of its jaws are strong flat teeth for crushing

shelled prey.

Epaulette eating

CRUNCHY DIET

Port Jackson sharks have small, pointed front teeth to grasp their prey. The strong, flat back teeth can crunch through hard-shelled crabs, mussels (right), and sea urchins (below right).

Section through a Port Jackson's jaws





Teeth and diet

SHARKS CONTINUALLY lose their teeth. When the front ones wear out they are replaced by new ones growing in another row behind them. An individual shark can get through thousands of teeth in a lifetime. Animals, like elephants and seals, cannot replace their teeth and die when they wear out. As the shark grows, its new teeth are larger than the ones they replace. Sharks' teeth come in many shapes according to what kind of food they eat. Teeth, like small spikes, are used for gripping small prev. Serrated teeth are used for cutting. Long, curved teeth get hold of slippery fish. Blunt teeth crunch up shellfish. A few species of shark, like basking and whale sharks, have tiny teeth compared to their great size. They do not use their teeth to feed, but instead filter food out of the water. Some sharks produce differentshaped teeth as they grow older.

Mouth of swell shark

Mouth of Port Jackson

TIGER MOUTH

Tiger sharks cruise the warm waters of the world around islands and coasts of continents and often move inshore at night to feed.

DAILY MENU Tiger sharks eat all kinds of food from

squishy jellyfish to tough, shelled turtles. They are not put off by the jellyfish's stings or even venom from sea snakes which they also eat. Sea birds are not safe as tiger sharks will grab

them from the surface of the sea. Carcases of land animals, such as chickens, dogs, horses, and cows that have washed into the sea, are also eaten. Even tin cans, coal, and plastic bags have been found in their stomachs, and occasionally people are attacked.

Goatfish



Sea turtle

Jellyfish

ALL THE BETTER TO EAT WITH Tiger sharks have multipurpose teeth. The pointed tip impales prey, while the serrated bottom edges are for cutting. The teeth are strong and can crunch through a turtle's bones and shell. If a tooth breaks, it is replaced by one growing forward from the row behind.

JAWS A tiger shark's jaws are only loosely connected by ligaments and muscles to the rest of its skull, so it can push its jaws out to take a big bite. When it feeds on large prey, it

shakes its head back and forth to tear off chunks.

DISH OF THE DAY Sand tigers eat a great variety of bony fish (left), as well as lobsters, small sharks, and rays.



RAGGED TOOTH SHARK

Sand tigers, called ragged tooth sharks in South Africa and gray nurse sharks in Australia, reach 10 ft (3 m) in length. Their long, curved teeth get progressively smaller from the middle to the sides of the jaw and are ideal for snaring fish or squid. They look fierce, but will only attack if provoked. Antenna

Claw

Head

Thoracic plate, or body section

Abdomen

Soft shell --Root

> Rootlet for absorbing food from shark

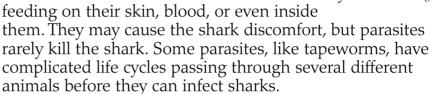
This ¾-in (19-mm) long copepod digs its sharp claws into a basking shark's skin. It feeds on skin secretions and blood. Basking sharks, infested by these and other parasites, become irritated and may even leap clear of the water to get rid of them.

CLAWS

BARNACLES ABOARD This strange looking lump is a barnacle, related to the ones found on the seashore. In the sea, the larvae, or young, of this barnacle attach themselves to dorsal fins of spurdogs or dogfish. The root, or stalk, of this 1-in (26-mm) long barnacle has rootlets that absorb nutrients from the shark

Friend or foe?

LIKE MOST ANIMALS, sharks have a variety of small friends and enemies that choose to live on or within them. Remoras benefit from sharks because they hitch a ride on them. They stick onto sharks using suckers on their heads, but they can also swim well on their own, as well as riding bow waves produced by a shark swimming though the water. Other kinds of fish, called pilot fish, also swim with sharks and ride their bow waves. Parasites harm sharks by feeding on their skin, blood, or even inside



Female



CLING-ONS These small crustaceans, or copepods (½ in, 13 mm long), have adhesion pads to stick onto sharks' fins. They feed on skin secretions.

STREAMERS

Copepods are clinging onto the dorsal fins of this mako shark (above) and have egg cases streaming out behind them. Each case contains a stack of diskshaped eggs. When the eggs are released, they hatch into tiny young, or larvae. These larvae drift around in the sea, passing through several stages of development before attaching themselves to a passing shark.



STICKING TOGETHER

CLEAN TEETH Other animals have

friends too. A bird

cleans a crocodile's

teeth and finds

something tasty to eat.

Shark suckers, or remoras (left), live in the world's tropical oceans. Each has a ridged sucker on the top of its head that it uses to attach itself to sharks and rays. While hitching a ride, remoras may do their hosts a favor by nibbling off skin parasites. They may also steal scraps when the shark has a meal and even feed on the placenta, or afterbirth, when a shark produces pups (above).





MOBILE HOME

Whale sharks (top) are so big that they provide living space for large numbers of remoras. Some remoras congregate around the mouth, even swimming inside the mouth cavity and gills, where they may feed on parasites, while others nestle around the cloaca on a female shark (above). Remoras get free transportation from their giant hosts, either by clinging on or riding the shark's bow wave.

WORMS AND MORE WORMS

Hundreds of 1-ft (30-cm) tapeworms may live in a shark's gut where, attached by spiny tentacles, they absorb food. Segments full of eggs from their tail ends are passed into the sea and the eggs hatch when eaten by a copepod. A young worm is passed on when a bony fish eats the copepod, and then a shark eats the fish.

Tentacle , Head

Arm

Head

EYE SPY This strange copepod hangs by its arms to a Greenland shark's eye. At Body 11¼ in (31 mm) long, the parasite makes it hard for a 20-ft (6-m) length shark to see. It feeds on the eye's surface tissues, butonce there, it cannot let go.

-

NAVIGATING A large ship is guided into harbor by pilot boats, but sharks navigate on their own (pp. 18–19).

PILOT FISH

Young golden trevally from the Pacific Ocean swim with larger fish, including sharks. Though they are called pilot fish, they do not guide sharks and other large fish to sources of food, but just like to school with larger fish. Also, they may gain protection because other fish do not like to be close to sharks. Pilot fish are much too agile to be eaten themselves.

Egg sac, containing thousands of eggs

Anchor which embeds

Trunk

in eye's surface

The great white shark

A powerful predator, the great white inspires fear. This awesome shark grows to over 20 ft (6 m) long and weighs more than 2.2 tons. It is the largest of the predatory sharks, capable of eating sea lions whole. The great white became famous in the *Jaws* movies, where it appeared as a blood-thirsty creature intent on killing people. Attacks (pp. 48–49) on people are rare, and possibly occur when a shark mistakes a person for its usual seal prey. Scientists are learning more about the great white, which Small second is rare and on the decline in some oceans. dorsal fin, compared to Sharks are often studied around seal size of first colonies. It is thought that great dorsal fin whites may interact with one another, slapping their tails against the water to ward each other off.

FRENCH LANDING This old engraving of a great white landed on France's Mediterranean coast shows how a century ago people were also fascinated by sharks. Unless they were lucky enough to see sharks first hand, artists had to rely on descriptions to make their drawings since there were no photographs. There are several inaccuracies in this engraving—the artist has given the great white the tail of a thresher and gill covers, like bony fish, as well as gill slits.

Front view of model of a great white shark Pelvic fir

Swimming keel

Upper and / lower lobes of caudal fin are almost symmetrical (pp. 16–17)

Relatively small anal fin Clasper

28

WARM BLOOD

Great whites and their relatives—the mako, thresher, and porbeagle—are all warm-blooded, which means that they are able to keep their body temperatures higher than the surrounding water. Only mammals, birds, and a few fast fish, like the tuna, are warm-blooded. These sharks have blood vessels in their muscles arranged in complex nets, so that the warm blood leaving the muscles passes heat to the cool blood coming from the gills (pp. 10–11). A high body temperature means that great whites have warm muscles that are able to act fast. This is important for a predator that has to make a high-speed dash to catch its prey. Being warm-blooded may also help the great white to digest its food more quickly. Scientists estimate that after a big feed a great white can last three months before needing another meal.



fin

Pore marking position of ampullae of Lorenzini—sensory organs for detecting prey's electric field (pp. 18–19)

Long gill slit—one of five

Sharp, serrated teeth

WHITE DEATH

A great white's coloring makes it difficult to see in the water, so it is able to sneak up on its victims. When seen from below, this shark's white undersides blend in with a bright sky's reflection at the water's surface. This magnificent shark is sometimes called "white pointer," referring to its pointed snout, which makes it more streamlined. Great whites often have scratches and scars on their snouts that may be the result of their prey fighting back. They may also be bitten by larger members of their own kind that move in to take bait away from them.





TAGGING A GREAT WHITE Dr. John McCosker, an American shark scientist, tags a great white off the Australian coast (top). Sonic tags have revealed that a great white can cruise at 2 mph (3 km/h), traveling about 120 miles (200 km) in three days (above).

Pectoral fin 🤇



Full-length side view of model of a male great white shark

TAKING THE BAIT

Scientists, filmmakers, and photographers use chum (a mixture of oil, blood, and horsemeat as well as tuna and mackerel) and baits to attract great whites. These are among the few sharks that stick their heads out of the water before and, sometimes, during attacks on prey. As the shark takes the bait, its eyes roll back in their sockets revealing the white surface of the eyeball. This protects the more vital front part of the eye from being scratched, which could happen if the shark was attacking live prey, such as a seal armed with claws and teeth.

Continued from previous page



0 1,200 2,400 3,600 miles

What a great white eats

Great white sharks live in the cool to warm waters along the coasts of the Americas, north and south Africa, the Mediterranean, Japan, China, Korea, Australia, and New Zealand. They also swim across oceans and occur around some islands in the mid-Pacific and Atlantic Oceans. They are often seen near seal colonies, where they prey on both adults and young, but only a few sharks seem to hunt in any one area. When hunting a seal or a sea lion, a great white charges through the water, then attacks from below. Such is the force of the charge, the great white may even jump high into the air. Its victim may be released for a while before the shark returns to finish it off. The great white's diet changes as it grows up. Young sharks of about 7–10 ft (2–3 m) long eat mostly fish, while older sharks around 13 ft (4 m) long tackle larger prey such as seals and sea lions.

ON THE MENU

Great whites eat a variety of animals including bony fish, other sharks, some sea birds, marine mammals (such as seals and porpoises), and, occasionally, people! Penguins in South Africa are used for target practice, but are not usually eaten. Great whites are also scavengers and will eat whale carcasses and other dead animals.

Diver for dinner

Leopard sharks (above) are eaten by young great whites along the Pacific coast of North America

Bony fish, such as cabezon (above), are eaten by young great whites along the Pacific coast of North America

> California sea lions (right) are eaten by adult great whites

TOP TIGER Tigers and great whites are the top predators of land and sea, respectively. As adults, no other animals eat them, though they are killed by people. However, tigers, like great whites, sometimes eat people.

Scientists have found remains of jackass penguins, from South Africa, with bite marks

made by

great

whites



Young elephant seals (above) are easy prey

BIG BITE

A great white's upper jaw protrudes forward and its snout is tipped upward (right), so it can grab a chunk of meat. This shark may have become accustomed to feeding from a rope because the shark's eves face forward and are not rolled back as is normal when attacking live prey.

Distribution of the great white shark



Gentle giants



HUMPBACK WHALES Whale sharks are named after those other ocean giants—the whales—which are not fish but mammals.

WHALE SHARKS are the largest fish in the world, reaching at least 40 ft (12 m) long and weighing 14 tons, about as large as an adult gray whale. These docile sharks are harmless. The only danger they pose

to snorkellers and scuba divers is to get knocked accidentally by the huge tail as it swings back and forth, or to be scraped by their rough skin. These giant fish can cruise at 2 mph (3 km/h), often near the surface—being so large they have been run into by ships. They live in warm tropical waters in places where there is a good supply of food to support their large bulk, and feed by filtering food out of the water. Whale sharks give birth to as many as 300 pups, hatched from eggs inside their bodies (pp. 20–23).





AT THE DENTIST

People use their teeth

to chew food. If their

teeth are removed,

they need to be replaced by false ones.


NOT MUCH OF A BITE Whale sharks do not bite or chew food, so they do not need their teeth, which are no bigger than a match head.

Distribution of whale sharks

A GREAT GULP

Despite their great size, whale sharks feed on plankton (small animals that drift in the sea), small fish, and squid. Other large fish, such as basking sharks (pp. 34–35), manta rays (pp. 8–9), and baleen whales also feed by filtering food out of the water. Whale sharks scoop up water into their huge mouths and, as water passes over their gills and out through their gill slits, food is strained in filters attached to the gills. These filters are made up of a mesh of tissues supported by cartilaginous rods. Whale sharks occasionally eat larger fish such as mackerel and tuna, which are swallowed as they scoop up shoals of tiny fish. They can feed in a vertical position, even sticking their heads out of the water and sinking down to draw large fish into their mouths.







White-spotted bamboo sharks grow to about 37 in (95 cm long)

Anal fin

Brown-banded bamboo sharks grow to just over 3 ft (1 m) long

ONE BIG HAPPY FAMILY

Although they are much smaller, these four sharks (white-spotted and brown-banded bamboos, nurse, and epaulette) all belong to the same group as the whale shark. The main features they have in common are the presence of an anal fin and the position of their mouths well in front of their eyes. They also have two barbels on the tips of their snouts that help them find food. Unlike the whale shark, these much smaller sharks all live on the seabed. Nurse sharks grow to 10 ft (3 m) long

Barbel

Epaulette sharks grow to just over 3 ft (1 m) long



SHARK FISHING At Achill Island off Irelands's northwest coast, basking sharks were once netted in a bay, then speared with a lance, and dragged ashore. Fishing stopped when the numbers of sharks coming into the bay declined.

Eye

Basking beauties

CRUISING ALONG WITH THEIR HUGE MOUTHS wide open, basking sharks are like giant mobile sieves filtering out countless tiny creatures on which they feed. This shark is the second largest fish in the world, after the whale shark (pp. 32–33), growing to about 33 ft (10 m) long and weighing over 4.5 tons. Basking sharks often swim at the surface on sunny days with their dorsal fins, and perhaps their snouts or tails out of the water. They are probably more attracted by a concentration of food at the surface

than the delights of basking in the sunshine. Unfortunately, here they make easy targets for fishermen who catch them with harpoons or nets. They are caught for their large fins, meat, and the oil in their livers—which may be a quarter of the shark's body weight. Basking sharks also get entangled in nets and ropes, and may be run down by speed boats and jet-skis. To conserve these slow-breeding sharks, they are protected in some areas.

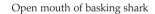


Gill arch—water passes through arch and then through a sieve of gill rakers before flowing over the gills and out through the gill slits

> OILY MOUTHS Oil from sharks' livers has been used in cosmetics like lipsticks.







Eye

Nostril





OPEN MOUTHED

Gill rakers

As the basking shark swims along, 400,000 gallons (1.5 million liters) of water flow through its huge mouth each hour. Drifting in the water are tiny creatures like baby crabs, fish eggs, copepods, and arrow worms—all known as plankton (left)—which are strained out of the water by hundreds of long bristles, or gill rakers (pp. 24–25), and trapped in a layer of slime. After a minute the basking shark closes its mouth, emptying the water out through its gill slits before swallowing its food. Basking sharks may migrate several thousand miles in search of good supplies of plankton. In winter, when plankton becomes scarce in surface waters, basking sharks may dive as deep as 3,000 ft (850 m) in search of patches of plankton that are found there.





SHARK ART ATTACK This biplane has eye-catching shark teeth art on its nose and tire covers to attract attention. Shark faces have also been used on fighter planes to instill fear in the enemy—the US Air Force had them on their Curtiss P-40 Warhawks in the Far East in World War II, for example.

Angel sharks

IMAGINE RUNNING A STEAMROLLER over a normal-shaped shark—the result would look something like an angel shark. These strange, flattened sharks have extra-large pectoral fins resembling angels' wings. Angel sharks spend much of their lives resting on the seabed or lying in wait for fish or shellfish to move within reach of their snapping, sharp-toothed jaws. They can also swim, using their tails to propel themselves along, just like other sharks. Angel sharks are most active between dusk and dawn, traveling as far as 6 miles (10 km)

MONK FISH Ever since the 16th century, angel sharks have also been called "monk fish," because the shape of their heads looks like the hood on a monk's cloak. during the night. There are about 20 species of angel shark that live in shallow coastal waters around the world to depths of over 3,000 ft (1,000 m).

Lower lobe of tail, or caudal fin, is longer than the upper lobe—a feature unique to angel sharks

Mouth

Spiracle

Eye

Second dorsal fin

1,200 2,400 3,600 miles

Distribution of angel sharks Pelvic fin

First dorsal fin

Pelvic fin

Underside

of ray

Gill

slii

LOOK-ALIKES Rays (pp. 8–9) are flat, just like angel sharks. But unlike angel sharks, a ray's pectoral fins are completely attached to its head and its gill slits are located on the underside of its body. Pectoral fin

Top side of ray ANGELS This angel shark grows to nearly 7 ft (2 m) long. It is found in the Mediterranean and Baltic seas, the eastern Atlantic Ocean, and the English Channel, down to depths of about 500 ft (150 m). Like all angel sharks, it has eyes on the top of its head so it can see while lying flat on the seabed. For respiration, it can draw in water through its large spiracles, which are also placed on the top of its head. Water taken in through the spiracles is more likely to be free of silt, that could clog up its gills, than water taken in through its mouth.

36




Continued from previous page

SECRET AGENT Spies work undercover on secret missions. Some kinds of shark are secretive too, and hide from predators by using camouflage.

ORIENTAL WOBBEGONG

This shark lives along the coasts of Japan, China, Vietnam, the Philippines, and Korea in the western Pacific. It grows to just over 3 ft (1m) in length. Wobbegongs are not normally aggressive, but people have been bitten when they have stepped on a wobbegong by mistake, because they are difficult to see. Fishermen have also been bitten by wobbegongs caught in their nets.





NOW YOU SEE ME, NOW YOU DON'T It is difficult to see angel sharks

(pp. 36-37) lying on the seabed, because they are flattened and their mottled skin looks like sand (top left). To complete their superb disguise, angel sharks shuffle their pectoral fins to bury themselves in the sand (center left). When hiding under a layer of sand, their eyes poke above the surface (bottom left) keeping watch for their prey like fish to swim by. When a

fish comes near, the angel shark lunges forward, snapping its

jaws shut around it. If divers approach, they may leave their hiding place and swim off. Fishermen catch angel sharks in nets towed across the seabed.

Japanese wobbegong

Barbel >

Undercover sharks

Sharks living on the seabed like to hide. The colors and patterns on their skins help these sharks, such as wobbegong, swell, and angel sharks, to be camouflaged, or to blend in with their surroundings. They have blotches, spots, or stripes that make them difficult to see on sand, among rocks, seaweeds, or corals on the seabed. Wobbegongs have elaborate disguises with blotchy skins and lobes on their heads that look like bits of seaweed. Other sharks, like swell sharks, hide in crevices, while angel sharks cover themselves with sand. Why hide if you are a shark with sharp teeth? These undercover sharks often lie in wait for prey, like fish and crabs, to move near, then snap them up. Also, hiding helps small sharks avoid being eaten by larger predators.

AUSTRALIAN SHARK WITH A BEARD The tasseled wobbegong's beard has many branched lobes around its mouth, which its prey, such as fish and shrimp, may mistake for seaweed and end up being eaten.









Predators may not see a swell shark because it is well camouflaged. But if attacked, it gulps down water, swelling up to jam itself into a crevice.

WHERE'S THE TASSELED WOBBEGONG? Of the seven or so wobbegong species, this one has the most branched lobes, or tassels, on its head. Its beard extends around the mouth and down its chin.

Ornate Wobbegong

Barbel

A LIFE ON THE SEABED Wobbegongs spend much of the day lurking on the seabed in the shallows and even in rock pools. They are flattened with their eyes and spiracles on the tops of their heads, just like angel sharks. All wobbegongs have an anal fin, while angel sharks lack them. The lobes around their mouths are outgrowths of skin. Even the wobbegong's barbels, or whiskers, on its rounded snout look like fronds of seaweed.

Lobe



Practising the horn makes perfect

Horn sharks

HORN SHARKS GET THEIR NAME from the two spines on their backs next to each dorsal fin, which look like small horns. The sharks in this group are also called bullheads because they have broad heads with ridges above their eyes. The shape of the head and the presence of an anal fin distinguish horn

sharks from spiny dogfish, which also have dorsal

spines. There are nine species of horn shark. All are mostly less than 5 ft (1.5 m) long and are found in the Pacific and Indian Oceans, where they live on the seabed in shallow water. Horn sharks swim with slow beats of their tails and push themselves along the bottom with their pectoral fins. Port Jackson sharks can travel long distances, covering 500 miles (850 km) to visit their breeding sites. Because horn sharks are slow, scuba divers sometimes tease them by pulling their tails—they have been known to bite back. Sadly, horn sharks are killed for their spines, used to make jewelry (pp. 60–61).



HEAP OF HORNS

Port Jackson sharks often share the same spot on the seabed, where they rest in groups during the day. Favorite rest sites are the sandy floors of caves or channels between rocks, which may offer some protection against currents. As many as 16 sharks may share the same resting place. At night they become active searching for food such as sea urchins and starfish. ∖ Pelvic fin

A pair of swimming Port Jackson sharks, which are named after an inlet in Australia

Spine in front of , first dorsal fin

Caudal fin


Pelvic fin

Spine of second dorsal fin

Typical spotted pattern on skin

Side view of horn shark

Eve



the night, but it spends the day hiding in crevices. In some places, its favorite food is the purple sea urchin. The purple pigment, or color, is not broken down when the shark digests its food. Instead, the pigment stains the shark's teeth and spines purple. Horn sharks, like this Port Jackson, have very well-developed nostrils. A good sense of smell may help these sharks find food, like sea urchins and shellfish. When the Port Jackson finds food, it gets hold with its sharp front teeth The back teeth (pp. 24–25) are blunt for crushing the shells of its prey.

Head like a hammer

OF ALL THE SHARKS, hammerheads have the strangest shaped heads. Included in the nine species of hammerhead are the bonnetheads, which have small head projections. The winged hammerhead has by far the widest head, which can be half as long as its body. Most hammerhead species live in warm temperate and tropical coastal waters. The scalloped hammerhead is one of the most common species and occurs in warm waters throughout the world.

Large schools of scalloped hammerheads congregate in some areas where there are features on the seafloor like undersea peaks, or sea mounts. A hundred of these sharks may form a school with them all swimming in unison. At dusk they swim off on their own to feed (pp. 18–19) and then at dawn they regroup in the same place.



TWO DIFFERENT SHARKS The shape of the hammerhead's head (top) compared to that of other sharks—like the tope (bottom)—fascinated early naturalists.

A FINE BONNET

Bonnetheads are the smallest of the hammerheads, reaching only 5 ft (1.5 m) long compared to the great hammerhead, which can grow as much as 20 ft (6 m) long. They usually swim together in small groups, but sometimes huge schools of hundreds of sharks congregate near the surface.

Distribution of hammerheads

Bonnetheads Winged hammerheads

1,200 2,400 3,600 miles

HAMMERHEAD SCHOOLS There are more females in schools

than males, but the reason why they group together is unclear. These large predators have few enemies, so it is unlikely they school for protection. The females compete with each other (often butting one another) to stay in the center of the schools. This may give them a better chance to be courted by the males.

DIFFICULT DIET Stingrays are the favorite food of the great hammerhead even though their tails are armed with venomous spines, or "stings,". Hammerheads do not seem to mind being stung—one individual had nearly a hundred spines sticking into its mouth and gullet.

First dorsal fin

Blue spotted stingray

Mouth

Gill slit

Pectoral fin

WHY A HAMMER? No one knows why a

Anal fin

in Pelvic fin

42

two hammerheads (right) differ slightly in that the scalloped one (left) has an indentation in the middle of its head, while the smooth one does not.

hammerhead has a hammer-shaped head, but the broad, flattened head may give extra lift to the front of the shark's body as it swims. The






HEAD ON

HEAD ON As hammerheads swim along, swinging their heads from side to side, they have an excellent all-around view since their eyes are at the tips of their hammers. Their broad heads bear many ampullae of Lorenzini, which sense tiny electric currents generated by their prey (pp. 18–19).

Scalloped hammerhead

Weird and wonderful

ONE OF THE WORLD'S most extraordinary sharks, the megamouth was only discovered in 1976. No one had come across this large shark before, although it is over 16 ft (5 m) long and weighs 1,500 lb (680 kg). Since 1976, more than 35 megamouths have been found, including one that was captured alive off the coast of California in 1990. Scientists attached radio tags to this living megamouth so they could follow it (pp. 54–55). The shark spent the day at 450–500 ft (135–150 m) down, feeding on "krill" (shrimplike creatures). After sunset it rose up to within 40 ft (12 m) of the surface following its food source before its descent into the depths at dawn. Another strange shark, the goblin shark, lives in deep water and is rarely seen alive. Other mysteries have been solved. No one knew what caused disk-shaped bites on whales, dolphins, and seals, but the culprits were found to be cookiecutter sharks. Who knows what other weird and wonderful sharks are still to be found deep in the ocean?



BIG MOUTH

Megamouth means" big mouth," a good name for a shark with a 3-ft (1-m) grin. This shark may lure krill into its huge mouth with luminous organs around its lips. The first megamouth was brought up dead from 660 ft (200 m), entangled in the sea anchor of an American naval boat off Hawaii. The second was caught in gill nets (long nets in which fish are trapped) off California; the third was washed up and died on a beach near Perth, Australia; while a fourth was found dead and a fifth alive off the coast of Japan. The sixth was caught and released off the California coast.

Long snout with sensory pores for detecting prey

Goblin shark

Top side of goblin shark's head

Underside of goblin shark's head



REALLY WEIRD

These ugly sharks (above) were first discovered by scientists off the coast of Japan in 1898. They have flabby bodies and are over 10 ft (3 m) long. Not much is known about these rare sharks, that live in deep water down to at least 4,260 ft (1,300 m). The drawing above shows the jaws protruded.

GLOWS IN THE DARK

This is one of the lantern sharks, which live in the oceans' dark depths. They are called lantern sharks because they are luminous, or glow in the dark. Among the world's smallest sharks, they grow to only 8 in (20 cm) long.





BITE SIZED

Cookiecutters have large teeth for sharks only 20 in (0.5 m) long. The common cookiecutter (one of two species) uses its teeth to

cut out chunks of flesh from large fish as well as whales, seals, and dolphins. It may wait for such large animals to come close rather than chasing after them. The cookiecutter forms a suction cup with its lips, then bites and swivels around to take an oval-shaped plug of of flesh. Cookiecutters have also taken bites out of the rubber components of of submarines and undersea cables.

GODDESS OF LIGHT

The cookiecutters' scientific name is *Isistius brasiliensis* after Isis, the Egyptian goddess of light. These sharks have many light organs on their bellies and glow in the dark. This may attract prey like whales to come close enough to be bitten.



BORING BITES The wounds on this seal were made by a cookiecutter shark biting into its flesh.



MONKEY BUSINESS This monkey-head was made by the Aztecs in Mexico. Made of precious stones, its teeth are those of a shark.

Shark artifacts

For centuries, people around the world have caught sharks and taken their teeth and skin to make a wide variety of objects, or artifacts. Shark teeth are so sharp that early people were able to make tools and weapons from them. Shark skin is so hardwearing that it could be used to make

shoes, as well as grips or sheaths for swords and daggers (pp. 60–61). Early people who caught sharks had great respect for these magnificent predators. Fishing for sharks with primitive tools was difficult and dangerous, and stories and legends about sharks were common among seafaring and island people. Sharks were even regarded as gods and worshipped on some islands in the Pacific. In comparison, Europeans have few myths about sharks, but they did appear in natural history books (pp. 28–29).

Large, serrated tooth, probably from a great white shark (pp. 28-31)

CROWN JEWEL

The 10 shark teeth that went into making this decorative necklace probably came from great white sharks caught by Maoris off the coast of New Zealand. Today's shark-tooth jewelry, made specially for tourists, has contributed to some shark species becoming endangered (pp. 60-61).

Shark

skin

Pair of fisherman's shoes, made of shark skin, from India

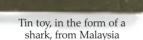
Shark

Shark

skin

tooth

Shark-shaped gold weight from Ghana in West Africa



Wooden rasp, covered in shark skin, from the island of Santa Cruz in the southwest Pacific

Shark-skin-covered grater (below) from the Wallis Islands in the Pacific

Wooden knife (right), with cutting edge made of sharks' teeth, from Greenland

> Shark skin

Shark tooth



Ocean



18th-century carved wooden drum, with shark-skincovered top; from the Hawaiian Islands in

the Pacific

SHARKS IN THE HOME

From ancient times, the skins and teeth of sharks have been used to make a variety of household items. Some shark skins are so rough that they have been used for grating food (left), but if the denticles are removed the soft skin is used like leather for making shoes and belts, or even drums (above). Shark teeth have been used for knives, jewelry, and tools. Other items were made in the shape of a shark because people admired sharks, but, like today, toy sharks were made just for fun.

FISHING AND WORSHIP

Early people often risked their lives trying to catch sharks with primitive harpoons from small boats. Such heroic deeds often became a test of manhood. In some South Pacific islands, boys would go out in canoes to catch sharks

for the island kings. They used rattles (right) to make noises in the water to attract sharks to their canoes. Then the sharks would be lured into a noose and killed with a club. The Hawaiian islanders fished for sharks and used both nooses and lines with hooks (below). They also believed that their dead relatives came back to life in the form of animals, such as sharks. These shark spirits would protect them while fishing. On other Pacific islands, sharks were thought of as gods and were never eaten. Long spear for catching sharks, from the Nicobar Islands, India

Rattle made of coconut shells, for attracting sharks, near Samoa in the South Pacific

Small harpoon for catching sharks, Gambia, West Africa

Sea spirit, with a sharklike head, from the Solomon Islands in the southwest Pacific

> Early 20thcentury rattle, for attracting sharks, from Papua New Guinea, an island to the north of Australia

Shark tooth

Two hooks for catching sharks—one from Hawaii (right) is made of ivory, while the other (left) is carved in wood, from the Cook Islands in the southwest Pacific

Solomon Islanders believed a sharkshaped charm would keep large sharks out of their fishing nets (below)

Turn upside down to find a dolphin



BARK PAINTING

Australian Aboriginals painted designs on pieces of bark cut from trees. In their paintings, they often reveal what is inside an animal. In this 20th-century bark painting (left), the painter shows the shark's liver, which has two large lobes.

SHARK WEAPONS

Shark-

tooth

necklace

Zealand

from New

Sharp shark teeth were used by people from the Pacific islands as weapons for cutting and slashing their opponents. They made knuckle dusters and gloves (right) as well as swords, using rows of shark teeth as a cutting edge, instead of metal. Shark skin was used in other parts of the world, such as Africa and the Middle East, to make scabbards

for protecting metal swords (below). Early Hawaiians packed a punch with this shark-tooth knuckle duster

Shark tooth

A warrior from Kiribati would put his fingers into the loops of this glove, to cover his forearm with rows of teeth

Sword used by the Ashanti tribe from Ghana in West Africa

Shark-skin-covered sheath, or scabbard

\Goldplated handle



Shark attack

ATTACK AT SEA Prisoners, escaping from Devil's Island off Guyana, are attacked by sharks.

Most sharks are not dangerous and leave people alone. There are about 50 to 79 recorded shark attacks on people each year in the world, with up

to 10 of these being fatal. People are more likely to die in car accidents or drown in the sea than be killed by a shark. It is dangerous to be in water where there may be sharks: if the water is murky, if you have cut yourself, or if bait has been put out for fish. Pay heed to local shark warning signs and try to swim in areas designated with shark nets.



FATAL SHARK ATTACK Most fatal shark attacks occur where people surf, swim, or scuba dive, and where there are large sharks, like the great white, swimming close to shore. Attacks can also occur on people escaping from sinking ships or plane crashes far out to sea. Each year the International Shark Attack File records the numbers of attacks reported.



WARNING SIGN To avoid being attacked by sharks, take note of signs like this Australian one. Sharks attack people wading in shallow water.

WOUNDED SEAL

Elephant seals are what many great whites on the California coast like to sink their teeth into. Unlike people, these seals have plenty of energyrich blubber. The sharks usually grab their prey from behind. Sometimes the seal escapes and manages to reach the beach before the shark attacks again.

TE

Each year on average 92 people die by drowning in the sea off Australia's coast



... while around eight people die from scuba diving accidents ...




... and fewer than one person dies from a shark attack.

BULL SHARK

Bull sharks are one of the most dangerous sharks in the world, along with the great white and tiger sharks. The bull shark lives in the warm waters of the world's oceans. It is one of the few sharks that spends time in freshwater, swimming far up rivers such as South America's Amazon and Africa's Zambezi. They can also enter lakes. At 10 ft (3 m) long, they are large enough to tackle a person and are not fussy about what they eat.



GREAT WHITE SHARK Ever since the Jaws movies, the great white has had a reputation as a blood-thirsty killer. They do attack and kill people, but this may be because they mistake them for their natural prey. Surfers are at risk near breeding grounds of elephant seals and sea lions, where great whites like to hunt.



DUMMY ATTACK

Wet suits do not protect against shark attacks, as this experiment with dummy shows, nor do colored or patterned wet suits repel sharks.

SHARK'S EYE VIEW

Attacks on surfers occur near seal or sea lion breeding colonies, when surfers have dangled their arms or legs over the edge of their surf boards. Sharks can mistake surfers for seals because they have similar shapes when seen from below.





TIGER SHARK

Tiger sharks eat almost anything, from turtles, seals, jellyfish, dolphins, sea birds, sea snakes, and junk like tin cans. They may be tempted to eat any animal, including people, that might make another meal.

NORMAL SWIMMING

Gray reef sharks live near coral reefs in the Indian and Pacific oceans and grow to about 8 ft (2.5 m) long. When swimming normally, the back is gently curved and the pectoral fins held straight out from the body.

THREAT POSTURE If a diver approaches too close or surprises a gray reef shark, it may adopt this threat posture. The shark arches its back and holds its pectoral fins downward. It may also swim around in a figure of eight. If the diver does not swim slowly away, the shark may attack.



JONAH AND THE? In the bible story, Jonah was swallowed by a large sea creature, which could have been a shark, rather than a whale.

Sharks at bay

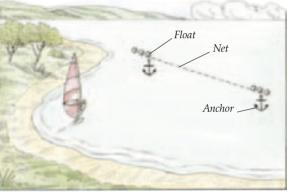
PEOPLE WHO GO into the water where there may be dangerous sharks run a small risk of being attacked. There is no simple way to keep sharks away from all the places where people paddle, swim, surf, or scuba dive. Shark-proof enclosures have been built but these can only protect small areas because of the large cost. In South Africa and Australia, nets are used along the most popular beaches to trap sharks, but they also trap and kill many harmless sharks, dolphins, rays,

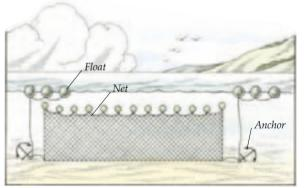
and turtles. Drumlines (baited lines with hooks) are also used to capture sharks—and trap fewer harmless animals than nets. Electrical, magnetic, and chemical repellents are all being tested to keep sharks away. A shark that gets

aggressive can sometimes be pushed away with a heavy underwater camera. If all else fails, kicking or punching a shark's snout may put it off an attack.



LIFEGUARDS Australian lifeguards look out for sharks. If sharks are spotted near a beach, the shark alarm is sounded and swimmers leave the water. The beach may be closed for the rest of the day, if sharks stay in the area. Always follow a lifeguard's advice on safe swimming.





NETTING BEACHES

Mesh nets are used to protect the most popular beaches by trapping sharks in the area. The nets do not form a continuous barrier, so sharks may be caught (on both sides of the nets-either swimming toward or away from the beach). Heavy anchors keep the nets on or close to the bottom and floats keep the top of the net suspended in the water. The nets are about 660 ft (200 m) long and 20 ft (6 m) deep. Marker buoys float at the surface so the nets are easily found again. The nets are checked almost every day and dead sea animals removed. After three weeks the nets need to be replaced because they become fouled by seaweed and other marine growth, and so can easily be seen and avoided by sharks. Nets that have become tangled up in storm waves also need to be replaced.



SHARK SHIELD The Shark Shield is designed to repel sharks by generating an electric field. It may throw the shark's snout into spasm.



IN THE BAG

One way to help people who end up in the sea if a ship sinks or an airplane crashes, is to give them large, inflatable bags. When tested by the US Navy, sharks avoided them, because they could not see any limbs, sense any electric signals, or smell blood or body wastes, which are kept in the bag.

TRAPPED

A shark, trapped in a mesh net off an Australian beach (right), is landed. In the 1930s, during a 17-month period, 1,500 sharks were caught by this method. Since then, numbers of sharks have decreased sharply.



CHAIN WALL

This wall (left) of interlinked chains surrounding an Australian beach prevents any sharks from getting in. Such walls are too costly to protect more than a few miles of beach. Chemical repellants have also been tried but they are not effective, as any substance released around a person in the water disperses too quickly in the waves.



PROTECTED BEACH Experiments using screens made of bubbles released from air hoses on the seabed have been carried out, but shark nets, as on this Australian beach (above), still seem to offer the best protection.

INVISIBLE BARRIER

Sharks are very sensitive to electric currents and here an invisible electric barrier is being tested. When the current is off (top) the lemon shark swims past, but when the current is switched on (left) the shark turns back to avoid it. Cables and even portable devices that produce electrical pulses to deter sharks have been tested in the sea.





DEATH NETS Mesh nets, used to protect beaches, kill many sharks each year, like the great white (above) and hammerhead (left). Sharks entangled in nets are not able to swim and suffocate because they cannot keep water flowing over their gills. Up to 1,400 sharks, many of them harmless, as well as dolphins, are caught each year in South African nets.



SHARK REPELLANT The American scientist Dr. Eugenie Clark discovered that the Moses sole from the Red Sea produces its own shark repellant. When attacked, milky secretions ooze out of pores on its skin, causing the shark to spit it out.

In the cage and out




DIVING SUIT In the early 19th century, divers wore heavy helmets or hard hats and had air pumped down tubes from the surface. Tall tales were often told about attacks from giant octopuses.

Diving with large predatory sharks can be dangerous, so people who want to get close to sharks, like underwater photographers and film makers, use a strong metal cage to protect themselves. No one sensible would want to be in the water with a great white shark (pp. 28–31), unless protected by a cage. For smaller and less dangerous species, like blue sharks (pp. 56–57), divers sometimes wear chain-mail suits. The

chain-mail is sufficiently strong to prevent the shark's teeth from penetrating the skin if it should bite, but bruising can still occur. Divers may also have a cage just to retreat into, should the sharks become aggressive. Because chum (pp. 28–29) and baits are put in the water to attract sharks, they may become excited by the thought of food and snap at the divers. When sharks are being filmed or photographed outside a cage, safety divers should also

be present to keep watch for sharks approaching from outside the filmmaker's field of vision.





LOWERING THE CAGE INTO WATER Once the dive boat reaches the right place for great whites, chum is thrown into the water, creating an oily slick, and the metal cage is lowered into the sea.



2^A GREAT WHITE APPROACHES It may be several days before a great white comes close to the cage, kept on the water's surface by floats. The diver can close the lid of the cage for complete protection, if a shark closes in.



3AVIEW FROM INSIDE THE CAGE Baits, like horse meat and tuna, attract the shark near the cage. The bars are close enough together to prevent the great white from biting the photographer, but sharks, attracted by metal, may bite the boat and cage.





IN SHINING ARMOR Valerie Taylor, one of the early filmmakers, tests the effectiveness of the chain-mail suit. The blue shark (left) is tempted to bite because the sleeve of the suit has been stuffed with pieces of fish. Problems may occur if the shark gets occur if the shark gets its teeth caught in the chain-mail—in its struggle to get free, it could pull Valerie's glove right off. The suits are also heavy, so swimming is difficult. Chain-mail is still used by people who feed sharks so that divers can photograph and see the sharks more easily. Butchers also use chain-mail gloves (top) to protect their hands from being cut when they slice up meat.



FILMING SHARKS Australian filmmakers Ron and Valerie Taylor are well known for their work on sharks. Ron Taylor films a white-tipped reef shark taking a bait (right), while a blue shark approaches the camera (below right).



4 GREAT WHITE SWIMS BY Divers can be shaken off their feet, if these powerful great whites should bump into their cage. Such close-up views of these sharks reveal just how big these awesome creatures really are.

Studying sharks



HMS CHALLENGER This British research vessel took 19th-century naturalists to the Atlantic, Pacific, and Indian oceans, where all kinds of marine life, including sharks, were collected.



SATELLITE TRANSMITTING DEVICE By tracking sharks by satellite, scientists have discovered that the great white swims long distances each year, such as across the Indian Ocean.

In this experiment

later by their own

GETTING UP A SHARK'S NOSE American scientist Dr. Samuel Gruber checks the flow of water through this nurse shark's nose. Scientists have to be careful because,

are normally docile,

they can give a nasty bite (pp. 18–19).




Seabed retriever logging shark presence



Propeller measuring a shark's swimming speed is attached to fin of a mako shark

N THE WILD, it is difficult to study sharks because they constantly move around, swim too fast, and dive too deep for divers to keep up with them. Some sharks, like hammerheads, are even scared away by bubbles produced by scuba divers. To follow sharks, scientists catch them and attach special tags to their fins. When the sharks are released, scientists

> can keep track of them by picking up signals with a receiver or via a satellite. Great care is taken to keep sharks alive when they are caught for tagging and other studies. Certain types of shark are captured and placed in aquariums for observation (pp. 62–63).








SCIENTISTS' FAVORITE

Lemon sharks are one of the easiest sharks to study, both in aquariums and in the sea. A young lemon shark (left) attacks her food. When she eats, she shakes her head vigorously, creating a large amount of debris in the aquarium's water.





TAGGING TIGERS

Scientists tag a small tiger shark in the Bahamas (top). Sometimes sharks need to be revived after this, so a diver (above) is pushing a large tiger shark along to keep water flowing over its gills.



KEEPING DRY To go underwater without getting wet, American naturalist Prof. W. Beebe (1877– 1962) used this bathysphere in the 1930s to reach a depth of 3,300 ft (1,000 m). Sharks, as deep as 12,000 ft (3,600 m), are attracted by bait.

THE FRILL OF IT ALL Three of these strange sharks (below) were caught off Japan in deep water during the 1870s' *Challenger* expedition.

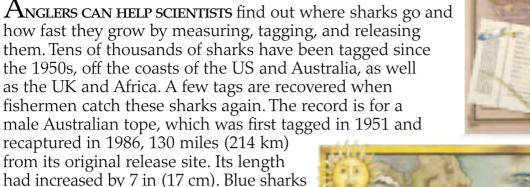
Frilled shark

Sixth gill slit—most sharks have only five

are among the greatest ocean travelers. One tagged near New York was caught

16 months later off Brazil, 3,600 miles (6,000 km) away, while another tagged off the UK's Devon coast was recaptured off Brazil, 4,200 miles (7,000 km) away.

Tagging sharks



Australian certificate (top),

and card (bottom) for details of captured shark

Two Australian applicators with nylon and plastic tags

> Return address Metal tip

shark's skin

pierces

 Mere blue sharks have been tagged, released, and recaptured

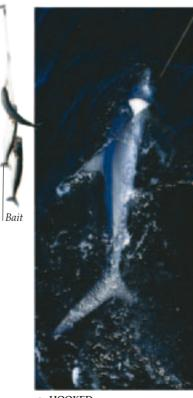
 Ormwall, UK

 Mere Africa

 Eastern Seaboard, US

BIRD RINGING

Ringing bands around young birds' legs gives information on migration—just as tags do for sharks—if they are caught again.



 $\frac{2}{2} \stackrel{\text{HOOKED}}{\text{Attracted by the oil and blood,}} \\ \text{the blue shark has taken the bait.}$



3 REELING IN The shark is reeled in near the boat, very carefully, so as not to damage the shark.



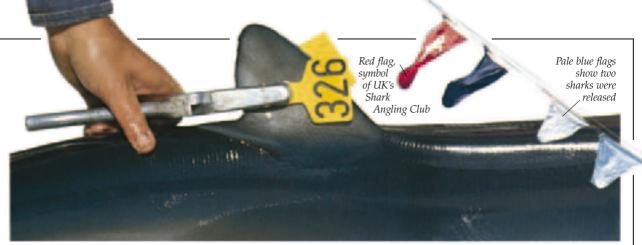


have an excellent sense of smell and are attracted to boats by dangling a chum bag containing smelly, salted fish over the side. The chum's oil spreads out in a thin film over the water's surface, attracting sharks from a gre

water's surface, attracting sharks from a great distance. The shark hooks are baited with freshly caught mackerel and the fishing lines are let out to depths of 40–60 ft (12–18 m).




6 DORSAL FIN The tag is made of strong metal that will not corrode in seawater and cause the plastic numbered tag to drop out. On the reverse side of the tag is an address to where the tag can be sent, should another angler or fisherman catch the tagged shark again in another part of the world.





TRELEASING Holding the shark by her tail, the skipper gently lowers her back into the sea. Once in the water, the shark swims away as fast as she can.

> 5 This female blue shark is 5 ft (1.5 m) long and weighs about 50 1b (22.5 kg). The skipper holds her down and gets ready to insert the tag. The shark can tolerate being out of the water for only a few minutes, so he has to work quickly to put the tag into her dorsal fin. Buckets of saltwater are thrown onto the shark to help keep her alive. In other tagging studies, the shark is brought close to the boat and not landed to keep from damaging it. Then a pole is used to stick the tag into the shark (pp. 28–29).



4 THRESHING SHARK The skipper begins to haul the threshing shark in, but it fights every bit of the way.

Shark overkill

PEOPLE KILL SHARKS for their meat, fins, skin, and liver oil, as well as for pure sport. Sport fishing can reduce numbers of sharks locally, but the biggest threat to sharks is overfishing worldwide. Sharks, caught on long lines and in fishing nets, are often thrown back into the sea dead, because it is other fish hauled in at the same time that are wanted. Sometimes, just the shark's fins are removed and its body thrown back. Sharks are also killed each year in nets to protect swimmers. Compared to bony fish, sharks have a much slower rate of reproduction and take a long time to mature. If too many are killed, their numbers may never recover. Efforts are now being made to protect sharks by creating reserves, restricting numbers caught, and banning fishing.



ANGLING Angling is a popular sport. Fast, strong sharks represent a big challenge. Today, angling clubs are becoming more aware of conservation and some are restricting the size of shark that can be landed. Increasingly, anglers are encouraged to release sharks instead of killing them (pp. 56–57).

WALLS OF DEATH

Drift nets (top), some 50 ft (15 m) deep and many miles long, are used to catch fish. The nets are so fine that fish do not see them and become trapped in the mesh. Sharks, like this oceanic white-tipped shark (above), are easily caught, along with seabirds, turtles, and dolphins.



WHITE DEATH

For many anglers, the great white (above) is the ultimate trophy. People are frightened of great whites and so kill them, but among the sea's predators, these sharks are important in keeping the natural balance in the ocean. Great whites are protected in many countries where hunting these sharks is banned. International trade in shark body parts, such as teeth and jaws, is also controlled.

SPORT OR SLAUGHTER To show just how many sharks were killed, this hunter's boat (left) showed a collection of the victims' jaws. , Drift net



THRASHED THRESHER

Thresher sharks (left) are heavily fished in both the Pacific and Indian oceans. They are caught with long lines and gill nets. Landing a thresher can be dangerous, especially if they lash out with their tails. Sometimes their tails get hooked on long lines.

SAD END FOR A TIGER

The tiger shark (right) was killed in an angling competition in Florida. Competitions to catch big sharks were popular in the past, but now conservation-minded anglers tag and release the sharks they catch.



FOR FOOD In developing countries, people depend on shark meat for protein. In other countries, shark is a luxury food in restaurants. Whether we choose to eat shark or not, it is important that shark fishing is controlled. If not, these fascinating creatures could disappear from the world's oceans.

Cutting up sharks for meat



DRYING FINS Shark fins are used in Chinese cooking for delicacies like shark fin soup. Because the fins can be dried, they are much easier to market than shark meat, which has to be sold quickly or

FINNING These Japanese fishermen on a boat in the Pacific Ocean are cutting the fins off sharks caught in drift nets. They throw the rest of the shark back in the sea. Fins of many different kinds of shark are removed, sometimes when the animals are still alive. When thrown back in the sea, they take a long time to die. Without their fins, they are not able to swim properly and may be torn apart by other sharks.

processed.



NAPOLEON AND THE SHARK Sailors feared and disliked sharks. Here, the French emperor Napoleon (1769–1821) watches a shark being killed, during his journey into exile on the remote Atlantic island of St. Helena.

GETTING A GRIP This sword handle, covered with rough shark skin, gives a swordsman a secure grip.

Use and abuse

PEOPLE HAVE FOUND A USE for almost every part of a shark's body. The tough skin can be turned into leather, the teeth into jewelry, the jaws into souvenirs, the carcass into fertilizers, the fins into soup, the flesh eaten, and the oil from the liver used in industry, medicines, and cosmetics. Human exploitation of wild animals like sharks can cause a serious decline



SHARK TEETH These pendants are made from the teeth of the great white shark. Misguided people think that wearing shark tooth pendants make them look as fierce as a great white.

sharks can cause a serious decline in numbers, if more animals are killed than can be replaced by the birth and survival of the young. Sharks are especially at risk because they are slow to reproduce. It is hard to put sensible limits on the numbers of shark that can safely be fished because so little is known about them. Today, sharks are mainly exploited for their meat and fins and demand for shark meat will probably continue as the human population increases. If fewer people were to use products derived from sharks, their future would be more secure. Otherwise, the effect on the natural balance in the oceans could prove to be disastrous.

The shark skin on the handle of this British Royal Artillery officer's sword has been dyed

In battle, a

bloody handle

could still be

prinned

, Rough ray skin under black cord

SAMURAI SWORD

This 19th-century sword once belonged to a Samurai warrior from Japan. Its handle is covered with unpolished ray skin, while the sheath is made of the polished and lacquered skin of a ray (pp. 8–9).



Lacquered ray-skincovered sheath

PERSIAN DAGGER The sheath of this 1 is covered in ray sk been painted onto BOX OF HAPP Fine shark skin, or 1 was used to cover thi 20th-century rectangu from Korea. The is smooth becau denticles, or small have been highly po

> Outside of each door decorated with double happiness characters

PERSIAN DAGGER The sheath of this 19th-century Persian dagger is covered in ray skin. A flowery design has been painted onto the lacquered skin.

BOX OF HAPPINESS Fine shark skin, or leather, was used to cover this early 20th-century rectangular box from Korea. The leather is smooth because the denticles, or small teeth, have been highly polished, then lacquered, and dyed dark green. Shagreen rough, unpolished shark skin—is used as an abrasive, like sandpaper, for polishing wood. SHARK REMAINS These two hammerheads (pp. 42–43) were caught off the coast of the Baja Peninsula in western Mexico. In this poor area, their meat was probably used for food and their skin for making into leather goods, such as wallets and belts.





JAWS FOR SALE Many sharks are killed and their jaws sold to tourists as souvenirs. Jaws of large sharks, like the great white (pp. 28–31), fetch high prices. The sale of great white jaws is now banned in South Africa.

SHARK

AND CHIPS Much of the fish sold in British fish and chip shops is, in fact, spiny dogfish (pp. 22–23), one of the most abundant and heavily fished kinds of shark. Many kinds of shark are given a different name when sold for meat—dogfish is disguised as "rock salmon" in Britain. In the past, people did not like to eat shark because they thought sharks ate the bodies of dead sailors. Sadly, shark steaks are becoming a fashionable delicacy in some restaurants.



HEADLESS CORPSE

A cluster of shark liver oil pills

This shark was killed for sport and had its head cut off so its jaws could be removed. Shark jaws are popular trophies in the same way that hunters show off the head and horns of deer they have shot.



SHARK LIVER OIL PILLS In some countries people believe that shark oil can cure all kinds of ills. Shark oil is composed of many different substances, including vitamin A, but this vitamin can now be made artificially.

Two bowls and a can of an oriental delicacy—shark fin soup



SHARK FIN SOUP

The cartilaginous fibers in shark fins are made into soup, which some people regard as a delicacy. The dried fins are soaked and repeatedly boiled to extract the mass of gelatinous fibers. Many other ingredients are then added to these noodlelike fibers to give the soup some taste.

SKIN CARE

Shark oil is used in costly skin creams that are meant to prevent wrinkles and signs of aging. But other creams based on natural plant oils are just as effective.



MAD ON SHARKS This crazy sculpture of a blue shark on the roof of a house near Oxford, England, shows just how much some people like sharks.

Save the shark!

SHARKS HAVE A BAD reputation as bloodthirsty killers. But only a few kinds of shark are dangerous (pp. 48–49) and attacks on people are rare. Other animals like tigers, and even elephants, which also occasionally kill people, are more popular. People need to be concerned about sharks because they are increasingly threatened by overfishing (pp. 58–59). Some sharks, like lemon sharks in Florida, also suffer because of the destruction of mangrove swamps, which are important

nurseries for their pups. To begin to like sharks, people need to learn all about them. By visiting an aquarium, everyone can see the grace and beauty of sharks. Good swimmers can learn to snorkel and scuba dive, and may be lucky enough to see sharks in the sea. In some parts of California scuba divers are taken on trips to specific places where they can observe truly wild sharks.

Making sketches of various sharks in an aquarium

TANKS FOR THE VIEW

Seeing sharks come within inches of your nose is a great thrill, even if there is a glass wall in between (right). Not all kinds of shark can be kept in aquariums. Smaller sharks, such as smooth-hounds (pp. 14–15) are the easiest. However, as aquariums are getting larger tanks and becoming more skilled at handling sharks, more unusual

species are on view. The Okinawa Churaumi Aquarium in Japan keeps whale sharks, and young great white sharks are sometimes keep in the Monterey Bay Aquarium, in California.

Face to face with a shark (right) and feeding time at the aquarium (far right)







RECORDING SKATE AND RAY EGG CASES

Like sharks, certain kinds of ray and skate are also under threat. The UK-based conservation charity, the Shark Trust, has a simple way for people to help monitor ray and skate around the British coast. Recording empty egg cases that wash up on beaches may give clues as to the whereabouts of skate and ray nursery grounds. This may allow these important areas to be protected.

LEARNING ABOUT SHARKS

Join a conservation organization that works to help protect marine life in the oceans and seas. Look out for informative articles in wildlife magazines and for other books about sharks. There are also interesting underwater programs on television which, unlike the scary Jaws movies, tell the real story about sharks. Aim to volunteer to help marine biologists in their research programs, like the Earthwatch research in the Bahamas in the Caribbean. There is still so much more to be discovered about sharks.

> A sketch of a classic requiem shark, with its streamlined body and highly efficient system of movement that , complements its predatory lifestyle

1.....

4.10

1.2

1.0

1.2

A typical mackerel shark, which is stouter than a requiem shark

Sketching sharks can be fun as well as useful



Pastels

SHARKS ON FILE

Visiting aquariums, keeping a shark notebook, drawing pictures of sharks, or copying them from photographs, are good ways of seeing how many different kinds of shark there are. Compare the sharks' colors, variety of skin patterns, and the different body shapes. Eventually, a valuable shark information file can be built up. Note down the size, diet, natural habitat, and how the various sharks differ. On sketches, label their external features, like fins, gill slits, eyes, and mouth. With some effort, anyone can become more of an expert on sharks.

> Noting down your observations can help build up a valuable shark information file

Pencils

Did you know?

FASCINATING FACTS

Natives of some Pacific islands once worshipped sharks as gods, and would therefore never consider eating their meat.

Like many mammals, including humans, sharks have large hearts with four separate chambers.

Sharks often have fantastically powerful jaws; some are capable of exerting 130 lb (60 kg) of pressure per tooth when they bite.

> Great white shark's tooth

Boat builders in some parts of Africa rub the wood of a new craft with hammerhead oil in the belief that it will ensure fair winds and successful voyages.

A shark has an extremely stretchy, U-shaped stomach that can expand to accommodate an enormous meal, which will last the animal several days.

Sharks in captivity can grow faster than they would in the wild because they are fed well and do not need to hunt.

A large part of a shark's brain is linked to its sense of smell; sharks can detect one part of scent in 10 billion parts of water.

The teeth of a tiger shark are strong enough to crunch through a turtle's bones and shell.

About 38 million sharks are caught each year for the fin trade.

Tiger shark's jaw

A shark's specialized intestine (the spiral valve) provides a relatively large surface area in a limited space. It slows up digestion considerably, though, so a meal can take anything up to four days to digest.

Galapagos shark

The Galapagos shark lives mostly around tropical reefs but may swim long distances between islands.

A shark dart is a crude form of protection against sharks. The dart is fired into a shark and releases carbon dioxide, causing the shark to float to the surface and die.

More than twice as durable as conventional leather, shark skin has been used in the same way to make shoes, handbags, and belts.

> Hawksbill turtle

Model of *cladoselache*, an ancient shark

Since they first appeared millions of years ago, sharks have probably changed less in evolutionary terms than any other vertebrate.

In 17th-century France, shark brain was eaten to ease the pain of childbirth. It was also combined with white wine and taken for kidney stones.

> On average, a shark can survive on 0.5–3 per cent of its body weight per day. Faster, more active sharks need to eat more than slower, sluggish sharks.

Giving his work the title *The Physical Impossibility of Death in the Mind of Someone Living*, English artist Damien Hirst exhibited an Australian tiger shark preserved in green embalming fluid inside a steel and glass tank.

Unidentified bite marks were discovered on the rubber coating of listening devices on submarines belonging to the US Navy. The marks turned out to be made by the cookiecutter sharks.

The meat of sharks is still widely eaten (such as dogfish and even porbeagles) but that of the Greenland shark is inedible until left to rot. It is a delicacy in Iceland despite a strong flavor of ammonia.

> Upper tail (caudal) lobe

Aside from people, a shark's greatest enemy is another shark; most sharks will happily eat any of their relations, including their own species.

Shark skin has been used to buff marble to a high shine and to give a smooth finish to wood.

Game fishermen often release sharks after they catch them.

In some shark species, the female continues to produce eggs when she's pregnant, and the developing sharks eat them. With the sand tiger (gray nurse shark), the first pup to develop in each uterus consumes its developing siblings.

A shark is able to detect an electrical field of only 100-millionth of a volt.

There are only a few records of sharks getting cancer. This has led to studies in the hope of finding anticancer substances in shark cartilage and other tissues. However, taking ground-up shark cartilage is unlikely to have any benefit.

> One of the latest antishark devices is a battery-operated machine designed to fasten onto water craft (including surfboards) and send out electrical impulses. These cause enough distress to approaching sharks to repel them.

Brain-to-weight ratios suggest some kinds of shark are of similar intelligence to birds and mammals. Sharks can be trained in exchange for food rewards; lemon sharks were trained to push a target with their snouts and nurse sharks to bring rings.

Pectoral fin

Great white shark

In order to feed, cookiecutter sharks travel from the bottom of the sea to the surface—a round trip of over 4 miles (7 km).

Thresher shark

until the next season.

penetrate the gloom.

bodies for use when they are ready to

reproduce-even if that doesn't happen

After mating, some female sharks

can retain the male sperm in their

Some species of shark can detect

light one-tenth as bright as the

average person can see. Deep-water sharks have especially large eyes to help them

Bluish-gray color for camouflage

Shark liver oil contains squalene, which is used in cosmetics and alternative medicine.



Reef sharks feeding on surgeon fish

Some kinds of shark are fussy eaters; they sometimes take a sample bite out of their prey—or just sink their teeth in to get a taste—before they begin to feed properly. If they don't like the taste, they will spit out the bite and move on.

When there's a large quantity of food available, sharks will gather around it in an uncontrolled feeding frenzy, during which they will bite anything that comes near, including each other.

The hammerhead's mouth is located under its head.



Hammerhead shark

The hammerhead shark eats stingrays, swallowing them whole in spite of their poisonous spine. If the sting becomes embedded in the shark's jaw, its teeth may grow abnormally.

Sharks prefer to prey on injured or diseased weakened creatures than on strong ones that will fight back. Sharks are also scavengers. The great white sometimes feasts on whale carcasses.

Sharks can easily mistake reflections from metal or sparkly stones for the sheen of fish scales. Don't wear jewelry when you're swimming where sharks have been seen!

Artificial skin from shark cartilage has been used to treat burns.

Did you know? (continued)

QUESTIONS AND ANSWERS



Pack of reef sharks hunting at night

Do sharks exist together in partnerships or social relationships?

A There is still a great deal scientists haven't discovered about the mating habits and social lives of sharks, but some species, such as the whitetip reef shark, are known to hunt in groups. Great white sharks are sometimes found in pairs and small groups at feeding sites in which there appears to be a pecking order, with the larger sharks dominating the smaller sharks.

Are sharks territorial?

Most sharks do not stay in the same place, but wander freely through the ocean. Some species break the pattern and become attached to a particular area; gray reef sharks, for example, establish a base and patrol it regularly. Similarly, whitetip sharks frequently stay in the same area for extended periods of time, but they are not known to defend their chosen territory.

Are sharks ever found in freshwater?

Most sharks live in the ocean but the bull shark, otherwise known as the Zambezi River shark, may swim into estuaries and up rivers. It has a sophisticated regulatory system that allows it to adjust to dramatic changes in salt level. Although this shark is found only in warm latitudes, it is capable of swimming far up large rivers and can survive in lakes. As a result it comes into closer contact with humans than other sharks. The bull shark is a large predator that sometimes attacks humans.

On what conditions is a shark attack on a person most likely to occur?

A The majority of shark attacks occur where people like to paddle and swim. This is often during the summer months when the water may be warmer. Attacks are most likely to take place in less than 7 ft (2 m) of calm water, and within a comparatively short distance of the water's edge—about 35 ft (10 m). Particularly hazardous locations are protected inlets, channels where the water suddenly gets deeper, places where garbage is dumped, and the immediate area around docks, quays, and wharfs, especially where people fish.



Bull shark or Zambezi River shark

How can swimmers lessen their chances of attack?

Sharks tend to attack people who are swimming on their own, so swimmers should always stay in a group. They should also steer clear of waters where seals, sea lions, or large schools of fish are often seen, since sharks are attracted to these creatures; similarly, it's a good idea to give porpoises a wide berth, since they have a similar diet to sharks and tend to hunt in the same places. People who are bleeding, even from a small cut anywhere on their body, should remain on the beach, since sharks can sense even the tiniest amount of blood in the water. They are also very sensitive to bodily waste, so it's dangerous, as well as unhygienic, to use the sea as a toilet.

Seals can attract hungry sharks and so should be avoided by swimmers.

Use ach different species of shark known by the same name in every part of the world?

> A While Latin names are standard everywhere, common names sometimes vary widely. The bull shark (*Carcharhinus leucas*), for example, has an unusually varied collection of common names, perhaps because it is found in a number of different types of habitat. Included in its many names are: Zambezi River shark, Lake Nicaragua shark, Ganges River shark, shovel-nose shark, slipway gray shark, square-nose shark, and Van Rooyen's shark.

RECORD BREAKERS



Whale shark being filmed by a diver

OLD MAN OF THE SEA

Most sharks live for 20 to 30 years, but some reach 80. Experts suspect that the large, slow whale shark may even be capable of surviving to 150, making it one of the longest-living creatures on earth.

MINI MONSTER

One of the smallest species of shark is the dwarf lantern that grows to about 20 cm (8 in) long.

WHOPPING WHALE

The largest species of shark (and the largest fish that has ever lived) is the whale shark. Exaggerated measurements of up to 18 m (60 ft) long and weighing 40 tonnes have been reported. Like great whales, these giants feed on plankton, which is how they got their name.

ENORMOUS EGGS

Scientists once thought that whale sharks laid huge eggs 30 cm (12 in) long, but they give birth to live young.

GROWING PAINS

The fastest developers are large pelagic sharks, such as blue sharks; they can grow up to 30 cm (12 in) in a single year.

PLENTIFUL FOOD

Possibly the most common shark throughout the world is the spiny (piked) dogfish, which is also eaten more widely than any other type. Because of this, its numbers are declining significantly.

A HARD TO FIND

The fact that the megamouth shark was discovered as recently as 1976, and only about 37 sightings have been documented up to 2007, suggests that this is one of the rarest species.

CHAMPION SWIMMER The fastest-moving sharks are the blue and the mako. The blue shark can reach speeds up to 43 mph (69 km/h), but only in short bursts; their normal speed is about 7 mph(11 km/h).

INTREPID TRAVELER

The most widely traveled species is the blue shark, which commonly migrates up to 2,000 miles (3,000 km). Atlantic blues may do a round trip of up to 10,000 miles (17,000 km). A great white shark called Nicole was tracked using a satellite tag. She swam 6,800 miles (11,000 km) across the Indian Ocean.

DANGER!

Amanzimtoti beach in South Africa is one of the most dangerous beaches in the world for shark attacks.

ANCIENT SURVIVOR

The frilled shark resembles primitive extinct sharks in that it has six pairs of gill slits.

LONGEST TAIL

Thresher sharks have tails about as long as their bodies.

MURKY DEPTHS

The deepest level at which sharks have been sighted is around 13,000 ft (4,000 m). Only a few sharks live at such depths because there is so little for them to eat.



Nurse shark

HOMEBODY

The least enthusiastic traveler is the nurse shark, which remains in the same small section of reef for its entire life.

YAWNING HOLE

The jaws of *Carcharocles megalodon*, ancient ancestor of the great white shark, were 6 ft 6 in (1.8 m) across; in contrast, those of the largest recorded great white measure only 23 in (58 cm). Megalodon's teeth were also twice as big as the great white's.

Gill slit

BAD GUYS

Great white sharks are responsible for more attacks on people than any other species of shark, but tiger, bull, and hammerhead sharks have also been known to attack humans. Frilled shark

SHARK MANIA

Peter Benchley's novel *Jaws* is one of the world's best-selling fiction books, and the first film based on it is one of the top-grossing movies of all time.

PRIZE CATCH

Many records for the great white shark are exaggerated, such as the one caught near Malta in 1992, allegedly 24 ft (7.10 m) long and over 7,700 lbs (3,500 kg).

Find out more

AQUARIUMS IN MANY LARGE CITIES, such as New York, Chicago, San Diego, Waikiki, London, and Sydney, have impressive shark displays, and most can provide comprehensive background information in the form of books and leaflets, photographs, lectures, and Web sites. Conservation organizations, such as the Shark Research Institute, also provide information about sharks and encourage young people to get involved. There are also programs where people can adopt a shark and find out about its progress.

The best way to learn about sharks is to see them in the wild. Sharks live in all oceans of the world but only a few kinds are found in polar waters. You can see some sharks from boats including basking sharks and even great white sharks. Learning how to snorkel and scuba dive will also give many opportunities to see sharks, such as reef sharks that live in tropical waters. Check first that any boat tour or dive trip to see sharks meets with conservation guidelines.



BEHIND BARS

Those who want to study, photograph, or just observe sharks at close range usually do so from the safety of a strong metal cage. In ordinary circumstances, these cages have several attached floats, so the occupants are never more than about 10 ft (3 m) below the surface of the water.

, An angel shark's eyes are on top of its head.


Shark cages are designed for protection against larger sharks—smaller species can slip through the gaps.

VISIONS OF ANGELS

Angel sharks are a popular aquarium attraction; specimens are sometimes difficult to spot, however, since their mottled skin provides perfect camouflage against the sand and rocks on the bottom.

LOOKING SHARP

People from many cultures have made jewelry from sharks' teeth, sometimes in the hope that it would make the wearer as strong and frightening as the shark. This necklace of great white teeth comes from New Zealand. Natural history or anthropology museums often display similar objects.



SHARK ENCOUNTER

A clear observation tunnel at the Sydney Aquarium allows visitors to feel as if they are strolling along the ocean floor among the creatures that live there. Many aquariums exhibit some large sharks such as sand tigers and nurse sharks. Even whale sharks are on show in Japan and Atlanta, Georgia, and young great whites in Monterey, California.



Fossil megalodon tooth (left) and great white tooth (below) one-quarter of their real sizes.

USEFUL WEB SITES

- Official Web site of the Shark Research Institute, a leading nonprofit, international organization concerned with conservation: www.sharks.org
- The International Shark Attack File with information and statistics on shark attacks worldwide:
- www.flmnh.ufl.edu/fish
- Official Web site of the Shedd Aquarium: www.sheddnet.org
- The National Aquarium in Baltimore has information on many different species of shark:
 www.aqua.org
- Learn shark terms using the Shark School's glossary: www.sdnhm.org/kids/sharks
- Test your knowledge with National Geographic's Shark Surfari online quiz: www.nationalgeographic.com/sharks
- See shark pictures, learn shark facts, and download shark activites on a kid-friendly Web site: www.kidzone.ws/sharks
- Get answers to questions on a variety of topics, from shark intelligence to shark attacks: www.sharkfoundation.com/facts.htm

Places to visit

WAIKIKI AQUARIUM, WAIKIKI, HAWAII Focusing on the aquatic life of the Pacific Ocean around Hawaii, this attraction includes more than 2,500 organisms representing over 420 species of animal and plant. Shark enthusiasts can view the Shark Cam, which keeps constant watch on the Hunters on the Reef exhibit so the habits and behavior of the creatures (rays, snappers, jacks, and groupers as well as sharks) can be studied closely.

NATURAL HISTORY MUSEUM OF

LOS ANGELES, LOS ANGELES CALIFORNIA A world leader in the field of natural history, this museum contains more than 33 million specimens and related artifacts. Shark buffs will not want to miss the rare megamouth shark, the first of its species to be exhibited in a museum and only the 11th to be found since its discovery in 1976.

NATIONAL AQUARIUM BALTIMORE, MARYLAND

A darkened shark exhibit allows close inspection of large sharks such as sand tiger and nurse sharks The Wings in the Water exhibit lets visitors watch zebra sharks swim extremely close to the divers who feed them.

SHEDD AQUARIUM, CHICAGO, ILLINOIS One of the world's largest displays of aquatic life, Shedd Aquarium provides an up-close experience with sharks, including blacktip reef sharks, zebra sharks, and sandbar sharks. Visitors are inches away from more than 30 sharks in a curved, overhead 400,000-gallon (1.5 million-liter) tank.

AQUARIUM OF THE AMERICAS NEW ORLEANS, LOUISIANA Pet a baby shark in the Touch Pool and see one of the most diverse shark collections in the United States, including species rarely found in aquariums.

SEA WORLD, ORLANDO, FLORIDA Sharks, eels, and barracuda make this underwater world their home. Visitors can travel through the world's largest underwater acrylic tunnel to get a close look at these dangerous creatures of the sea.

NEW YORK AQUARIUM, BROOKLYN, NEW YORK The aquarium offers a look at more than 8,000 animals that include jellyfish in the new Alien Stingers exhibit, Walruses in the Sea Cliffs exhibit, and sea lions in an Aquatheater presentation.

SEA WORLD, SAN ANTONIO, TEXAS

Touch and feed bottle-nosed dolphins, see animal shows, and go on water rides at the world's largest marine life adventure park. There is another Sea World in San Diego, California.

Early coconut-shell rattle for attracting sharks, from Samoa in the South Pacific

Leopard shark

Glossary

ADAPTATION Evolutionary biological process that enables a species to adjust to its environment.

AMPULLAE OF LORENZINI Sensory pores on a shark's snout connected to delicate, jelly-filled internal canals; they are able to detect electric pulses from potential prey as it passes through the water. Scientists believe the ampullae of Lorenzini may also be involved in migration, acting as a kind of natural compass.

ANAL FIN One of the fins located on the underside of the body in some sharks.

Nurse shark

Barbel

BARBEL Fleshy, sensitive projection on the front of the mouth in certain species. Barbels probe mud or sand on the seabed to detect hidden food, and they may also help the shark to smell and taste.

CARTILAGE Firm, gristly tissue that forms the skeleton of sharks. While cartilage is flexible, it is not as hard as bone.

CARTILAGINOUS In describing an animal species, cartilaginous means having a skeleton made of cartilage rather than bone. Cartilaginous fish include sharks, skates, rays, and chimeras. (*see also* CARTILAGE)

CAUDAL FIN Tail fin. Within the various species, sharks have caudal fins of many different shapes and sizes.

CHUM Special shark bait consisting of blood mixed with salty, rotting fish.

CLASPERS Reproductive organs on the inner edge of a male shark's pelvic fins, through which sperm is released.

CLOACA Reproductive and excretory opening in the body of a fish.

COMMENSAL Relating to a connection between two organisms in which one benefits and the other is neither helped nor harmed. Pilot fish and sharks, for example, have a commensal relationship: pilot fish gain protection by swimming underneath sharks, which are not affected by this in any way.

COPEPOD One of more than 4,500 species of tiny aquatic animals that are a major component of plankton. Some of these attach themselves to sharks' fins and gills, feeding off skin secretions and blood.

CORNEA Tough but transparent membrane that covers the iris and pupil in the eyes of vertebrates, octopuses, and squids.

CRUSTACEA One of a group of hardshelled aquatic creatures such as crab and shrimp that provide food for some types of shark.

DENTINE Dense material made from minerals that forms the principal component of teeth.

DERMAL DENTICLES Literally, "skin teeth," which act like scales to form a protective coat of armor on a shark's body. Similar to conventional teeth, these are made up of dentine and enamel, but they are shaped differently according to where they appear: the ones on the snout are rounded, while those on the back are pointed. Dermal denticles are ridged, and they line up with the direction the shark is moving to minimize drag. (*see also* DENTINE)

DORSAL Relating to an animal's back (opposite of VENTRAL).

Dorsal fin

Dogfish embryo

DORSAL FIN One of the fins located on the midline of a fish's back to stop it from rolling from side to side.

ECHINODERM One of a group of marine invertebrates that provide food for some types of shark.

ECOLOGY The study of how organisms relate to each other and their environment. Experts who specialize in this field are called ecologists.

ECOSYSTEM Collection of interacting organisms within a particular habitat.

ENAMEL Outer coating of teeth. Enamel is the hardest substance in an animal's body.

EMBRYO Developing animal before it is born or hatched from an egg.

one another.

Dermal

denticles

FEEDING FRENZY The uncontrolled behavior of a group of sharks when there is blood or food in the water. During a feeding frenzy, sharks are not concerned for their own safety, and may even attack

FOSSIL Remains of ancient plant or animal that have been preserved in soil or rock.

GALL BLADDER Small pouch that stores bile, which is produced by the liver to aid in digestion.

GESTATION The period, between conception and birth, in which an embryo develops.

GILL RAKER Comblike organ on the gill arch of some sharks. Its function is to strain plankton out of water taken into the shark's mouth.

Black tip reef shark

Caudal (tail)

GILLS Breathing organs of fish through which oxygen is taken in and carbon dioxide is expelled. In sharks and closely related species, the gills appear as a series of between five and seven slits behind the head.



Nurse-shark gills

INVERTEBRATE Animal without a backbone or spinal column (opposite of VERTEBRATE).

LAMELLAE Microscopic, capillary-filled branches that make up the feathery filaments lying across a fish's gill arches. These structures absorb oxygen and expel carbon dioxide.

LATERAL LINE Row of pressure-sensitive organs that run along each side of a shark's body and around its head. These organs can alert the shark to the movement and the proximity of objects in the water by detecting tiny changes in pressure—a great advantage when the sea is dark or murky.

MIGRATION Regular movement of an animal population from one area to another and back again, often on a yearly basis.

NICTITATING MEMBRANE Third, inner eyelid that moves across the surface of a shark's eye to clean and protect it. This function is similar to that of human eyelids when we blink.

OLFACTORY Relating to a creature's sense of smell.

OOPHAGY A form of prenatal cannibalism in which some developing sharks feed on eggs produced by the mother.

OMNIVOROUS Feeding on all types of food, both plant and animal.

OPERCULUM Gill cover present in bony fish but not in sharks.

OTOLITHS Calcium carbonate granules in a shark's ear that allow it to establish its angle of tilt in the water.

OVIDUCT Egg tube of a female shark into which sperm is introduced by the male.

OVIPAROUS Producing eggs that hatch outside the mother's body.

OVOVIVIPAROUS Producing eggs that hatch inside the mother's body.

PARASITE Animal or plant that lives on another organism and draws nutrients from it.

PECTORAL FIN One of a pair of fins located on the underside of the front section of a fish's body. Pectoral fins provide lift, assist steering, and act as brakes when necessary.

Pectoral fin

Horn shark

PELVIC FIN One of a pair of fins located on the underside of the rear section of a fish's body. Smaller than pectoral fins, pelvic fins also assist steering and act as stabilizers.

PLANKTON Microscopic, sometimes moving, organisms that provide food for some shark species. Whale sharks, for example, live mostly on plankton.

PREDATOR A creature whose natural inclination is to prey on other animals.

SHAGREEN Dried shark skin used like sandpaper to polish wood and stone.



Tagging

SPIRACLE Additional, rounded gill opening on top of the head in some bottom-dwelling sharks.

SPIRAL VALVE Shark's efficient, corkscrew-shaped intestine.

TAGGING Method of tracking and studying sharks in the wild by attaching tags to their fins so their movements can be recorded.

TAPETUM Layer of cells lying behind the retina in the eyes of some fish and nocturnal animals. These cells reflect light, helping the creature to see in the dark.

VENTRAL Relating to the underside of the body (opposite of DORSAL).

VERTEBRATE Animal that has a backbone or spinal column (opposite of INVERTEBRATE).

VERTICAL MIGRATION Movement of marine creatures from deep to shallow water or vice versa. Planktonic organisms migrate in this way daily, and they are often followed by fish, whales, and other, similar, predators.

VIVIPAROUS Producing young that remain in the mother's body until they are fully formed and ready to be born.



A predatory bull shark hunting in the shallows.

Index

ABC

Aborigines, 47 ampullae of Lorenzini, 19, 29 43 anal fin, 6–7, 11, 13, 28, 33, 39, 40-42 angel shark (monk fish), 6, 17-18, 36-39, 68 bamboo shark, 6, 33 barbel, 7-8, 19, 33, 38-39 barbeled hound shark, 6 barnacle, 26 basking shark, 6-7, 24, 26, 32, 34-35 Beebe, Prof. W., 55 bib fish, 7 blind shark, 6 blood, 10-11, 26, 28 blue shark, 18, 20, 22, 52-53, 56-57, 62, 67 body temperature, 28 brain, 10-11, 65, 67 bramble shark, 6-7 bull huss, 63 bull shark, 22, 48, 66, 67 buoyancy, 7, 10, 14 camouflage, 8, 38-39, 65, 68 carpet shark (collared), 6 cartilage, 6-8, 10-12, 32 cat shark, 6, 12, 20-21; false, 6; finback, 6 Challenger, HMS, 54-55 chimera (ratfish), 7–8, 13 Chondrichthyes, 6-7 Cladoselache, 12, 64 Clark, Dr. Eugenie, 51 claspers, 10, 13, 20, 28 cloaca, 10, 20, 22, 27; vent, 10 coloring, 21, 29, 38, 63, 65 cookiecutter shark, 7, 44-45

copepods, 26–27 cow shark, 6, 12 crocodile shark, 6

DEF

denticles, 7, 13-14, 20, 60 digestion, 10-11, 28, 64 "distant touch," 18 dogfish shark, 6, 18, 20-21, 26, 64: lesser spotted, 12: piked, 67; "rock salmon," 61; spiny, 7, 23, 40, 61 dwarf shark 67 ear, 18 eggs, 10-11, 20-22, 26-27, 32, 65, 67 elasmobranchs, 8 electric signals, 18-19, 29, 43, 50-51.65 embryo, 21–22 epaulette shark, 14, 18-19, 24, 33 evolution, 64, 67 eyes, 18, 65; pupil, 18 feeding frenzy, 18, 65 fertilization, 10-11, 20 fins, 14–15, 58–61, 63; caudal, 7, 10, 12–13, 28, 36, 40-41, 64; dorsal, 6-8, 11-14, 23, 26, 28, 34, 36, 40-42, 57; pectoral, 6-9, 11-17, 20, 24, 29, 36-38, 40-42, 65; pelvic, 7, 9–13, 17, 28, 36, 40-42 fossil sharks, 12-13, 69 freshwater, 66 frilled shark, 6, 55, 67

GHI

Galapagos shark, 64 gall bladder, 65 Ganges River shark, 66 gestation, 23 gill arch, 11, 34 gill filaments, 11 gill rakers, 21, 34–35 gill slits, 6–9, 11, 13, 24, 28–29, 32, 34, 36–37, 41–42, 55, 63. gills, 10, 27–28, 32, 34, 36, 50, 55

goblin shark, 6, 44 great white shark, 12-13, 15-16, 28-31, 48, 51-53, 58-62, 64, 65, 66, 67, 69; white pointer, 29 Greenland shark, 27 growth rate, 64, 67 Gruber, Dr. Samuel, 54 guitarfish, 8-9 gullet, 10-11, 19 gut, 6, 11, 27 gut, 6, 11, 27 hammerhead shark, 6, 16, 18–19, 22–23, 42–43, 51, 54, 60, 64, 65, 67; bonnethead, 16, 42; scalloped, 42-43; smooth, 42; winged, 42 hawksbill turtle, 64 heart 10-11 64 Hirst, Damien, 64 horn shark, 6, 11, 17-18, 20, 40-41; bullhead, 12, 40-41 Hybodus, 13 intelligence, 65 intestinal valve, 6, 10–11 intestine, 10-11, 64 iris. 18

JKLM

jaws, 7, 11, 13, 20, 24–25, 30, 36, 38, 58, 60–61, 64 Jaws, 67 jewelry, 40–41, 46, 60, 68 kidnevs, 10 Lake Nicaragua shark, 66 lantern shark, 6, 44 lateral line system, 18 lemon shark, 11, 22-23, 51, 54-55 62 leopard shark, 15, 30 liver, 7, 10-11, 14, 34, 47, 58, 60-61, 65 mackerel shark, 6, 63 mako shark, 12, 16-17, 28, 54, 62, 67 mating, 20, 28, 65, 66

McCosker, Dr. John, 29, 54 medicinal uses, 64, 65 megalodon, 12–13, 67, 69 megamouth shark, 6, 44–45, 67 mermaid's purse, 20 migration, 19, 56, 64, 66, 67 monk fish *see* angel shark moses sole, 51 muscles, 10–11, 25, 28

NOP

names, 66 Napoleon, 60 nasal sac, 11 navigation, 18-19, 27 nictitating eyelid, 6, 18 nostril, 11, 18-19, 34-35, 41.43 nurse shark, 6, 11, 16–17, 19, 33, 54, 65, 67, 69; gray, 65 operculum (gill cover), 7-8.28 ovaries, 10-11 oviparous sharks, 20 ovoviviparous sharks, 20, 22 pancreas, 11 parasites, 26-27 pilot fish, 26-27 plankton, 8, 24, 32, 35 porbeagle shark, 28, 64 Port Jackson shark, 24, 40-41; bulldog, 41; pigfish, 41: ovster catcher, 41 predators, 6, 8, 12–13, 21, 23, 28, 30, 38–39, 42, 46, 58,65 pregnancy, 22 Ptychodus, 12 pups, 20-22, 62, 65 rays, 7–9, 17–18, 22, 36, 50; blonde, 8; blue-spotted stingray, 42; electric, 9; manta (devilfish), 8–9, 32; painted, 8; spotted, 8-9; starry, 8; stingray, 9; thornback, 8

RS

rectum, 10 reef shark, 8, 18, 65, 66; gray, 49; white tip, 20, 48, 53, 63 remora, 13, 26-27 reproduction, 8, 10-11, 20-23, 32, 58, 60, 65 requiem shark, 6, 63 respiration, 10-11, 36 river shark, 66 rough shark, 6 sand tiger (ragged-tooth) shark, 6-7, 19, 22, 25, 63; gray nurse, 6, 25 sawfish, 8-9 saw shark, 6, 8, 23 senses, 18-19, 29, 41, 56, 64,65 sensory pits, 44 sensory pores, 18–19, 29 shagreen, 60, 64 shark attack, 48-49, 66, 67; protection from, 50-53 shark fin soup, 59, 61 shark worship, 46-47 shovel-nose shark, 66 skates, 7-8, 63 skin, 7, 10, 14, 20, 26, 32, 38-10, 46-47, 58, 60-61, 64, 65 slipway gray shark, 66 smell, sense of, 64 smooth-hound, 6, 62: starry, 14-15, 18 social organization, 66 sperm, 10, 20 spines, 8-9, 12-13, 23, 40-42. spinner shark, 6–7, 10–11 spiracle, 9, 36-37, 39 spleen, 11 spurdog, 26 square nose shark, 66 Stethacanthus, 13 stomach, 10-12, 30, 64 swell shark, 17, 21, 24, 38 - 39swim bladder, 7, 14 swimming, 67

Т tagging, 29, 44, 54–57 tail, 14–17, 22, 28, 32, 34, 36, 40, 42, 64; heterocercal, 10 tapetum, 18 tapeworm, 27 taste buds, 19 Taylor, Ron & Valerie, 53 teeth, 6-7, 12, 24-25, 29, 32, 41, 45-48, 52, 60, 64, 68 69 territorial behavior, 66 testes, 10 threat posture, 49 thresher shark, 6, 16, 23, 28, 59, 65 tiger shark, 24, 48-50, 55, 59, 64, 67 tongue, 11 tope shark, 42, 56

UVWZ

umbilical cord, 22-23 uterus, 20, 22 Van Rooven's shark, 66 venomous spines, 9 vertebral column, 10, 12.16 vision, 65 viviparous sharks, 22 weapons, 46-47, 60 weasel shark, 6 whale shark, 6, 24, 27, 32-34, 63, 67 wobbegong shark, 6, 38– 39; Japanese, 38; ornate, 39; tasseled, 38–39 Zambesi River shark, 66 zebra shark, 6

Acknowledgments

Dorling Kindersley would like to thank: Alan Hills, John Williams, & Mike Row of the British Museum, Harry Taylor & Tim Parmenter of the Natural History Museum, Michael Dent, & Michael Pitts (Hong Kong) for additional special photography: the staff of Sea Life Centres (UK) especially Robin James & Ed Speight (Weymouth) & Rod Haynes (Blackpool), David Bird (Poole Aquarium), & Ocean Park Aquarium (Hong Kong), for providing specimens for photography & species information; the staff of the British Museum, Museum of Mankind, the Natural History Museum, especially Oliver Crimmen of the Fish Dept, the Marine Biological Association (UK), the Marine Conservation Society (UK), Sarah Powler of the Nature Conservation Bureau (UK), the Sydney Aquarium (Darling Harbour, Australia), John West of the Aust. Shark Attack File (Taronga Zoo, Australia), George Burgess of the International Shark Attack File (Florida Museum of Natural History, USA), Dr Peter Klimley (University of California, USA), & Rolf Williams for their research help; Djutja Djutja Munuygurr, Djapu artist, 1983/1984, tor bark painting; John Reynolds & the *Ganesha* (Cornwall) for the tagging sequence; Oliver Denton & Carly Nicolls as photographic models; Peter Bailey, Katie Davis (Australia), Muffy Dodson (Hong Kong), Chris Howson, Earl Neish, Manisha Patel, & Helena Spiteri for their design & editorial assistance; Jane Parker for the index; Julie Ferris for proofreading; & Margaret Parrish for Americanization.

Maps: Sallie Alane Reason. Illustrations: John Woodcock . Clip art: David Ekholm-JAlbum, Claire Ellerton, Sunita Gahir, Susan St. Louis, Lisa Stock, & Bulent Yusuf.

Wall chart: Neville Graham, Sue Nicholson, & Susan St. Louis.

Picture credits: a=above t=top b=bottom/below c=center l=left r= right

Ardea: Mark Heiches 52b; D Parer & E Parer-Cook 19tc; Peter Sleyn 8b, 30bc; Ron & Val Taylor 7br, 38bl, 40cl, 41tr, 49ct, 52t, 52bc, 53tr, 53cr; Valerie Taylor 19bl, 31, 51c, 51bl, 60tr; Wardene Weisser 8c.

Aviation Picture Library / Austin J Brown: 35br. BBC Natural History Unit: Michael Pitts 64ca; Jeff Rotman 65tr, 66cla, 66bc, 67cla, 69c. The British Museum/Museum of Mankind: 46tl, 68bl, 69br. Bridgeman: The Prado (Madrid), *The Tooth Extractor* by Theodor Rombouts (1597– 1637), 32bl; Private Collection, *The Little Mermaid* by E S Hardy, 21tl. Corbis: Will Burgess/Reuters 50cla; Paul A Souders 68–69. Capricorn Press Pty: 56tl, 56tr. J Allan Cash: 27br, 50tr, 51tlb. Bruce Coleman Ltd: 59c. Neville Coleman Underwater Geographic Photo Agency: 20cr, 44bl, 61cr. Ben Cropp (Australia): 50b.

C M Dixon: 47cr. Dorling Kindersley: Colin Keates 25tr, 32br; Kim Taylor 21tl; Jerry Young, 9cr, 42cr. Richard Ellis (USA): 17r. Eric Le Feuvre (USA): 20br.

Eric & David Hoskings: 56cl. Frank Lane Picture Agency: 30br. Perry Gilbert (USA): 51tr, 51trb. Peter Goadby (Australia): 28t. Greenpeace: 58tr, 59br. T Britt Griswold: 44b. Tom Haight (USA): 45t. Sonia Halliday & Laura Lushington: 50tl. Robert Harding Picture Library: 18tr. Edward S Hodgson (USA): 60lb, 61lb. The Hulton Picture Company: 34tl, 42cl. Hunterian Museum, The University of Glasgow: 13c. The Image Bank / Guido Alberto Rossi: 30t. Intervideo Television Clip Entertainment Group Ltd: 6t. F Jack Jackson: 49cr, 49br. Grant Johnson: 54clb. C Scott Johnson (USA): 50cb. Stephane Korb (France): 58cr, 58b. William MacQuitty International

Collection: 45bc. Mary Evans Picture Library: 10t, 36t, 38t, 40t, 48tl, 52tl, 55br, 60tl. National Museum of Natural History, Smithsonian Institution (Washington, DC): Photo Chip Clark 13r. NHPA: Joe B Blossom 23cr; John Shaw 23tl; ANT/Kelvin Aitken 48cr. National Marine Fisheries Service: H Wes Pratt 54ct, 59tl; Greg Skomal 54bl; Charles Stillwell 23tc, 23tr. Ocean Images: Rosemary Chastney 28b, 29b, 29c, 54cl, Walt Clayton 15br, 49cl; Al Giddings 15cr, 45br, 48cl, 49bl, 53bl; Charles Nicklin 29br; Doc White 20cl, 20bcl. Oceanwide Images: Gary Bell 54cla. Oxford Scientific Films: Fred Bavendam 25cl, 39b: Tony Crabtree 34b, 35t; Jack Dermid 25cr; Max Gibbs 27cbr; Rudie Kuiter 431; Godfrey Merlen 43br; Peter Porks 35c; Kirn Westerskov, 49tr: Norbert Wu 45cr. Planet Earth Pictures: Richard Cook 59bl; Walter Deas 24bc, 39c, 48bl; Daniel W Gotsholl 30cl; Jack Johnson 51br; A Kerstitch 21cr, 21bc, 21b; Ken Lucas 20tr, 24cr, 39tr, 42bl; Krov Menhuin 27bl; D Murrel 32t; Doug Perrine, 23br, 25t, 26bcr, 54br, 55tr, 55cr; Christian Petron 42br; Brian Pitkin 24tl; Flip Schulke 30tl; Marty Snyderman 20bl, 27t, 42t 43t, 54cr; James P Watt 32t, 32b, 33t, 33b; Marc Webber 30bl; Norbert Wu 26c, 48br. Courtesy of Sea Life Centres (UK): 62bl. Shark Angling Club of Great Britain: 58d. The Shark Trust: 63tr. Courtesy of Sydney Aquarium (Darling Harbour, Australia): 62br. Werner Forman Archive / Museum of Mankind: 47cl. Courtesy of Wilkinson Sword: 60cl. Rolf Williams: 16tl, 18cr (in block of six), 59tr, 61tr.

Wall chart credits: Ardea: Valerie Taylor cra (hammerhead); DK Images: Natural History Museum, London cb (gill rakers), cb (jaw), cb (teeth); Getty Images: Jeffrey L. Rotman / Photonica cla (danger sign); Photographer's Choice / Georgette Douwma cb (turtle); Photoshot / NHPA: A.N.T. Photo Library cb (whale shark) Marty Snyderman Productions: clb.

Jacket credits: Front: DK Images: British Museum tr; Imagestate: First Light c; OSF: Max Gibbs tl. Back: DK Images: British Museum bc, ca, cb, clb, Natural History Museum, London crb.

All other images © Dorling Kindersley. For further information see: www.dkimages.com



SHARK MIRANDA MACQUITTY

Be an eyewitness to the fascinating world of some of the most awesome animals

on the planet – their behavior and their secret underwater lives.

Find out how a shark detects its prey

See

inside the mouth of a great white

Discover

which shark is the fastest swimmer



Explore the fold-out wall chart and clip-art CD



\$15.99 USA \$18.99 Canada



Discover more at www.dk.com